

Corporation of the Town of Ingersoll Council Consent Agenda Regular Meeting of Council Town Centre, Council Chambers Monday January 13, 2020, 6:00 p.m.

For the purpose of convenience and for expediting meetings, matters of business that are for information or not expected to require Council direction are included in the Consent Agenda, and all such matters of business contained in the Consent Agenda are voted on collectively. A particular matter of business may be singled out from the Consent Agenda for debate or for a separate vote upon the request of any Councillor. In the case of a separate vote, the excluded matter of business is severed from the Consent Agenda, and only the remaining matters of business contained in the Consent Agenda are voted on collectively.

Minutes of Council Committee Meetings

- 1) UTRCA, Board of Directors' Meeting Minutes October 22, 2019
- 2) Ingersoll Police Services Board Meeting Minutes October 29, 2019

Correspondence – Note and File

- 1) Ontario Energy Board Notice to Customers of Enbridge Gas
- 2) Council for the Town of St. Marys <u>Comments Regarding the Draft 2020 UTRCA</u>
 <u>Budget</u>
- 3) Ontario Provincial Police News Bulletin, December 2019
- 4) Township of Nairn and Hyman <u>Support for Council of the Corporation of the Town</u> of Ingersoll's Resolution re UTRCA Programming

Accounts

Monthly Cheque Disbursements – November 2019

Monthly Staff Reports

1) Building Report B-001-20

2) Clerk's Report <u>C-001-20</u>

| 3) Community Services Report | <u>CS-001-20</u> |
|------------------------------|------------------|
| 4) Fire Services Report | <u>F-001-20</u> |
| 5) Operations Report | <u>OP-001-20</u> |
| 6) Treasury Report | <u>T-001-20</u> |

Upcoming Council Meetings

Special Meeting of Council - Budget 2020

Thursday January 23, 2020, 6:00 p.m. Town Centre, Council Chambers

Special Meeting of Council - Budget 2020

Thursday February 6, 2020, 6:00 p.m. Town Centre, Council Chambers

Regular Meeting of Council

Monday February 10, 2020, 6:00 p.m. Town Centre, Council Chambers

Council Committee Meetings

Please check the events calendar at www.ingersoll.ca in the event of changes to Committee meeting dates and times.

Harvest Festival

4th Wednesday of the Month Cheese and Agricultural Museum 6:30 p.m.

Ingersoll BIA

2nd Tuesday of the Month Town Centre, JC Herbert Room 6:30 p.m.

Safe Cycling Committee

2nd Thursday of the Month Town Centre, JC Herbert Room 6.30pm

Municipal Heritage Committee

3rd Monday of the Month Town Centre, JC Herbert Room 2:30 p.m.

Recreational Trails Committee

3rd Wednesday of the Month Town Centre, JC Herbert Room 6:30 p.m.

Transportation Committee

4th Wednesday of Every Other Month Town Centre, Engineering Board Room 10:00 a.m.

Museum Committee

3rd Thursday of the Month Cheese Museum 6:30 p.m.

Police Services Board

4th Monday of the Month Town Centre, JC Herbert Room 6:00 p.m.

MINUTES BOARD OF DIRECTORS' MEETING TUESDAY, OCTOBER 22, 2019

Members Present: M.Blosh P.Mitchell

A.Dale – Acting Chair
A.Hopkins
J.Reffle
T.Jackson
J.Salter

N.Manning M.Schadenberg H.McDermid A.Westman

Regrets: B.Petrie S.Levin

D.Edmiston

Solicitor: G.Inglis

Staff: T.Annett C.Saracino

D.Charles C.Tasker

C.Harrington M.Viglianti – Recorder

T.Hollingsworth I.Wilcox

1. Approval of Agenda

Acting Chair Alan Dale congratulated N.Manning on the extension of her appointment, representing Middlesex Centre for the balance of the term. Congratulations were extended to Board member B.Petrie on his marriage.

N.Manning moved - seconded by M.Blosh:-

"RESOLVED that the UTRCA Board of Directors approve the agenda as posted.

CARRIED.

2. Declaration of Conflicts of Interest

The Chair inquired whether the members had any conflicts of interest to declare relating to the agenda. There were none.

3. Minutes of the Previous Meeting

September 24, 2019

Typos were found and have been sent to staff for correction. Under item one, Approval of the Agenda, the Board asked the minutes clarify it was S.Levin who would be absent from the October meeting.

P.Mitchell moved – seconded by J.Reffle:-

"RESOLVED that the UTRCA Board of Directors approve the Board of Directors' minutes dated September 24, 2019 as amended."

CARRIED.

4. <u>Business Arising from the Minutes</u>

There was no business arising from the Minutes.

- 5. <u>Business for Approval</u>
- (a) <u>2020 Draft Municipal Levy</u> (Report attached)

I.Wilcox presented the report, adding that the full draft budget will be presented at the November meeting. The Board discussed the level of funding for new Targets work to be included in the 2020 Draft Budget. Some members felt that deferring the final phase-in of Targets funding completely would put politics ahead of science, send the message that it is not important work, and risk losing momentum. Some members felt that due to the current political climate, the ongoing uncertainty around the changes to the Conservation Authorities Act, and the requests to defer Targets funding at past Annual General Meetings, the final phase-in year of Targets funding should be deferred. Also, that a year deferral of the final year of Targets implementation would impact the work already being done, and would be in the best interest of the UTRCA. It was felt by some that including a percentage of the original Targets funding increase in the Draft Budget still gives the Board the ability to debate and discuss before final approval in February, while eliminating any increase removes it completely from discussion.

There was discussion on balancing political pressures and fiscal responsibilities with environmental responsibility, the responsibility to future generations, and climate crisis pressures.

M.Blosh moved – seconded by A.Hopkins:-

"RESOLVED that the Board of Directors move forward, putting 50% of the proposed Targets funding into the 2020 draft budget."

DEFEATED.

A.Westman moved – seconded by M.Blosh:-

"RESOLVED that the Board of Directors move forward, putting 25% of the proposed Targets funding into the 2020 draft budget."

CARRIED.

As directed by the Board, the levy notice will be sent out within the week with an accompanying message stating clearly this is a draft budget and the Board and staff are looking for Municipal feedback. In addition, the message will also convey the struggle the board went through in making this decision.

(b) <u>Finance & Audit Committee Report</u> (Report attached)

A.Dale presented the Finance and Audit Committee report. Questions and concerns around the controls in place to regulate and monitor the proposed borrowing were raised. Staff outlined the controls in place, highlighting that all large unusual financial transactions are brought to the attention of the Finance & Audit Committee, and shown in the quarterly financial reports that are presented to the Board. Staff clarified that the purpose of the line of credit would be for situations when the UTRCA is waiting on large sums of money from a funder but the work must continue in the interim. It was noted that there is currently a borrowing resolution in the section A.11 of the Administrative By-Laws. The Board discussed alternatives to the line of credit, but felt that this was the most financially responsible option.

After discussion on reporting borrowing activities to the Board, it was suggested that a statement be added to the yearly statutory declaration to confirm the borrowing is at x amount.

N.Manning moved – seconded by P.Mitchell:-

"RESOLVED that any two of the Chair, Vice Chair and General Manager are authorized on behalf of the Authority to:

- 1. Establish credit services and/or borrow sums of money,
- 2. Sign, execute and endorse all such documents as may be required to evidence such indebtedness,
- 3. To apply for and obtain letters of credit and to execute agreements in connection therewith, to pledge and/or mortgage any moneys on deposit and/or any bonds, or receivables or other property of the Authority to secure payment of any indebtedness, liability or obligation whether now due or to become due upon the credit of the Authority, to provide any promissory notes or other certifications of indebtedness as may be required by the lender."

CARRIED.

6. <u>Closed Session – In Camera</u>

A.Westman moved – seconded by N.Manning:-

"RESOLVED that the Board of Directors adjourn to Closed Session – In Camera."

CARRIED.

Progress Reported

(a) <u>House Rental Program</u> (Report attached)

H.McDermid moved - seconded by T.Jackson:-

"RESOLVED that the Board of Directors approve the recommendations as presented in the Closed Session report." CARRIED.

- 7. Business for Information
- (a) <u>Rental House Rates</u> (Report attached)

N.Manning moved – seconded by H.McDermid:-

"RESOLVED that the Board of Directors receive the report as presented."

CARRIED.

(b) Administration and Enforcement – Section 28 (Report attached)

Staff clarified the report shows the time from when the complete applications are received to when the permit is issued. The completion of the application is typically the most time consuming part of the process.

A.Hopkins moved – seconded by J.Reffle:-

"RESOLVED that the Board of Directors receive

the report as presented."

CARRIED.

(c) <u>Wildwood Dam Operations Update</u> (Report attached)

I.Wilcox informed the Board he has forwarded the content of the report in front of the Board to MPP Pettapiece, encouraging him to contact the UTRCA if he has questions.

P.Mitchell moved – seconded by J.Salter:-

"RESOLVED that the Board of Directors receive the report as presented."

CARRIED.

8. October For Your Information (FYI attached)

The October FYI was presented for the Member's information. I.Wilcox highlighted and expanded on the article relating to the conclusion of the 2019 Species at Risk program field season, noting that under Bill 108 and the changes to the Conservation Authorities Act, this program is at risk of getting cut. A suggestion was made that staff look into transferring this program to another organization to ensure the work would continue should the program be cut.

9. Other Business

I.Wilcox advised the Board the meeting scheduled for this week between the UTRCA and the Minister and staff of the Ministry of the Environment, Conservation and Parks has been canceled. The meeting will be re-scheduled sometime within the next month. There were no other Bill 108 related updates to report.

The main focus of the November Board of Directors meeting will be the draft budget and a tour for Board members set to follow the meeting. Information regarding the tour will be circulated as soon as possible.

A.Hopkins reported that she represented the Board of Directors at the Furtney Memorial Forest Dedication service at Fanshawe Conservation Area. M.Schadenberg reported that he represented the Board of Directors at the Woodstock Memorial Forest dedication service held at Pittock Conservation Area.

M.Schadenberg reported that he attended an open house at Hodges Pond and will inform the Board about future open houses and events at Hodges Pond.

10. Adjournment

There being no further business, the meeting was adjourned at 11:18 am on a motion by N.Manning.

Ian Wilcox

General Manager

Att.



INGERSOLL POLICE SERVICES BOARD

110 Mutual Street, Ingersoll, Ontario N5C 1Z7 Administration 485-6554 Fax 485-6949

MINUTES OF GENERAL BOARD MEETING

OF

October 29 2019

Minutes of the General Board Meeting of Ingersoll Police Services Board held on Tuesday October 29, 2019 at 5:00 pm in the J.C. Herbert room, 130 Oxford Street (Town Hall).

Present:

Rick Eus, Member Mhairi Kersel, Chair, REGRETS Darell Parker, Vice chair Ted Comiskey, Mayor Sam Horton, Member Sherri Wiebe, Secretary

Also Present:

Inspector Tony Hymers, OPP Oxford

1. CALL TO ORDER

The Chair called meeting to order at 5:02pm.

2. ADOPTION OF AGENDA

October 29, 2019 Police Services Board Meeting.

Moved by: T. Comiskey

Seconded by: R. Eus

That the October 29, 2019 Ingersoll Police Services Board meeting agenda be approved as printed and circulated with additions (change of meeting dates, HSRO ((High school resourse officer)) letter). CARRIED.

3. Delegations declared – There were none.

4. **DECLARATIONS OF CONFLICT OF INTEREST –** There were none.

5. ADOPTION OF MINUTES

a) September 16, 2019 Police Services Board meeting minutes.

The Board reviewed the minutes of September 16, 2019 meeting.

Moved by: T. Comiskey

Seconded by: S. Horton

That the September 16, 2019 Police Services Board Meeting Minutes be approved as printed and circulated. CARRIED

6. BUSINESS ARISING FROM THE MINUTES

a) Inspector action list is included in his reports.

7. DETACHMENT REPORTS

That the following Detachment reports as presented by the Detachment Commander, be received for information:

- a) Public complaints, daily activity reporting patrol hours, staffing updates, detachment initiatives
- b) Motor vehicle collisions, violent crime, property crime, drug crime, clearance rates
- c) Provincial offenses
- d) Calls for Service Billing summary
- e) High School resource officer report
- f) Crimestoppers
- g) See reports attached.

Inspector T. Hymers provided a comprehensive review of the Police Services report for August and September 2019. Inspector received a complaint on driving wrong way on Duke Street and laid 9 tickets. Received a cheque in the amount of \$2276.34 from spring auction proceeds. Inspector notified the board of the action list items: 1. Received bill for the community contact cards and was total of \$88.14. 2. Crimestoppers social platforms is facebook, twitter and media outlets. 3. Garnet Elliott ravine, the mayor mapped out the area and put into management records and Oct 18 Kevin and Lisa patrolled area and noticed it neat and no one seen. Will continue with foot patrols in area. 4. 2 charges were laid on the Oxford Ave location with parked cars on non parking side of road. Secretary will email Patti at O.p.p. to see if she can help with upcoming community presentation.

Moved by: T. Comiskey

Seconded by: R. Eus

That the Town of Ingersoll Police Services Board Report for August and September be received.

CARRIED.

8. POLICE BUSINESS

- A) The board members reviewed the Town of Ingersoll Committee Financial Analysis Report for September 2019
- B) The board members reviewed the expenses for secretary and board members in the amount of \$959.55 (D. Parker \$261.82, S. Horton \$320.62, T. Comiskey \$320.62 for zone 4 meeting in September and for secretary's internet for October \$56.49)

Moved by: T. Comiskey

Seconded by: R. Eus

The Town of Ingersoll Police Services Board accepts and approves to pay the expenses for the secretary and board members in the amount up to \$959.55 for zone 4 expenses and internet for secretary.

CARRIED.

9. OTHER BUSINESS

- A) next OAPSB meeting in 2020 is Feb 25 in Halton, May 13 in Hamilton, September 30 in Norfolk. September 27th the minutes of last meeting (September 24) was emailed to all board members.
- B) Board members agreed to not purchase a table for the Crimestoppers Gala but approved a donation of \$500.00 to support event.
- C) Discussion regarding the final letter that was drafted by Chair regarding the position of the High School resource officer to town hall. Darell suggested an adhoc committed of a couple of the board members and Inspector to discuss with town hall this position. Interested members Darell, Mhairi and Sam.
- D) Inspector asked secretary to give him an action listing with each meeting as to things the board wishes for him to follow up on. October action listing: 1. Ask Patti if she has done a fraud presentation to the seniors group in Ingersoll. 2. Can we mimick a press release regarding fraud for our web site. 3. Please add Darell and Mhairi to the press releases. 4. Analyst report regarding repeat c.f.s (calls for service) on false alarms. 5. Talk to Lisa about contacting Kiwanis Club about Ingersoll homelessness. 6. Check if we can send H.s.r.o. report to board of education and find out if designated officers in high schools in our area (Tillsonburg, Woodstock, St Thomas, London)

| | F) The Chair has asked if we can adjust to as she is busy. We decided to meet the | he next coming meetings to not be Tuesdays 4 th Monday of each month going forward. |
|-------|---|--|
| | Moved by: S. Horton | |
| | Seconded by: T. Comiskey | |
| | The Town of Ingersoll Police Services \$500.00 to the Crimestoppers Gala. | Board accepts and approves to donate |
| | CARRIED. | |
| | CLOSED SESSION-There were no close | ed session items. |
| | NEXT MEETING | |
| | | Board will take place on Monday November 25 room or at the call of the Chair. T. Comiskey |
| | ADJOURNMENT | |
| | Moved by: R.Eus | |
| | That the meeting of the Ingersoll Polic 2019 be adjourned at 6:50 p.m. | e Service Board held Tuesday October 29, |
| | CARRIED. | |
| MINU | JTES APPROVED November 25/19 | |
| | | |
| Vice- | -Chair | Secretary |
| | | = - |

10.

11.

12.



Oxford County





Police Services Board Report



Police Services Board Report for Ingersoll 2019/Aug

| Public Complaints | | | | | |
|-------------------|---|--|--|--|--|
| Policy | 0 | | | | |
| Service | 0 | | | | |
| Conduct | 0 | | | | |

Date information collected from Professional Standards Bureau Commander Reports: 2019-09-10 **Data Source**

Ontario Provincial Police, Professional Standards Bureau Commander Reports

- Includes all public policy, service and conduct complaints submitted to the Office of the Independent Police Review Director (OIPRD)

Secondary Employment

| Daily Activity Reporting Patrol Hours | | |
|---------------------------------------|----------|--|
| Total Hours | 2019/Aug | |
| Number of Cruiser Patrol Hours | 291.00 | |
| Number of Motorcycle Patrol Hours | 0.00 | |
| Number of Marine Patrol Hours | 0.00 | |
| Number of ATV Patrol Hours | 0.00 | |
| Number of Snowmobile Patrol Hours | 0.00 | |
| Number of Bicycle Patrol Hours | 0.00 | |
| Number of Foot Patrol Hours | 83.25 | |
| Number of School Patrol Hours | 0.00 | |

Data source (Daily Activity Reporting System) date: 2019/09/26

| Staffing Updates | |
|------------------|-----------------------------|
| Transfers: | Two members transferred out |
| | |

| Detachment Initiatives | |
|------------------------|--|
| Detachment Initiatives | |

Detachment: 6S - OXFORD **Location code(s):** 6S00 - OXFORD

Area code(s): 6205 - Ingersoll (old association)

Police Services Board Report for Ingersoll 2019/Aug

| Number of Targeted Media Releases: | Aug 1 - Family Pets Being Left in Vehicles / Aug 1 - Tackle Box Taken from Bed of Pickup Truck / Aug 1 - Stop Leaving Keys in Vehicles - SUV Stolen from Driveway / Aug 2 - Don't Get Caught Staying in Your Lane, Warns OPP ("Move Over" Campaign) / Aug 7 - Vehicles Go Wrong Way to Avoid Construction Area / Aug 7 - Licence Plates Stolen from Vehicle / Aug 7 - Stolen Vehicle Use in Gas Drive Off / Aug 7 - Bicycle Stolen from Unlocked Shed / Aug 8 - Graffiti Spray Painted on Parked Tractor Trailer / Aug 13 - OPP Investigate After Store Front Window Damaged / Aug 13 - Male on Stolen Motorcycle Pumps Gas and Flees / Aug 13 - Two People Charged with Sexual Assault / Aug 14 - Decorative Trees Stolen from Residence / Aug 14 - Camping Toolkit Stolen from Unlocked Shed / Aug 14 - Blow Up Slide - 7 Feet Wide and 20 Feet Long - Stolen from Business / Aug 19 - Community Street Crime Unit Take Accused into Custody / Aug 20 - Vehicle Stop Results in Charges / Aug 21 - Can You Identify This Individual? OPP Investigating Theft / Aug 22 - Suspicious Individual Facing Charges - Police Seize Suspected Fentanyl and Methamphetamine / Aug 24 - Unlocked House Entered and Keys to Vehicle Stolen / Aug 24 - Licence Plates Stolen from Vehicle / Aug 24 - Youths Facing Charges After Police Investigate Incident / Aug 24 - Suspects Break into Compound and Steal Catalytic Converter from Vehicle / Aug 27 - Garage Forcibly Entered - Power Tools and Hand Tools Stolen / Aug 27 - Tools and Batteries Stolen from Unlocked Shed / Aug 27 - Vehicle Collides with Hydro Police Flees Scene / Aug 27 - Elderly Resident Loses Over \$12,000 to Emergency Scam / Aug 27 - Vehicle Stop Results in Charges / Aug 29 - Shed Focibly Entered - Bicycle and Grass Trimmer Stolen |
|---|---|
| Crime and Traffic Campaigns/Initiatives: | Civic Day Long Weekend Move Over Campaign (Aug 2 - 5) / Operation Safe Trucking (CMV Big Four) Campaign (Aug 18 - 24) / Labour Day Long Weekend Distracted Driving Campaign (Aug 30 - Sept 2) |
| Other: | Auxiliary Hours: Total 39.00 - Admin: 2.00, Comm. Policing: 12.00, Patrol: 25.00 // Community Services: Aug 27 - Crossing Guard Training |

Detachment: 6S - OXFORD **Location code(s):** 6S00 - OXFORD

Area code(s): 6205 - Ingersoll (old association)

Police Services Board Report for '6205 - Ingersoll' Motor Vehicle Collisions

Records Management System

August 2019

| | | | | | , .u.g.u.e. | | | | | | |
|----------------------------------|------|------|----------|------|-------------|----------|---------------------------|--|--|--|--|
| Notor Vehicle Collisions by Type | | | | | | | | | | | |
| | | | | | | | 6 | | | | |
| Incidents | | Aug | ust | Ye | ar to Date | e August | 1 2 3 4 | | | | |
| | 2018 | 2019 | % Change | 2018 | 2019 | % Change | Incidents | | | | |
| Fatal | 0 | 0 | N/C | 0 | 0 | N/C | 2 | | | | |
| Personal Injury | 2 | 1 | -50.0% | 12 | 8 | -33.3% | | | | | |
| Property Damage | 3 | 6 | 100.0% | 65 | 64 | -1.5% | 0 Fatal Personal Property | | | | |
| Total | 5 | 7 | 40.0% | 77 | 72 | -6.5% | | | | | |
| | | - | - | | | | ■ 2018 ■ 2019 | | | | |
| | | | | | | | 2010 = 2019 | | | | |
| | | | | | | | | | | | |
| | | | | | | | | | | | |

Data contained within this report is dynamic in nature and numbers will change over time as the Ontario Provincial Police continue to investigate and solve crime.

Data Utilized

Niche RMS All Offence Level Business Intelligence Cube

 Detachment:
 6S - OXFORD

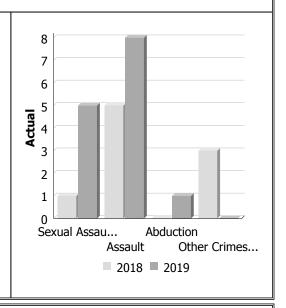
 Area:
 6205 - Ingersoll

 Data source date:
 2019/09/10

Police Services Board Report for Ingersoll Records Management System August - 2019

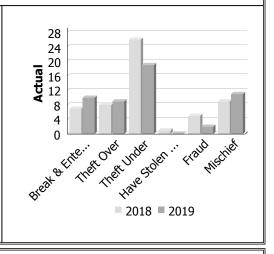
Violent Crime

| Violent Crime | | | | | | | | | | |
|----------------------------------|--------------------------------|------|---------|--------------------------|----|-------------|--|--|--|--|
| Actual | | Augu | ıst | Year to Date - August | | | | | | |
| | 2018 2019 % 2018 201 Change | | | | | % Change | | | | |
| Murder | 0 | 0 | | 0 | 0 | | | | | |
| Other Offences Causing Death | 0 | 0 | | 0 | 0 | | | | | |
| Attempted Murder | 0 | 0 | | 0 | 0 | | | | | |
| Sexual Assault | 1 | 5 | 400.0% | 15 | 17 | 13.3% | | | | |
| Assault | 5 | 8 | 60.0% | 42 | 49 | 16.7% | | | | |
| Abduction | 0 | 1 | | 1 | 3 | 200.0% | | | | |
| Robbery | 0 | 0 | | 0 | 0 | | | | | |
| Other Crimes Against a Person | 3 | 0 | -100.0% | 20 | 21 | 5.0% | | | | |
| Total | 9 | 14 | 55.6% | 78 | 90 | 15.4% | | | | |



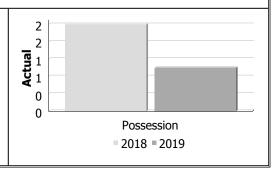
Property Crime

| Actual | | Augu | ıst | Year to Date - August | | | |
|-------------------|------|------------|-------------|--------------------------|------|-------------|--|
| | 2018 | 2019 | % Change | 2018 | 2019 | % Change | |
| Arson | 0 | 0 | | 3 | 2 | -33.3% | |
| Break & Enter | 7 | 10 | 42.9% | 30 | 44 | 46.7% | |
| Theft Over | 8 | 9 | 12.5% | 41 | 28 | -31.7% | |
| Theft Under | 26 | 19 | -26.9% | 119 | 143 | 20.2% | |
| Have Stolen Goods | 1 | 0 | -100.0% | 3 | 6 | 100.0% | |
| Fraud | 5 | 5 2 -60.00 | | 35 | 36 | 2.9% | |
| Mischief | 9 | 11 | 22.2% | 57 | 68 | 19.3% | |
| Total | 56 | 51 | -8.9% | 288 | 327 | 13.5% | |



Drug Crime

| Actual | | Augu | ıst | Year to Date - Augus | | | |
|----------------------------|------|------|-------------|----------------------|------|-------------|--|
| | 2018 | 2019 | % Change | 2018 | 2019 | % Change | |
| Possession | 2 | 1 | -50.0% | 5 | 6 | 20.0% | |
| Trafficking | 0 | 0 | | 3 | 2 | -33.3% | |
| Importation and Production | 0 | 0 | | 1 | 0 | -100.0% | |
| Total | 2 | 1 | -50.0% | 9 | 8 | -11.1% | |



Detachment: 6S - OXFORD Location code(s): 6S00 - OXFORD Area code(s): 6205 - Ingersoll

Data source date:

2019/09/07

Police Services Board Report for Ingersoll Records Management System August - 2019

| Clearance Rate | | | | | | | | | | | |
|-------------------------------------|--------|--------|------------|-------|-----------------------|------------|------------|---------|-------------|---------------|--------|
| Clearance Rate | August | | | Year | Year to Date - August | | | | | | |
| | 2018 | 2019 | Difference | 2018 | 2019 | Difference | 80% | | | | |
| Violent Crime | 66.7% | 78.6% | 11.9% | 85.9% | 67.8% | -18.1% | 60% 40% | | | | _ |
| Property Crime | 17.9% | 21.6% | 3.7% | 20.8% | 16.8% | -4.0% | 20% | | | | |
| Drug Crime | 100.0% | 100.0% | 0.0% | 55.6% | 75.0% | 19.4% | 0% | Violent | . , | Drug | Total |
| Total (Violent, Property & Drug) | 27.9% | 35.8% | 7.9% | 36.6% | 29.2% | -7.3% | | Crim | Cri 2018 | Crime 2019 | (Viole |

Data contained within this report is dynamic in nature and numbers will change over time as the Ontario Provincial Police continue to investigate and solve crime.

Data Utilized

- Major Crimes
- Niche RMS All Offence Level Business Intelligence Cube

Detachment: 6S - OXFORD **Location code(s):** 6S00 - OXFORD **Area code(s):** 6205 - Ingersoll

Data source date:

2019/09/07

Ingersoll Police Services Board Report August 2019

| Provincial Offence Notices | | |
|---|-------------------|---------------------|
| Charge | Monthly PON | PON Year to Date |
| Speeding | 5 | 39 |
| Roads with more than one speeding violation | | |
| Whiting Street (2), Ingersoll Street (2) | | |
| Notes: | | |
| Percentage of people charged from outside area: | 80% | |
| Non Speeding Violations | | |
| Moving Violations (Fail to Stop, Disobey Sign, Fail to Yield, Improper Turn, etc) | 17 | 128 |
| Non-moving Violations (Licence plate, Insurance, Valtag, etc) | 8 | 122 |
| Distracted Driving (Drive Handheld Device, Careless Driving, etc) | 1 | 18 |
| Other Provincial Offence Statutes (Trespass, Liquor, Cannabis, etc) | 5 | 23 |
| CMV (Half load, etc) | 0 | 2 |
| Seatbelt | 1 | 8 |
| Notes: Moving Violations: Drive Wrong Way - One Way Traffic (Du | ke Street - 9 tid | ckets laid) |
| Bylaw | | |
| Parking | 0 | 86 |
| Other (Noise, other) | 0 | 0 |
| Totals | 37 | 426 |

OPP.

Calls For Service (CFS) Billing Summary Report

Ingersoll August - 2019

| Billing Categories | | | 2019 | | | 2018 | | | |
|---|--------|-----------------|------------------|--------------------------------|---|-------|-----------------|------------------|--------------------------------|
| (Billing categories below do not match traditional crime groupings) | August | Year to Date | Time Standard | Year To Date Weighted Hours | A | ugust | Year to Date | Time Standard | Year To Date Weighted Hours |
| Violent Criminal Code | 14 | 98 | 15.9 | 1,558.2 | | 11 | 101 | 15.9 | 1,605.9 |
| Property Crime Violations | 53 | 351 | 6.8 | 2,386.8 | | 66 | 349 | 6.8 | 2,373.2 |
| Other Criminal Code Violations (Excluding traffic) | 12 | 65 | 7.9 | 513.5 | | 4 | 61 | 7.9 | 481.9 |
| Drug Possession | 2 | 19 | 6.4 | 121.6 | | 5 | 28 | 6.4 | 179.2 |
| Drugs | 0 | 2 | 37.0 | 74.0 | | 0 | 4 | 37.0 | 148.0 |
| Statutes & Acts | 21 | 197 | 3.3 | 650.1 | | 22 | 183 | 3.3 | 603.9 |
| Operational | 98 | 1,147 | 3.6 | 4,129.2 | | 165 | 1,275 | 3.6 | 4,590.0 |
| Operational2 | 15 | 409 | 1.3 | 531.7 | | 61 | 369 | 1.3 | 479.7 |
| Traffic | 13 | 108 | 3.4 | 367.2 | | 6 | 109 | 3.4 | 370.6 |
| Total | 228 | 2,396 | | 10,332.3 | | 340 | 2,479 | | 10,832.4 |

Note to Detachment Commanders:

- The content of each report is to be shared by the Detachment Commander <u>only</u> with the municipality for which it was generated. The municipality may treat this as a public document and distribute it as they wish.
- All data is sourced from the Niche RMS application. Included are 'reported' occurrences (actuals and unfounded occurrences) for 'billable' occurrences ONLY. Data is refreshed on a weekly basis.
- The Traffic category includes motor vehicle collision (MVC) occurrences entered into Niche (UCR code 8521). MVCs are NOT sourced from the eCRS application for this report.
- Only the primary violation is counted within an occurrence.
- Time standards displayed are for the 2017 billing period.

Note to Municipalities:

- Data contained within this report is dynamic in nature and numbers will change over time as the Ontario Provincial Police continues to investigate and solve crime.
- This report is NOT to be used for crime trend analysis as not all occurrences are included.
- Data groupings within this report do not match traditional crime groupings seen in other public reports such as the OPP Police Services Board reports or Statistics Canada reporting.



High School Resource Officer Report Ingersoll District Collegiate Institute

2018 - 2019 School Year

August 2019

Submitted by Provincial Constable Kevin Bylsma

Criminal Code Calls for Service

| Incident Type | This Month | YTD Total |
|------------------------|-------------------|-----------|
| Assault | | 3 |
| Mischief | | 4 |
| Threats / Intimidation | | 2 |
| Theft | | 11 |
| Drugs | | 1 |
| Trouble with Youth | | 20 |
| Other | 7 | 44 |
| Total | 7 | 85 |
| Police Action Taken | This Month | YTD Total |
| Warnings | | |
| Charges | | |
| Diversions | | |
| Assist Other Officer | 3 | 20 |

Provincial Offence Calls for Service

| Incident Type | This Month | YTD Total |
|--------------------------|------------|-----------|
| Highway Traffic Act | 8 | 28 |
| Trespass to Property Act | 1 | 5 |
| Liquor Licence Act | | 2 |
| Mental Health Act | | 11 |
| Smoke-Free Ontario Act | | 16 |
| Ontario Cannabis Act | 1 | 9 |
| Total | 10 | 71 |
| Police Action Taken | This Month | YTD Total |
| Warnings | | 53 |
| Charges | 9 | 13 |
| Diversions | | 3 |
| Assist Other Officer | | 6 |

Other Calls for Service

| Incident Type | This Month | YTD Total |
|------------------------|-------------------|-----------|
| See "Events" tab below | 0 | 8 |

Calls for Service by Location

| Location | This Month | YTD Total |
|---------------------|-------------------|-----------|
| IDCI | 0 | 88 |
| Fusion Youth Centre | 0 | 2 |
| Ingersoll Community | 17 | 74 |

Meetings

• No meetings this month.

Presentations

• Drug presentation to clients of Ingersoll Support Services.

Events

• No events this month.

Officer Comments

● Annual vacation from August 23rd – 30th.



Coordinator: O.P.P. Constable Patti Cote W.P.S. S/Pc Shaylyn Jackson

E-mail: oxfordcs@execulink.com

Web site: http://www.oxfordcrimestoppers.com

To: Board of Directors, Crime Stoppers of Oxford Inc.

Cc: Inspector Tony Hymers, Oxford OPP Inspector Paul Hess, Woodstock PS Staff Sgt Jen Ormsby, Oxford OPP Det/Sgt. Nathan Hergott, Woodstock PS

Monthly Statistics for August 2019

- 45 Total Calls received this month.
- 15 Woodstock PS tips
- 26 OPP tips
- 0 Assigned/out to other Crime Stoppers programs or Agency
- 4 Not Assigned

STATS FOR OPP: TIPS RECEIVED PER ZONE

9 for Tillsonburg

8 for Ingersoll

2 for Zorra

1 for Norwich

2 for South West Oxford

1 for East Zorra-Tavistock

3 for Blandford-Blenheim

Meetings/Events Attended This Month

- Summer Streetfest Downtown Woodstock
- Woodstock Minor Ball borrowed the popcorn machine again
- Tillsonburg Fair
- Haldimand Norfolk Golf Tournament



Crime of the Week Reports

| | Location | Crime | This month | YTD |
|-----|-----------|--|------------|-----|
| ОРР | Oxford | Break, Enters, Thefts and Mischiefs etc. | 1 | 16 |
| WPS | Woodstock | Break, Enters, Mischiefs | 2 | 18 |

Awareness

Media Relations:

• Crime of the Week submissions sent to the local media outlets including print and television as well as social media which include our website

Fundraising:

• Gala

Promotions:

•

Upcoming Events

Suicide Prevention Day – Museum Square Sept 10th, 2019 Next meeting is September 10th, 2019 Promo Show in Toronto – September 12, 2019 Embro Fair – September 14-15, 2019 SW Zone Meeting – October 3, 2019



Co-coordinator: OPP Cst. Patti Cote, WPS S/Pc Shaylyn Jackson

Chairperson: Mr. Glen Blair

Statistics

| | This Month | YTD | SI (1991) |
|-----------------------------|---------------|--------|-------------|
| Tips Received | 45 | 252 | 10,294 |
| Arrests | 1 | 13 | 2009 |
| WPS Arrests | 0 | 5 | n/a |
| OPP Arrests | 1 | 8 | n/a |
| Other Arrests (Immigration) | 0 | 0 | 0 |
| Web Tips | 22 | 143 | 1118 (2006) |
| In-House | 7 | 47 | 1477 (2004) |
| Call Centre | 22 | 76 | 2077 (2004) |
| E-Transfer | 0 | 0 | 1349 (2004) |
| | Cases Cleared | | |
| Total Cleared | 1 | 9 | 1,409 |
| Total Charges Laid | 4 | 20 | 2,716 |
| WPS Charges | 0 | 10 | n/a |
| OPP Charges | 4 | 12 | n/a |
| Rewards Approved | 0 | 2 | 1476 |
| | | | |
| Property Recovered | 0 | 0 | \$2,264,304 |
| Narcotics recovered | 0 | 25,755 | \$7,399,799 |
| | | Total | \$9,835,203 |
| | | | |
| | | | |

Respectfully Submitted by
Patti Cote, Shaylyn Jackson
Police Co-coordinator
Crime Stoppers of Oxford
Oxford County O.P.P./Woodstock Police Service



Oxford County





Police Services Board Report



Police Services Board Report for Ingersoll 2019/Sep

| Public Complaints | | |
|-------------------|---|--|
| Policy | 0 | |
| Service | 0 | |
| Conduct | 0 | |

Date information collected from Professional Standards Bureau Commander Reports: 2019-10-10 **Data Source**

Ontario Provincial Police, Professional Standards Bureau Commander Reports

- Includes all public policy, service and conduct complaints submitted to the Office of the Independent Police Review Director (OIPRD)

Secondary Employment

| Daily Activity Reporting Patrol Hours | | | |
|---------------------------------------|----------|--|--|
| Total Hours | 2019/Sep | | |
| Number of Cruiser Patrol Hours | 220.50 | | |
| Number of Motorcycle Patrol Hours | 0.00 | | |
| Number of Marine Patrol Hours | 0.00 | | |
| Number of ATV Patrol Hours | 0.00 | | |
| Number of Snowmobile Patrol Hours | 0.00 | | |
| Number of Bicycle Patrol Hours | 0.00 | | |
| Number of Foot Patrol Hours | 36.50 | | |
| Number of School Patrol Hours | 64.75 | | |

Data source (Daily Activity Reporting System) date: 2019/10/05

| Staffing Updates | |
|------------------|---|
| Transfers: | One member transferred out |
| Recognition: | Two members received 20 Year Medals / One member received 25 Year Quarter Century Pin |

| Detachment Initiatives | | |
|------------------------|--|--|

Detachment: 6S - OXFORD **Location code(s):** 6S00 - OXFORD

Area code(s): 6205 - Ingersoll (old association)

Police Services Board Report for Ingersoll 2019/Sep

| Number of Targeted Media Releases: | Sept 5 - Distracted Driving Continues Contributing to Deaths and Injuries (Results of 2019 OPP Labour Day Weekend Campaign) / Sept 5 - Oxford County Senior Loses Over \$20,000 to Bank Manager Scam / Sept 5 - Police Investigate Break and Enter / Sept 6 - Radio and Documents Stolen from Bus / Sept 6 - Plant Stolen from Patio of Residence / Sept 6 - Tire Slashed and Paint Damaged on Vehicles / Sept 6 - Have You Seen Anyone with this Stolen Globe? / Sept 6 - Can You Identify Two People Involved in Attempt Theft of Vehicle? / Sept 6 - Vehicle Reported Stolen / Sept 10 - Theft from Vehicle and Shed Reported to Police / Sept 10 - Break and Enter into Home While Owners Sleeping / Sept 10 - Vehicle Vandalized - OPP Investigating / Sept 11 - \$5,000 Bicycle Stolen from Residence / Sept 11 - Suspicious Vehicle Results in Driver Facing Charges / Sept 16 - 2019 OPP West Region Awards Ceremony / Sept 16 - OPP Investigating Break and Enter to Trailer / Sept 16 - Marihuana Plat Stolen from Garden of Residence / Sept 16 - Bicycle Stolen from Garage During Break and Enter / Sept 17 - Stop Leaving Key in Vehicles - Van Stolen from Driveway / Sept 17 - Police Investigate Break and Enter / Sept 17 - Baseball Equipment Stolen from Vehicle / Sept 17 - Credit Card Scam / Sept 20 - Oxford OPP Crime Unit Execute Search Warrant |
|--|--|
| Crime and Traffic Campaigns/Initiatives: | Labour Day Long Weekend Distracted Driving Campaign (Aug 30 - Sept 2) |
| Other: | Auxiliary Hours: Total 20.50 - Admin: 6.00, Comm. Policing: 14.50 // Community Services: Sept 10 - Suicide Prevention Day |

Detachment: 6S - OXFORD **Location code(s):** 6S00 - OXFORD

Area code(s): 6205 - Ingersoll (old association)

Police Services Board Report for '6205 - Ingersoll' Motor Vehicle Collisions

Records Management System

September 2019

| Motor Vehicle Collision | ns by Typ | е | | | | | | |
|-------------------------|-----------|--------|----------|------|-----------|-----------|-------------------------|-----|
| | | | | | | | 10 | _ |
| Incidents | | Septer | nber | Year | to Date 9 | September | 8 k 8 | L . |
| | 2018 | 2019 | % Change | 2018 | 2019 | % Change | 9 6 | _ |
| Fatal | 0 | 0 | N/C | 0 | 0 | N/C | Incidents 8 9 9 8 | _ |
| Personal Injury | 1 | 0 | -100.0% | 13 | 8 | -38.5% | | |
| Property Damage | 8 | 9 | 12.5% | 73 | 74 | 1.4% | Fatal Personal Property | , |
| Total | 9 | 9 | 0.0% | 86 | 82 | -4.7% | Injury Damage | |
| | | | | | <u> </u> | | ■ 2018 ■ 2019 | |
| | | | | | | | = 2010 = 2013 | |
| | | | | | | | | |
| | | | | | | | | |

Data contained within this report is dynamic in nature and numbers will change over time as the Ontario Provincial Police continue to investigate and solve crime.

Data Utilized

Niche RMS All Offence Level Business Intelligence Cube

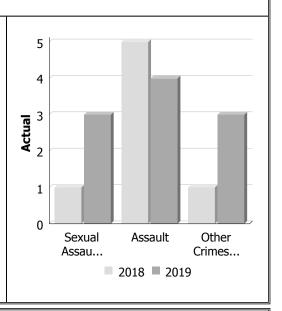
Detachment:6S - OXFORDArea:6205 - IngersollData source date:2019/10/10

Police Services Board Report for Ingersoll Records Management System

September - 2019

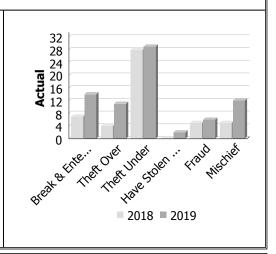
Violent Crime

| Violent Crime | | | | | | | | |
|----------------------------------|-----------|------|-------------|-----------------------------|------|-------------|--|--|
| Actual | September | | | Year to Date - September | | | | |
| | 2018 | 2019 | % Change | 2018 | 2019 | % Change | | |
| Murder | 0 | 0 | | 0 | 0 | | | |
| Other Offences Causing Death | 0 | 0 | | 0 | 0 | | | |
| Attempted Murder | 0 | 0 | - | 0 | 0 | | | |
| Sexual Assault | 1 | 3 | 200.0% | 16 | 20 | 25.0% | | |
| Assault | 5 | 4 | -20.0% | 47 | 55 | 17.0% | | |
| Abduction | 0 | 0 | | 1 | 3 | 200.0% | | |
| Robbery | 0 | 0 | | 0 | 0 | | | |
| Other Crimes Against a Person | 1 | 3 | 200.0% | 21 | 25 | 19.0% | | |
| Total | 7 | 10 | 42.9% | 85 | 103 | 21.2% | | |



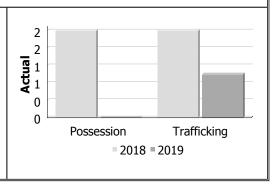
Property Crime

| Actual | September | | | Year to Date - September | | | |
|-------------------|-----------|------|-------------|-----------------------------|------|-------------|--|
| | 2018 | 2019 | % Change | 2018 | 2019 | % Change | |
| Arson | 0 | 0 | | 3 | 2 | -33.3% | |
| Break & Enter | 7 | 14 | 100.0% | 37 | 59 | 59.5% | |
| Theft Over | 4 | 11 | 175.0% | 45 | 39 | -13.3% | |
| Theft Under | 28 | 29 | 3.6% | 147 | 176 | 19.7% | |
| Have Stolen Goods | 0 | 2 | - | 3 | 9 | 200.0% | |
| Fraud | 5 | 6 | 20.0% | 40 | 42 | 5.0% | |
| Mischief | 5 | 12 | 140.0% | 62 | 83 | 33.9% | |
| Total | 49 | 74 | 51.0% | 337 | 410 | 21.7% | |



Drug Crime

| Actual | September | | | l | Date - nber | |
|----------------------------|-----------|------|-------------|------|----------------|-------------|
| | 2018 | 2019 | % Change | 2018 | 2019 | % Change |
| Possession | 2 | 0 | -100.0% | 7 | 6 | -14.3% |
| Trafficking | 2 | 1 | -50.0% | 5 | 3 | -40.0% |
| Importation and Production | 0 | 0 | | 1 | 0 | -100.0% |
| Total | 4 | 1 | -75.0% | 13 | 9 | -30.8% |



Detachment: 6S - OXFORD **Location code(s):** 6S00 - OXFORD **Area code(s):** 6205 - Ingersoll

Data source date: 2019/10/05

Police Services Board Report for Ingersoll Records Management System September - 2019

| Clearance Rate | | | | | | | | | | | |
|-------------------------------------|------------------------------------|-------|------------|-------|-------|------------|-------------------|---------|----------------------------|---------------|--------|
| Clearance Rate | September Year to Date - September | | | 80% | | | | | | | |
| | 2018 | 2019 | Difference | 2018 | 2019 | Difference | 70% 60% | | | | |
| Violent Crime | 42.9% | 60.0% | 17.1% | 82.4% | 66.0% | -16.3% | 50% 40% 30% | | | | |
| Property Crime | 8.2% | 4.0% | -4.1% | 19.0% | 15.8% | -3.1% | 20% 10% | | | | |
| Drug Crime | 75.0% | 0.0% | -75.0% | 61.5% | 66.7% | 5.1% | 0% | Violent | Property | Drug | Tota |
| Total (Violent, Property & Drug) | 18.0% | 12.6% | -5.4% | 34.0% | 27.3% | -6.7% | | Crim | Cri ■ 2018 | Crime 2019 | (Viole |

Data contained within this report is dynamic in nature and numbers will change over time as the Ontario Provincial Police continue to investigate and solve crime.

Data Utilized

- Major Crimes
- Niche RMS All Offence Level Business Intelligence Cube

Detachment: 6S - OXFORD **Location code(s):** 6S00 - OXFORD **Area code(s):** 6205 - Ingersoll

Data source date:

2019/10/05

Ingersoll Police Services Board Report September 2019

| Provincial Offence Notices | | |
|--|----------------|---------------------|
| Charge | Monthly PON | PON Year to Date |
| Speeding | 5 | 44 |
| Roads with more than one speeding violation | | |
| Ingersoll Street (5) | | |
| Notes: | | |
| Percentage of people charged from outside area: | 60% | |
| Non Speeding Violations | | |
| Moving Violations (Fail to Stop, Disobey Sign, Fail to Yield, Improper Turn, etc) | 6 | 134 |
| Non-moving Violations (Licence plate, Insurance, Valtag, etc) | 7 | 129 |
| Distracted Driving (Drive Handheld Device, Careless Driving, etc) | 0 | 18 |
| Other Provincial Offence Statutes (Trespass, Liquor, Cannabis, etc) | 2 | 25 |
| CMV (Half load, etc) | 0 | 2 |
| Seatbelt | 3 | 11 |
| Notes: | | |
| Bylaw | | |
| Parking | 2 | 88 |
| Other (Noise, other) | 0 | 0 |
| Totals | 25 | 451 |



Calls For Service (CFS) Billing Summary Report

Ingersoll September - 2019

| Billing Categories | | | 2019 | | 2018 | | | |
|---|-----------|-----------------|------------------|--------------------------------|-----------|-----------------|------------------|--------------------------------|
| (Billing categories below do not match traditional crime groupings) | September | Year to Date | Time Standard | Year To Date Weighted Hours | September | Year to Date | Time Standard | Year To Date Weighted Hours |
| Violent Criminal Code | 11 | 113 | 15.9 | 1,796.7 | 7 | 108 | 15.9 | 1,717.2 |
| Property Crime Violations | 74 | 432 | 6.8 | 2,937.6 | 59 | 408 | 6.8 | 2,774.4 |
| Other Criminal Code Violations (Excluding traffic) | 6 | 76 | 7.9 | 600.4 | 11 | 72 | 7.9 | 568.8 |
| Drug Possession | 1 | 22 | 6.4 | 140.8 | 4 | 32 | 6.4 | 204.8 |
| Drugs | 1 | 3 | 37.0 | 111.0 | 2 | 6 | 37.0 | 222.0 |
| Statutes & Acts | 18 | 222 | 3.3 | 732.6 | 27 | 210 | 3.3 | 693.0 |
| Operational | 192 | 1,463 | 3.6 | 5,266.8 | 172 | 1,447 | 3.6 | 5,209.2 |
| Operational2 | 65 | 541 | 1.3 | 703.3 | 45 | 414 | 1.3 | 538.2 |
| Traffic | 15 | 127 | 3.4 | 431.8 | 16 | 125 | 3.4 | 425.0 |
| Total | 383 | 2,999 | | 12,721.0 | 343 | 2,822 | | 12,352.6 |

Note to Detachment Commanders:

- The content of each report is to be shared by the Detachment Commander <u>only</u> with the municipality for which it was generated. The municipality may treat this as a public document and distribute it as they wish.
- All data is sourced from the Niche RMS application. Included are 'reported' occurrences (actuals and unfounded occurrences) for 'billable' occurrences ONLY. Data is refreshed on a weekly basis.
- The Traffic category includes motor vehicle collision (MVC) occurrences entered into Niche (UCR code 8521). MVCs are NOT sourced from the eCRS application for this report.
- Only the primary violation is counted within an occurrence.
- Time standards displayed are for the 2017 billing period.

Note to Municipalities:

- Data contained within this report is dynamic in nature and numbers will change over time as the Ontario Provincial Police continues to investigate and solve crime.
- This report is NOT to be used for crime trend analysis as not all occurrences are included.
- Data groupings within this report do not match traditional crime groupings seen in other public reports such as the OPP Police Services Board reports or Statistics Canada reporting.



High School Resource Officer Report Ingersoll District Collegiate Institute

2019 - 2020 School Year

September 2019

Submitted by Provincial Constable Kevin Bylsma

Criminal Code Calls for Service

| Incident Type | This Month | YTD Total |
|------------------------|-------------------|-----------|
| Assault | 1 | 1 |
| Mischief | | |
| Threats / Intimidation | | |
| Theft | 2 | 2 |
| Drugs | | |
| Trouble with Youth | 1 | 1 |
| Other | 9 | 9 |
| Total | 13 | 13 |
| Police Action Taken | This Month | YTD Total |
| Warnings | 1 | 1 |
| Charges | 2 | 2 |
| Diversions | | |
| Assist Other Officer | | |

Provincial Offence Calls for Service

| Incident Type | This Month | YTD Total |
|-----------------------------|-------------------|-----------|
| Highway Traffic Act/By-Laws | 4 | 4 |
| Trespass to Property Act | 1 | 1 |
| Liquor Licence Act | | |
| Mental Health Act | | |
| Smoke-Free Ontario Act | 3 | 3 |
| Ontario Cannabis Act | | |
| Total | 8 | 8 |
| Police Action Taken | This Month | YTD Total |
| Warnings | 3 | 3 |
| Charges | 3 | 3 |
| Diversions | | |
| Assist Other Officer | | |

Other Calls for Service

| Incident Type | This Month | YTD Total |
|------------------------|-------------------|-----------|
| See "Events" tab below | 2 | 2 |

Calls for Service by Location

| Location | This Month | YTD Total |
|---------------------|------------|-----------|
| IDCI | 15 | |
| Fusion Youth Centre | 0 | |
| Ingersoll Community | 8 | |

Meetings

• Daily conversations with IDCI Principal and Vice-Principal.

Presentations

• Met with all the Grade 9 classes and discussed the Code of Conduct and expectations of them during the school year.

Events

- IDCI Staff and Grade 9 Parents barbecue.
- IDCI Dance.

Officer Comments

•



Coordinator: O.P.P. Constable Patti Cote W.P.S. S/Pc Shaylyn Jackson

E-mail: oxfordcs@execulink.com

Web site: http://www.oxfordcrimestoppers.com

To: Board of Directors, Crime Stoppers of Oxford Inc.

Cc: Inspector Tony Hymers, Oxford OPP Inspector Paul Hess, Woodstock PS Staff Sgt Jen Ormsby, Oxford OPP Det/Sgt. Nathan Hergott, Woodstock PS

Monthly Statistics for September, 2019

- 34 Total Calls received this month.
- 17 Woodstock PS tips
- 16 OPP tips
- 1 Assigned/out to other Crime Stoppers programs or Agency
- 0 Not Assigned

STATS FOR OPP: TIPS RECEIVED PER ZONE

11 for Tillsonburg

2 for Ingersoll

0 for Zorra

1 for Norwich

1 for South West Oxford

0 for East Zorra-Tavistock

0 for Blandford-Blenhein

1 for Thamesford

Meetings/Events Attended This Month

- Suicide Prevention Day Museum Square 10SEP19
- Promo Show in Toronto- 10SEP19
- Outdoor Farm Show 10SEP19 12SEP19
- Embro Fair 14SEP19-15SEP19



Crime of the Week Reports

| | Location | Crime | This month | YTD |
|-----|-----------|-----------------------------|------------|-----|
| | | Break, Enters, | | |
| OPP | Oxford | Thefts and | 1 | 17 |
| | | Mischiefs etc. | | |
| WPS | Woodstock | Break, Enters, Mischiefs | 1 | 19 |

Awareness

Media Relations:

• Crime of the Week submissions sent to the local media outlets including print and television as well as social media which include our website

Fundraising:

• Gala

Promotions:

Upcoming Events

SW Zone Meeting – October 3, 2019 Next meeting is October 8th, 2019



Co-coordinator: OPP Cst. Patti Cote, WPS S/Pc Shaylyn Jackson

Chairperson: Mr. Glen Blair

Statistics

| | This Month | YTD | SI (1991) |
|-----------------------------|---------------|--------|-------------|
| Tips Received | 34 | 286 | 10,328 |
| Arrests | 1 | 14 | 2010 |
| WPS Arrests | 0 | 5 | n/a |
| OPP Arrests | 1 | 9 | n/a |
| Other Arrests (Immigration) | 0 | 0 | 0 |
| Web Tips | 13 | 156 | 1131 (2006) |
| In-House | 4 | 51 | 1481 (2004) |
| Call Centre | 16 | 92 | 2093 (2004) |
| E-Transfer | 0 | 0 | 1349 (2004) |
| | Cases Cleared | | |
| Total Cleared | 1 | 10 | 1,410 |
| Total Charges Laid | 1 | 21 | 2,717 |
| WPS Charges | 0 | 10 | n/a |
| OPP Charges | 1 | 13 | n/a |
| Rewards Approved | 1 | 8 | 1477 |
| Droporty Dogovorod | 0 | 0 | \$2.264.204 |
| Property Recovered | | | \$2,264,304 |
| Narcotics recovered | 0 | 25,755 | \$7,399,799 |
| | | Total | \$9,835,203 |
| | | | |
| | | | |

Respectfully Submitted by
Patti Cote, Shaylyn Jackson
Police Co-coordinator
Crime Stoppers of Oxford
Oxford County O.P.P./Woodstock Police Service



Oxford County





Police Services Board Report



Police Services Board Report for Ingersoll 2019/Oct

| Public Complaints | |
|-------------------|---|
| Policy | 0 |
| Service | 0 |
| Conduct | 0 |

Date information collected from Professional Standards Bureau Commander Reports: 2019-11-07 **Data Source**

Ontario Provincial Police, Professional Standards Bureau Commander Reports

- Includes all public policy, service and conduct complaints submitted to the Office of the Independent Police Review Director (OIPRD)

Secondary Employment

| Daily Activity Reporting Patrol Hours | |
|---------------------------------------|----------|
| Total Hours | 2019/Oct |
| Number of Cruiser Patrol Hours | 260.25 |
| Number of Motorcycle Patrol Hours | 0.00 |
| Number of Marine Patrol Hours | 0.00 |
| Number of ATV Patrol Hours | 0.00 |
| Number of Snowmobile Patrol Hours | 0.00 |
| Number of Bicycle Patrol Hours | 0.00 |
| Number of Foot Patrol Hours | 35.00 |
| Number of School Patrol Hours | 79.75 |

Data source (Daily Activity Reporting System) date: 2019/11/08

| Staffing Updates | |
|------------------|----------------------------|
| Transfers: | One member transferred in. |

| Detachment Initia | atives |
|--|---|
| Number of Targeted Media Releases: | Oct 1 - OPP Investigate Train Collision / Oct 2 - Oxford County OPP Auxiliary Unit Food Drive / Oct 2 - 20 Percent Increase in Seat Belt Related Deaths / Oct 3 - OPP Investigating a Suspicious Fire / Oct 3 - Commercial Motor Vehicle Inspections / Oct 4 - Stunt Driving Charge Laid by OPP / Oct 8 - Structure Fire in Ingersoll / Oct 10 - OPP Reports 239 Motor Vehicle Deaths Heading into Long Weekend / Oct 16 - OPP Investigating Residential Break and Enter / Oct 19 - Vehicle Strikes Pedestrians and Failed to Remain / Oct 22 - Bitcoin Scam / Oct 28 - Loaded Utility Trailer Stolen |
| Crime and Traffic Campaigns/Initiatives: | Fall Seatbelt Campaign (Oct 2 - 11) / Operation Impact (Oct 11 - 14) |
| Lock It or Lose It: | Oct 16 - Shoppers Drug Mart, Foodland, Independent, Library and Community Centre - 127 vehicles checked (3 unlocked / 2 open windows / 16 valuables visible) |
| Other: | Auxiliary Hours: Total 89.50 - Admin: 6.00, Comm. Policing: 37.00, Patrol: 7.00, Training: 39.50 // Community Services: Oct 19 - Active Living Fair |

Detachment: 6S - OXFORD **Location code(s):** 6S00 - OXFORD

Area code(s): 6205 - Ingersoll (old association)

Police Services Board Report for '6205 - Ingersoll' Motor Vehicle Collisions

Records Management System

October 2019

| Personal Injury 3 2 -33.3% 16 10 -37.5% Property Damage 12 9 -25.0% 85 86 1.2% Fatal Personal Property Damage 15 11 -26.7% 101 96 -5.0% | | | | | | | |
|---|-----------------|----------|-------------|------|------------|-----------|-------------------------|
| Personal Injury 3 2 -33.3% 16 10 -37.5% 2 0 Fatal Personal Property Damage 12 9 -25.0% 85 86 1.2% Fatal Personal Property Injury Damage | Incidents | Oc | ctober | Yea | ar to Date | e October | 10 |
| Personal Injury 3 2 -33.3% 16 10 -37.5% Property Damage 12 9 -25.0% 85 86 1.2% Total 15 11 -26.7% 101 96 -5.0% Fatal Personal Property Injury Damage | | 2018 201 | .9 % Change | 2018 | 2019 | % Change | g 6 |
| Personal Injury 3 2 -33.3% 16 10 -37.5% 2 0 12 9 -25.0% 85 86 1.2% 1.2% 1.2% Fatal Personal Property Injury Property Damage | atal | 0 | 0 N/C | 0 | 0 | N/C | <u> </u> |
| Total 15 11 -26.7% 101 96 -5.0% Fatal Personal Property Injury Damage | Personal Injury | 3 | 2 -33.3% | 16 | 10 | -37.5% | |
| Total 15 11 -26.7% 101 96 -5.0% Injury Damage | roperty Damage | 12 | 9 -25.0% | 85 | 86 | 1.2% | Fatal Personal Property |
| = 2019 = 2010 | l otal | 15 1 | -26.7% | 101 | 96 | -5.0% | . , |
| 2010 2019 | | | | | - | | ■ 2018 ■ 2019 |
| | | | | | | | |
| | | | | | | | |

Data contained within this report is dynamic in nature and numbers will change over time as the Ontario Provincial Police continue to investigate and solve crime.

Data Utilized

Niche RMS All Offence Level Business Intelligence Cube

 Detachment:
 6S - OXFORD

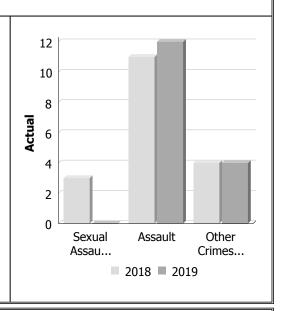
 Area:
 6205 - Ingersoll

 Data source date:
 2019/11/05

Police Services Board Report for Ingersoll Records Management System October - 2019

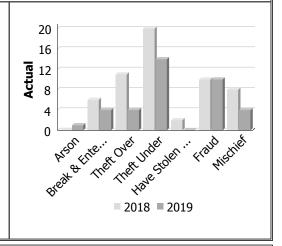
| Violent | Crime |
|---------|-------|
|---------|-------|

| violent Crime | | | | | | | |
|----------------------------------|------|-------|-------------|---------------------------|------|-------------|--|
| Actual | | Octob | oer | Year to Date - October | | | |
| | 2018 | 2019 | % Change | 2018 | 2019 | % Change | |
| Murder | 0 | 0 | | 0 | 0 | | |
| Other Offences Causing Death | 0 | 0 | | 0 | 0 | 1 | |
| Attempted Murder | 0 | 0 | | 0 | 0 | - | |
| Sexual Assault | 3 | 0 | -100.0% | 19 | 20 | 5.3% | |
| Assault | 11 | 12 | 9.1% | 58 | 67 | 15.5% | |
| Abduction | 0 | 0 | | 1 | 3 | 200.0% | |
| Robbery | 0 | 0 | | 0 | 0 | | |
| Other Crimes Against a Person | 4 | 4 | 0.0% | 25 | 33 | 32.0% | |
| Total | 18 | 16 | -11.1% | 103 | 123 | 19.4% | |



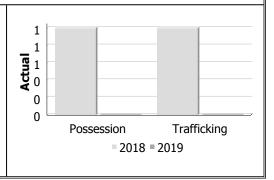
Property Crime

| Actual | | Octob | er | Year to Date - October | | | |
|-------------------|------|-------|-------------|---------------------------|------|-------------|--|
| | 2018 | 2019 | % Change | 2018 | 2019 | % Change | |
| Arson | 0 | 1 | 1 | 3 | 3 | 0.0% | |
| Break & Enter | 6 | 4 | -33.3% | 43 | 63 | 46.5% | |
| Theft Over | 11 | 4 | -63.6% | 55 | 42 | -23.6% | |
| Theft Under | 20 | 14 | -30.0% | 167 | 197 | 18.0% | |
| Have Stolen Goods | 2 | 0 | -100.0% | 5 | 9 | 80.0% | |
| Fraud | 10 | 10 | 0.0% | 50 | 56 | 12.0% | |
| Mischief | 8 | 4 | -50.0% | 70 | 90 | 28.6% | |
| Total | 57 | 37 | -35.1% | 393 | 460 | 17.0% | |



Drug Crime

| Actual | | Octo | ber | Ye | ear to I | |
|----------------------------|------|------|-------------|------|----------|-------------|
| | 2018 | 2019 | % Change | 2018 | 2019 | % Change |
| Possession | 1 | 0 | -100.0% | 8 | 6 | -25.0% |
| Trafficking | 1 | 0 | -100.0% | 6 | 4 | -33.3% |
| Importation and Production | 0 | 0 | | 1 | 0 | -100.0% |
| Total | 2 | 0 | -100.0% | 15 | 10 | -33.3% |



Detachment: 6S - OXFORD **Location code(s):** 6S00 - OXFORD **Area code(s):** 6205 - Ingersoll

Data source date:

2019/11/02

Police Services Board Report for Ingersoll Records Management System October - 2019

| Clearance Rate | | | | | | | | | | | |
|-------------------------------------|--------|--------|------------|-------|-----------|------------|------------|---------|-----------------|---------------|--------|
| Clearance Rate | | Octobe | r | Year | to Date - | October | 100% | | | | |
| | 2018 | 2019 | Difference | 2018 | 2019 | Difference | 80% | | | | |
| Violent Crime | 77.8% | 68.8% | -9.0% | 81.6% | 63.4% | -18.1% | 60% 40% | | | | |
| Property Crime | 14.0% | 16.2% | 2.2% | 18.1% | 15.9% | -2.2% | 20% | | | | |
| Drug Crime | 100.0% | | | 66.7% | 60.0% | -6.7% | 0% | Violent | Property | Drug | Tota |
| Total (Violent, Property & Drug) | 31.2% | 33.3% | 2.2% | 33.5% | 27.2% | -6.2% | | Crim | Cri ■ 2018 ■ | Crime 2019 | (Viole |

Data contained within this report is dynamic in nature and numbers will change over time as the Ontario Provincial Police continue to investigate and solve crime.

Data Utilized

- Major Crimes
- Niche RMS All Offence Level Business Intelligence Cube

Detachment: 6S - OXFORD **Location code(s):** 6S00 - OXFORD **Area code(s):** 6205 - Ingersoll

Ingersoll Police Services Board Report

October 2019

| Provincial Offence Notices | | |
|---|----------------|---------------------|
| Charge | Monthly PON | PON Year to Date |
| Speeding | 5 | 49 |
| Roads with more than one speeding violation | | |
| Ingersoll Street (4) | | |
| Notes: | | |
| Percentage of people charged from outside area: | 100% | |
| Non Speeding Violations | | |
| Moving Violations (Fail to Stop, Disobey Sign, Fail to Yield, Improper Turn, etc) | 12 | 146 |
| Non-moving Violations (Licence plate, Insurance, Valtag, etc) | 10 | 139 |
| Distracted Driving (Drive Handheld Device, Careless Driving, etc) | 4 | 22 |
| Other Provincial Offence Statutes (Trespass, Liquor, Cannabis, etc) | 2 | 27 |
| CMV (Half load, etc) | 0 | 2 |
| Seatbelt | 5 | 16 |
| Notes: | | |
| Bylaw | | |
| Parking | 0 | 88 |
| Other (Noise, other) | 0 | 0 |
| Totals | 38 | 489 |

OPP.

Calls For Service (CFS) Billing Summary Report

Ingersoll October - 2019

| Billing Categories | 2019 | | | 2018 | | | | |
|---|---------|-----------------|------------------|--------------------------------|---------|-----------------|------------------|--------------------------------|
| (Billing categories below do not match traditional crime groupings) | October | Year to Date | Time Standard | Year To Date Weighted Hours | October | Year to Date | Time Standard | Year To Date Weighted Hours |
| Violent Criminal Code | 3 | 118 | 15.9 | 1,876.2 | 18 | 126 | 15.9 | 2,003.4 |
| Property Crime Violations | 9 | 445 | 6.8 | 3,026.0 | 56 | 464 | 6.8 | 3,155.2 |
| Other Criminal Code Violations (Excluding traffic) | 1 | 77 | 7.9 | 608.3 | 15 | 87 | 7.9 | 687.3 |
| Drug Possession | 0 | 22 | 6.4 | 140.8 | 2 | 34 | 6.4 | 217.6 |
| Drugs | 0 | 3 | 37.0 | 111.0 | 2 | 8 | 37.0 | 296.0 |
| Statutes & Acts | 6 | 228 | 3.3 | 752.4 | 20 | 230 | 3.3 | 759.0 |
| Operational | 37 | 1,509 | 3.6 | 5,432.4 | 142 | 1,589 | 3.6 | 5,720.4 |
| Operational2 | 20 | 562 | 1.3 | 730.6 | 58 | 472 | 1.3 | 613.6 |
| Traffic | 3 | 131 | 3.4 | 445.4 | 11 | 136 | 3.4 | 462.4 |
| Total | 79 | 3,095 | | 13,123.1 | 324 | 3,146 | | 13,914.9 |

Note to Detachment Commanders:

- The content of each report is to be shared by the Detachment Commander <u>only</u> with the municipality for which it was generated. The municipality may treat this as a public document and distribute it as they wish.
- All data is sourced from the Niche RMS application. Included are 'reported' occurrences (actuals and unfounded occurrences) for 'billable' occurrences ONLY. Data is refreshed on a weekly basis.
- The Traffic category includes motor vehicle collision (MVC) occurrences entered into Niche (UCR code 8521). MVCs are NOT sourced from the eCRS application for this report.
- Only the primary violation is counted within an occurrence.
- Time standards displayed are for the 2017 billing period.

Note to Municipalities:

- Data contained within this report is dynamic in nature and numbers will change over time as the Ontario Provincial Police continues to investigate and solve crime.
- This report is NOT to be used for crime trend analysis as not all occurrences are included.
- Data groupings within this report do not match traditional crime groupings seen in other public reports such as the OPP Police Services Board reports or Statistics Canada reporting.



High School Resource Officer Report Ingersoll District Collegiate Institute

2019 – 2020 School Year

October 2019

Submitted by Provincial Constable Kevin Bylsma

Criminal Code Calls for Service

| Incident Type | This Month | YTD Total |
|------------------------|-------------------|-----------|
| Assault | | 1 |
| Mischief | | |
| Threats / Intimidation | 1 | 1 |
| Theft | 2 | 4 |
| Drugs | | |
| Trouble with Youth | 3 | 4 |
| Other | 5 | 14 |
| Total | 11 | 24 |
| Police Action Taken | This Month | YTD Total |
| Warnings | 6 | 7 |
| Charges | | 2 |
| Diversions | | |
| Assist Other Officer | 1 | 1 |

Provincial Offence Calls for Service

| Incident Type | This Month | YTD Total |
|-----------------------------|-------------------|-----------|
| Highway Traffic Act/By-Laws | 12 | 16 |
| Trespass to Property Act | | 1 |
| Liquor Licence Act | | |
| Mental Health Act | 1 | 1 |
| Smoke-Free Ontario Act | 2 | 5 |
| Ontario Cannabis Act | | |
| Total | 15 | 23 |
| Police Action Taken | This Month | YTD Total |
| Warnings | 7 | 10 |
| Charges | 10 | 13 |
| Diversions | 2 | 2 |
| Assist Other Officer | | |

Other Calls for Service

| Incident Type | This Month | YTD Total |
|------------------------|-------------------|-----------|
| See "Events" tab below | 2 | 4 |

Calls for Service by Location

| Location | This Month | YTD Total |
|---------------------|------------|-----------|
| IDCI | 9 | 24 |
| Fusion Youth Centre | 1 | 1 |
| Ingersoll Community | 18 | 26 |

Meetings

- Daily conversations with IDCI Principal and Vice-Principal.
- Met with Ingersoll Youth Probation Officer.

Presentations

• No presentations.

Events

- IDCI Commencement.
- IDCI Halloween Dance.

Officer Comments

lacktriangle



Coordinator: O.P.P. Constable Patti Cote W.P.S. S/Pc Shaylyn Jackson

E-mail: oxfordcs@execulink.com

Web site: http: www.oxfordcrimestoppers.com

To: Board of Directors, Crime Stoppers of Oxford Inc.

Cc: Inspector Tony Hymers, Oxford OPP Inspector Paul Hess, Woodstock PS Staff Sgt Jen Ormsby, Oxford OPP Det/Sgt. Nathan Hergott, Woodstock PS

Monthly Statistics for October, 2019

- 24 Total Calls received this month.
- 5 Woodstock PS tips
- 16 OPP tips
- 1 Assigned/out to other Crime Stoppers programs or Agency
- 2 Not Assigned

STATS FOR OPP: TIPS RECEIVED PER ZONE

2 for Tillsonburg

8 for Ingersoll

0 for Zorra

5 for Norwich

0 for South West Oxford

0 for East Zorra-Tavistock

1 for Blandford-Blenhein

Meetings/Events Attended This Month

- Human Trafficking Awareness Tillsonburg 01OCT19
- Fall Zone Meeting 03OCT19
- Community Safety Presentation Thamesford 08OCT19
- Norwich Safety for Seniors 12OCT19
- Ingersoll 50+ Active Living Fair 19OCT19



Crime of the Week Reports

| | Location | Crime | This month | YTD |
|-----|-----------|------------------------------|------------|-----|
| OPP | Oxford | Break, Enters, Thefts and | 1 | 18 |
| | | Mischiefs etc. | | |
| WPS | Woodstock | Break, Enters, Mischiefs | 3 | 22 |

Awareness

Media Relations:

• Crime of the Week submissions sent to the local media outlets including print and television as well as social media which include our website

Fundraising:

• Gala

Promotions:

Upcoming Events

Gala: 14NOV19

Christmas Parades: 16NOV19 Next meeting is November 12, 2019



Co-coordinator: OPP Cst. Patti Cote, WPS S/Pc Shaylyn Jackson

Chairperson: Mr. Glen Blair

Statistics

| | This Month | YTD | SI (1991) |
|-----------------------------|---------------|--------|-------------|
| Tips Received | 24 | 300 | 10,352 |
| Arrests | 0 | 14 | 2010 |
| WPS Arrests | 0 | 5 | n/a |
| OPP Arrests | 0 | 9 | n/a |
| Other Arrests (Immigration) | 0 | 0 | 0 |
| Web Tips | 12 | 168 | 1143 (2006) |
| In-House | 5 | 56 | 1486 (2004) |
| Call Centre | 7 | 99 | 2100 (2004) |
| E-Transfer | 0 | 0 | 1349 (2004) |
| | Cases Cleared | T | |
| Total Cleared | 1 | 11 | 1,411 |
| Total Charges Laid | 0 | 21 | 2,717 |
| WPS Charges | 0 | 10 | n/a |
| OPP Charges | 0 | 13 | n/a |
| Rewards Approved | 1 | 8 | 1477 |
| Property Recovered | 5000 | 0 | \$2,269,304 |
| Narcotics recovered | 0 | 25,755 | \$7,399,799 |
| | | Total | \$9,835,203 |
| | | | |

Respectfully Submitted by
Patti Cote, Shaylyn Jackson
Police Co-coordinator
Crime Stoppers of Oxford
Oxford County O.P.P./Woodstock Police Service

ONTARIO ENERGY BOARD NOTICE TO CUSTOMERS OF ENBRIDGE GAS INC.

Enbridge Gas Inc. has applied to raise its natural gas rates effective January 1, 2020

Learn more. Have your say.

Enbridge Gas Inc. has applied to the Ontario Energy Board for approval to raise its natural gas rates effective January 1, 2020, based on a rate-setting framework and other adjustments previously approved by the Ontario Energy Board for the period 2019-2023. The rates are set using a formula that is tied to inflation and other factors intended to promote efficiency. If the request is approved, a typical residential customer in the EGD Rate Zone and in the Union Rate Zones (former customers of Enbridge Gas Distribution Inc. and Union Gas Limited, respectively) would see the following increases:

| Rate Zones | Residential Annual Bill Increase |
|------------------|----------------------------------|
| EGD | \$7.53 |
| Union South | \$4.26 |
| Union North East | \$5.07 |
| Union North West | \$5.80 |

Enbridge Gas Inc. has also applied to recover capital expenditures related to two projects that are not part of Enbridge Gas Inc.'s regular capital expenditure plan. Enbridge Gas Inc. states that if this request is approved, it will increase the above-noted bill impact in the EGD Rate Zone by an additional \$0.40 per year and the above-noted bill impact in the Union South Rate Zone by an additional \$1.49 per year.

Enbridge Gas Inc. also states that in November 2019 it will file a cost allocation study for the Union Rate Zones, including a proposal to address TransCanada's C1 Dawn to Dawn TCPL service.

Other customers may also be affected. It is important to review the application carefully to determine whether you will be affected by the changes.

THE ONTARIO ENERGY BOARD IS ALSO HOLDING A PUBLIC HEARING

The Ontario Energy Board (OEB) will hold a public hearing to consider the application filed by Enbridge Gas Inc. We will question Enbridge Gas Inc. on the case. We will also hear questions and arguments from individual customers and from groups that represent the customers of Enbridge Gas Inc. At the end of this hearing, the OEB will decide whether the rate increase requested in the application will be approved.

The OEB is an independent and impartial public agency. We make decisions that serve the public interest. Our goal is to promote a financially viable and efficient energy sector that provides you with reliable energy services at a reasonable cost.

BE INFORMED AND HAVE YOUR SAY

You have the right to information regarding this application and to be involved in the process.

- You can review the application filed by Enbridge Gas Inc. on the OEB's website now.
- You can file a letter with your comments, which will be considered during the hearing.
- You can become an active participant (called an intervenor). Apply by November 11, 2019 or the hearing
 will go ahead without you and you will not receive any further notice of the proceeding.
- At the end of the process, you can review the OEB's decision and its reasons on our website.

LEARN MORE

Our file number for this case is **EB-2019-0194.** To learn more about this hearing, find instructions on how to file letters or become an intervenor, or to access any document related to this case, please enter the file number **EB-2019-0194** on the OEB website: **www.oeb.ca/participate**. You can also phone our Consumer Relations Centre at 1-877-632-2727 with any questions.

ORAL VS. WRITTEN HEARINGS

There are two types of OEB hearings – oral and written. The OEB will determine at a later date whether to proceed by way of a written or oral hearing. If you think an oral hearing is needed, you can write to the OEB to explain why by **November 11, 2019.**

PRIVACY

If you write a letter of comment, your name and the content of your letter will be put on the public record and the OEB website. However, your personal telephone number, home address and e-mail address will be removed. If you are a business, all your information will remain public. If you apply to become an intervenor, all information will be public.

This hearing will be held under section 36 of the Ontario Energy Board Act, S.O. 1998 c.15 (Schedule B).





November 27, 2019

Chair Sandy Levin and Members of the Board Upper Thames River Conservation Authority Board 1424 Clarke Road London, Ontario, N5V 5B9

RE: St. Marys Council Comments Regarding the Draft 2020 UTRCA Budget

Dear Chair Levin and Members of the Board,

At their regular meeting on November 12, 2019, Council for the Town of St. Marys reviewed the UTRCA's 2020 draft budget which was provided to the Town on October 31, 2019. This letter is being sent by Council after review of the draft budget.

As the Board may be aware, since February 2017 the Town has expressed its concerns with the UTRCA's budgeting practices. To reiterate previous concerns: Council does not believe it is appropriate for the UTRCA to continually be increasing its budget in these times of fiscal constraints and pressures. Council's concerns are compounded with the knowledge that the Province intends to review all transfer payments to municipalities, a future reality for which Council is currently preparing. Per the request of the Province, Council recently completed a line by line review of the Town's budget. Through this process, Council made a number of difficult decisions to reduce service levels to ensure that the Town positions itself with the financial capacity to absorb any funding reductions. It is difficult for Council to accept a draft 2020 budget from the UTRCA which clearly does not reflect the same degree of financial prudence. In fact, the Board has willingly chosen to continue to fund its strategic initiatives even when faced with the knowledge that the funding reductions from the Province are pending.

In 2017 Council pointed out its concerns with the financial strategy that the Board adopted to fund its strategic plan. Council pointed out that there was exposure should the Province decide to reduce its funding. Council asked if municipalities would be required to continue to contribute to the strategic initiatives if the UTRCA lost funding. At the time, Council was assured by the Board and the General Manager that the financial exposure was managed, and it would be a simple matter of reducing contracts to close any funding gaps that might occur. However, the draft 2020 draft budget does not appear to contemplate any degree of the service level adjustments or budget reductions that the Board and General Manager assured Council would happen if funding reductions occurred. The draft 2020 budget doesn't even consider a pause on implementing the strategic initiatives. The only management tactic that the Board appears to be employing is a slowdown in the strategic implementation plan. Unfortunately, now municipalities are left to bear an increase in their levies to solve an exposure problem the Board was well aware of in 2017.

TOWN OF ST. MARYS P.O. Box 998, St. Marys, ON. N4X 1B6

Telephone: 519-284-2340 • Fax: 519-284-3881



Council would like to communicate its strong disappointment that the UTRCA is not prepared to take a similar action to what St. Marys has and find efficiencies and reductions in the draft 2020 budget to manage funding reductions. Council is disappointed that the Board feels it's appropriate that ratepayers within its watershed should experience reduced levels of service in their home municipality while the Board continues to expand its service levels.

On August 16, 2019 Council was hopeful that Minister Yurek's clear direction to the UTRCA to not increase its levy for 2020 would allow for a period of pause for all parties to consider the appropriateness of the UTRCA's year over year budget increases. However, and to Council's surprise, the Board has made the decision to disregard the Minister's direct request and move forward with a levy increase for 2020.

As noted, Council has reviewed the Board's draft budget for 2020 and has passed the following two resolutions to which Council is expecting a reply from the UTRCA Board:

Resolution 2019-11-12-05

THAT the Town of St. Marys communicates to the UTRCA Board that the Town maintains its position that continued levy increases are unsustainable, and inappropriate when municipalities are completing service delivery reviews to find cost reductions and efficiencies; and

THAT the Town of St. Marys does not consent to the proposed 2020 UTRCA levy increase; and

THAT the Town of St. Marys calls on the UTRCA Board to follow the direction from the Honourable Jeff Yurek received on August 16 2019 to not increase their levy until updated Provincial legislation regarding conservation authorities has been passed.

Resolution 2019-11-12-06

THAT the Town of St. Marys requests that the Upper Thames River Conservation Authority (UTRCA) provides the following prior to passage of the UTRCA's 2020 budget:

- 1. The UTRCA's interpretation and understanding of its mandated operations as found in the current *Conservation Authorities Act, 1990, R.S.O., c.C.27* and its prescribed regulations;
- 2. The costs of each as determined under (1);

TOWN OF ST. MARYS P.O. Box 998, St. Marys, ON. N4X 1B6

Telephone: 519-284-2340 • Fax: 519-284-3881



- 3. Detailed definitions and determinations of what can be characterized as non-mandatory programming and service(s);
- 4. The costs of each as determined under (3); and
- 5. Detailed definitions and determinations of fee-for-service activities of the UTRCA, the revenues they generate as the activities take place within and / or requests originate from geographic area of the Town of St. Marys.

To be expressly clear, the Town of St. Marys is not a consenting or willing partner to a levy increase in 2020. At this point in time the Town is of the understanding that Minister Yurek's correspondence to the Board on August 16, 2019 is paramount. Under this understanding, and until the Province has directed otherwise, the Town is prepared to pay levy amounts in 2020 which are equal to those levied in 2019.

Council looks forward to your response to the requests above at your earliest convenience.

Sincerely,

Brent Kittmer, P.Eng. MPA

Chief Administrative Officer/Clerk

Telephone: 519-284-2340 • Fax: 519-284-3881

O.P.P.

Ontario Provincial Police Municipal Policing Bureau

News Bulletin

December 2019

Greetings from OPP Municipal Policing Bureau!

We are pleased to present you our News Bulletin for Ontario Provincial Police (OPP)-policed municipalities.

The results of the survey, we sent you in Spring 2019, indicated your interest for enhanced communication with more frequent updates on OPP munici-

pal policing. You spoke and we listened.

We will issue publications as news on OPP innovations, efficiencies and updates on municipal policing matters become available.

Now that your municipality has

received the 2020 Annual Billing Statements, we encourage you to visit www.opp.ca/billingmodel and review our updated documents.

Should you require additional information or wish to send us feedback please contact us at (705) 329 6200 or OPP.MunicipalPolicing@opp.ca

2020 Annual Billing Highlights

- 2019 was the last year of the phase-in strategy that capped cost increases and decreases
- The 2020 estimated Base Services cost is the lowest since 2015 at \$183.23 per property
- Almost ¾ of all OPP-policed municipalities under the current billing model pay less than the average cost per property of \$358 in 2020
 - The average cost per property has been relatively stable and overall cost recovery has increased by approximately 1% since 2015

Come visit us at booth 414 at 2020 ROMA conference

The OPP Municipal Policing Bureau actively participates in events and conferences that add value to our relationships with our municipal policing partners. We would like to remind you that Municipal Policing Bureau representatives will be available to meet with you at the Rural Ontario Municipal Association (ROMA) Conference held in Toronto, ON, January 19-21, 2020. We will be at booth #414 in the Lower Concourse, Sheraton Centre Toronto Hotel. Drop in to have a casual discussion and meet Municipal Policing Bureau members.

Should you wish to have a more formal discussion in relation to the billing model, your municipality's Annual Billing Statement or municipal policing arrangement with the OPP, please contact us at OPP.MunicipalPolicing@opp.ca. Submit your request along with a brief description of the topic you wish to discuss, and specify any time you are <u>not</u> available on January 21, 2020.



64 McIntyre Street • Nairn Centre, Ontario • POM 2LO ☎ 705-869-4232 昼 705-869-5248
Established: March 7, 1896 Office of the Clerk Treasurer, CAO E-mail: nairncentre@personainternet.com

December 2, 2019

The Honourable Doug Ford Premier of Ontario Legislative Building Queen's Park Toronto ON M7A 1A1

Dear Honourable Premier:

Re: UTRCA Programming

Please be advised our Council adopted the following resolution at their meeting of November 4, 2019:

SUPPORT RESOLUTION RE UTRCA PROGRAMMING

RESOLUTION # 2019-15-283

MOVED BY: Rod MacDonald

SECONDED BY: Katherine Bourrier

RESOLVED: that the Corporation of the Township of Nairn and Hyman endorse and supports the resolution of the Town of Ingersoll calling upon the Upper Thames River Conservation Authority (UTRCA) to continue its programs both mandatory and non-mandatory, and that no programs of the UTRCA or of the other Conservation Authorities in Ontario be "wound down" at this time.

AND FURTHER THAT:

the Ministry of the Environment, Conservation and Parks give clear direction as to what programs are considered mandatory and non-mandatory and how those programs will be funded in the future.

AND FURTHER THAT:

a copy of this motion be sent to the Premier of Ontario; the Town of Ingersoll; the Minister of the Environment, Conservation, and Parks; the Association of Municipalities of Ontario (AMO); the Upper Thames River Conservation Authority; and Conservation Ontario.

CARRIED

Sincerely Yours.

Belinda Ketchabaw CAO Clerk - Treasurer

BK/mb

cc: AMO

Town of Ingersoll

Minister of the Environment, Conservation and Parks

Upper Thames River Conservation Authority

Conservation Ontario



October 17, 2019

Honourable Doug Ford, Premier Legislative Building Rm. 281, Queen's Park Toronto, ON M7A 1A1

Dear Honourable Premier Ford.

Re: Support for Continuation of Mandatory and Non-Mandatory Programs of the Upper Thames River Conservation Authority (UTRCA)

Please be advised that at its Regular meeting held on October 15, 2019, the Council of the Corporation of the Town of Ingersoll passed the following resolution:

Moved by Councillor Petrie; seconded by Councillor Van Kooten-Bossence

C19-10-319 WHEREAS the Town of Ingersoll and the County of Oxford are environmentally conscious communities.

AND WHEREAS the Town of Ingersoll is a member of the Upper Thames River Conservation Authority (UTRCA) and has a representative on the board of directors of the UTRCA through Oxford County.

AND WHEREAS the board of directors determines the policies, priorities and budget of the UTRCA.

AND WHEREAS the UTRCA provides the County of Oxford and Ingersoll with expert advice on the environmental impact of land use planning proposals and that the Town of Ingersoll and the County of Oxford does not have staff with comparable expertise or experience.

AND WHEREAS the UTRCA provides programs to the residents of Ingersoll, County of Oxford and other member municipalities that include recreation, education, water quality monitoring, reduction of vegetation loss and soil erosion, preservation of species at risk as well as protecting life and property through a variety of measures.

THEREFORE, be it resolved, that the Town of Ingersoll supports continuation of the programs of the UTRCA, both mandatory and non-mandatory, and that no programs of the UTRCA or of the other Conservation Authorities in Ontario be "wound down" at this time and informs the County of Oxford of Ingersoll's support of these programs.

AND THAT, the Ministry of Environment, Conservation and Parks give clear direction as to what programs are considered mandatory and non-mandatory and how those programs will be funded in the future.

130 Oxford Street Ingersoll, Ontario N5C 2V5 Tel.: 519-485-0120 Fax: 519-485-3543 www.ingersoll.ca



AND THAT this resolution be forwarded to the County of Oxford, Minister of the Environment, Conservation and Parks, Premier Doug Ford, MPP Ernie Hardeman, the Association of Municipalities of Ontario, the Upper Thames River Conservation Authority, Conservation Ontario and all Ontario municipalities.

CARRIED

Sincerely,

Michael Graves

Director of Corporate Services/Clerk-Deputy CAO

Town of Ingersoll

Cc. The Honourable Jeff Yurek; Minister of Environment, Conservation and Parks, The Hourable Ernie Hardeman; Oxford County MPP, the Association of Municipalities of Ontario, the Upper Thames River Conservation Authority, Conservation Ontario, and all Ontario municipalities.

PURCHASED FROM VENDORS LOCATED IN INGERSOLL \$

| VENDOR/VOUCHER # | CHEQUE # ACCOUNT | ACCOUNT DESCRIPTION | TRANSACTION DESCRIPTION | <u>DEBITS</u> | CREDITS |
|-------------------------|--|---|---|-----------------------------|--------------|
| BLUE-CON CONSTRUCTIO | | A CCOUNTS DAVABLE LIQUED A CVS | ALL HOLDBACK BELEACE | ¢446.070.42 | |
| 94,015 | 54286 01-0000-2020-00650 54286 01-0000-0200-00320 | ACCOUNTS PAYABLE-HOLDBACKS | ALL HOLDBACK RELEASE | \$116,879.13 \$12,909.74 | |
| 94,015 94,015 | 54286 01-0000-0200-00320 | HST RECEIVABLE (PST 78%, GST 100%) ACCOUNTS PAYABLE - GENERAL CONTROL | ALL HOLDBACK RELEASE ALL HOLDBACK RELEASE | \$12,909.74 | \$129,788.87 |
| BOBCAT OF BRANTFORD | | ACCOUNTS PATABLE - GENERAL CONTROL | ALL HOLDBACK RELEASE | \$0.00 | \$129,700.07 |
| 93,934 | 54287 01-3000-4000-41530 | EQUIP REPAIRS & MAINTENANCE | BOBCAT WINDOW REPLACEMENT | \$744.44 | |
| 93,934 | 54287 01-0000-0200-00320 | HST RECEIVABLE (PST 78%, GST 100%) | BOBCAT WINDOW REPLACEMENT | \$82.24 | |
| 93,934 | 54287 01-0000-2020-00000 | ACCOUNTS PAYABLE - GENERAL CONTROL | BOBCAT WINDOW REPLACEMENT | \$0.00 | \$826.68 |
| CONTRACTED CLEANER | 34207 01 0000 2020 00000 | ACCOUNTS FAIRBLE GENERAL CONTROL | BOBCAT WINDOW REF BACEWEINT | \$0.00 | Ç020.00 |
| 93,917 | 54288 01-2000-4030-41500 | CONTRACTED SERVICES | OCT TOWN HALL CLEANING | \$1,343.23 | |
| 93,917 | 54288 01-2000-4025-41550 | MAINTENANCE CONTRACTS | OCT TOWN HALL CLEANING | \$447.74 | |
| 93,917 | 54288 01-0000-0200-00320 | HST RECEIVABLE (PST 78%, GST 100%) | OCT TOWN HALL CLEANING | \$148.37 | |
| 93,917 | 54288 01-0000-0200-00320 | HST RECEIVABLE (PST 78%, GST 100%) | OCT TOWN HALL CLEANING | \$49.46 | |
| 93,917 | 54288 01-0000-2020-00000 | ACCOUNTS PAYABLE - GENERAL CONTROL | OCT TOWN HALL CLEANING | \$0.00 | \$1,988.80 |
| CEDAR SIGNS | | | | , | , , |
| 93,986 | 54289 01-4500-4160-80000 | MATERIALS-SAFETY DEVICES, SIGNS, GUIDE RAIL | SIGNS | \$2,868.56 | |
| 93,986 | 54289 01-0000-0200-00320 | HST RECEIVABLE (PST 78%, GST 100%) | SIGNS | \$316.85 | |
| 93,986 | 54289 01-0000-2020-00000 | ACCOUNTS PAYABLE - GENERAL CONTROL | SIGNS | \$0.00 | \$3,185.41 |
| CHUBB SECURITY SYSTEM | IS | | | | |
| 93,916 | 54290 01-2000-4025-41550 | MAINTENANCE CONTRACTS | ANNUAL FIRE ALARM&EXTINGUISHER | \$641.09 | |
| 93,916 | 54290 01-0000-0200-00320 | HST RECEIVABLE (PST 78%, GST 100%) | ANNUAL FIRE ALARM&EXTINGUISHER | \$70.81 | |
| 93,916 | 54290 01-0000-2020-00000 | ACCOUNTS PAYABLE - GENERAL CONTROL | ANNUAL FIRE ALARM&EXTINGUISHER | \$0.00 | \$711.90 |
| 93,956 | 54290 01-2000-4025-41550 | MAINTENANCE CONTRACTS | TOWN HALL ALARM NOV'19-JAN'20 | \$89.81 | |
| 93,956 | 54290 01-0000-0400-00280 | PREPAID EXPENSES | TOWN HALL ALARM NOV'19-JAN'20 | \$44.90 | |
| 93,956 | 54290 01-0000-0200-00320 | HST RECEIVABLE (PST 78%, GST 100%) | TOWN HALL ALARM NOV'19-JAN'20 | \$9.92 | |
| 93,956 | 54290 01-0000-0200-00320 | HST RECEIVABLE (PST 78%, GST 100%) | TOWN HALL ALARM NOV'19-JAN'20 | \$4.96 | |
| 93,956 | 54290 01-0000-2020-00000 | ACCOUNTS PAYABLE - GENERAL CONTROL | TOWN HALL ALARM NOV'19-JAN'20 | \$0.00 | \$149.59 |
| CIHR-FM | | | | | |
| 93,923 | 54291 40-8000-6900-40990 | ADVERTISING - RADIO | SHOP LOCAL RADIO AD | \$381.60 | |
| 93,923 | 54291 01-0000-0200-00320 | HST RECEIVABLE (PST 78%, GST 100%) | SHOP LOCAL RADIO AD | \$42.15 | |
| 93,923 | 54291 01-0000-2020-00000 | ACCOUNTS PAYABLE - GENERAL CONTROL | SHOP LOCAL RADIO AD | \$0.00 | \$423.75 |
| CRIME STOPPERS OF OXF | ORD INC. | | | | |
| 93,957 | 54292 01-3230-4000-41105 | PUBLIC RELATIONS | GALA DONATION | \$500.00 | |
| 93,957 | 54292 01-0000-0010-00350 | DUE TO/FROM ACCOUNT | GALA DONATION | \$0.00 | \$500.00 |
| ELGIE BUS LINES LIMITED | | | | | |
| 94,046 | 54293 01-5000-4000-40856 | SAFE CYCLINING COMMITTEE EXPENSES | ON BY BIKE TOUR | \$430.00 | |
| 94,046 | 54293 01-0000-0200-00325 | HST RECEIVABLE100% | ON BY BIKE TOUR | \$55.90 | |
| 94,046 | 54293 01-0000-2020-00000 | ACCOUNTS PAYABLE - GENERAL CONTROL | ON BY BIKE TOUR | \$0.00 | \$485.90 |
| GEDCO EXCAVATING LTD | | | | | |
| 93,942 | 54294 10-0000-3265-80100 | PRIME CONTRACT | MUTUAL ST 8% HLDBK RELEASE | \$67,179.29 | |

PURCHASED FROM VENDORS LOCATED IN INGERSOLL \$

| VENDOR/VOUCHER# | CHEQUE # ACCOUNT | ACCOUNT DESCRIPTION | TRANSACTION DESCRIPTION | <u>DEBITS</u> | CREDITS |
|-----------------------|--------------------------|--|-------------------------------|---------------|-------------|
| 93,942 | 54294 01-0000-2020-00650 | ACCOUNTS PAYABLE-HOLDBACKS | MUTUAL ST 8% HLDBK RELEASE | \$5,033.65 | |
| 93,942 | 54294 01-0000-0200-00320 | HST RECEIVABLE (PST 78%, GST 100%) | MUTUAL ST 8% HLDBK RELEASE | \$7,976.19 | |
| 93,942 | 54294 01-0000-2020-00000 | ACCOUNTS PAYABLE - GENERAL CONTROL | MUTUAL ST 8% HLDBK RELEASE | \$0.00 | \$80,189.13 |
| GRAMPA'S ATTIC | | | | | |
| 94,071 | 54295 40-8000-6950-42590 | FACADE FORGIVABLE LOAN | BIA FACADE LONA GRANT PORTION | \$464.49 | |
| 94,071 | 54295 01-0000-2020-00000 | ACCOUNTS PAYABLE - GENERAL CONTROL | BIA FACADE LONA GRANT PORTION | \$0.00 | \$464.49 |
| PSB MEMBER REIMBURS | EMENT | | | | |
| 93,960 | 54296 01-3230-4000-40630 | STAFF TRAINING | OAPSB ZONE 4 MEETING EXP | \$117.06 | |
| 93,960 | 54296 01-3230-4000-40620 | MILEAGE | OAPSB ZONE 4 MEETING EXP | \$171.66 | |
| 93,960 | 54296 01-0000-0200-00320 | HST RECEIVABLE (PST 78%, GST 100%) | OAPSB ZONE 4 MEETING EXP | \$12.94 | |
| 93,960 | 54296 01-0000-0200-00320 | HST RECEIVABLE (PST 78%, GST 100%) | OAPSB ZONE 4 MEETING EXP | \$18.96 | |
| 93,960 | 54296 01-0000-2020-00000 | ACCOUNTS PAYABLE - GENERAL CONTROL | OAPSB ZONE 4 MEETING EXP | \$0.00 | \$320.62 |
| INGERSOLL HOME CENTR | E LTD | | | | |
| 93,935 | 54297 10-0000-3140-80000 | MATERIALS | OPP STN INTERIOR LIGHTING | \$172.12 | |
| 93,935 | 54297 01-0000-0200-00320 | HST RECEIVABLE (PST 78%, GST 100%) | OPP STN INTERIOR LIGHTING | \$19.01 | |
| 93,935 | 54297 01-0000-2020-00000 | ACCOUNTS PAYABLE - GENERAL CONTROL | OPP STN INTERIOR LIGHTING | \$0.00 | \$191.13 |
| 93,936 | 54297 01-3000-4000-41530 | EQUIP REPAIRS & MAINTENANCE | FIRE DEPT EQUIP REPAIR | \$10.16 | |
| 93,936 | 54297 01-0000-0200-00320 | HST RECEIVABLE (PST 78%, GST 100%) | FIRE DEPT EQUIP REPAIR | \$1.12 | |
| 93,936 | 54297 01-0000-2020-00000 | ACCOUNTS PAYABLE - GENERAL CONTROL | FIRE DEPT EQUIP REPAIR | \$0.00 | \$11.28 |
| 93,937 | 54297 01-3000-4000-41530 | EQUIP REPAIRS & MAINTENANCE | FIRE DEPT EQUIP REPAIR | \$3.45 | |
| 93,937 | 54297 01-0000-0200-00320 | , , , | FIRE DEPT EQUIP REPAIR | \$0.38 | |
| 93,937 | 54297 01-0000-2020-00000 | ACCOUNTS PAYABLE - GENERAL CONTROL | FIRE DEPT EQUIP REPAIR | \$0.00 | \$3.83 |
| JET ICE | | | | | |
| 94,037 | 54298 01-5000-6020-41700 | BLDG REPAIRS & MAINT | ICE PAINT | \$977.23 | |
| 94,037 | 54298 01-0000-0200-00325 | HST RECEIVABLE100% | ICE PAINT | \$127.04 | |
| 94,037 | 54298 01-0000-2020-00000 | ACCOUNTS PAYABLE - GENERAL CONTROL | ICE PAINT | \$0.00 | \$1,104.27 |
| LESSER BROTHERS JEWEL | LERS | | | | |
| 94,072 | 54299 40-0000-0200-00265 | BIA - ACCOUNTS RECEIVABLE-FACADE LOANS | FACADE LOAN | \$1,186.50 | |
| 94,072 | 54299 01-0000-2020-00000 | ACCOUNTS PAYABLE - GENERAL CONTROL | FACADE LOAN | \$0.00 | \$1,186.50 |
| LIND LUMBER LIMITED | | | | | |
| 94,008 | 54300 01-4500-5013-80000 | MATERIALS - LEAF COLLECTION | PLYWOOD | \$88.24 | |
| 94,008 | 54300 01-0000-0200-00320 | HST RECEIVABLE (PST 78%, GST 100%) | PLYWOOD | \$9.74 | |
| 94,008 | 54300 01-0000-2020-00000 | ACCOUNTS PAYABLE - GENERAL CONTROL | PLYWOOD | \$0.00 | \$97.98 |
| 94,009 | 54300 01-4500-4220-80000 | MATERIALS-SIDEWALK REPAIRS | FORMBOARDS | \$56.90 | |
| 94,009 | 54300 01-0000-0200-00320 | HST RECEIVABLE (PST 78%, GST 100%) | FORMBOARDS | \$6.29 | |
| 94,009 | 54300 01-0000-2020-00000 | ACCOUNTS PAYABLE - GENERAL CONTROL | FORMBOARDS | \$0.00 | \$63.19 |
| MCQ HANDLING INC. | | | | | |
| 93,995 | 54301 01-4500-4100-41550 | MAINTENANCE CONTRACTS | OCT GARBAGE SERVICES | \$398.09 | |
| 93,995 | 54301 01-0000-0200-00320 | HST RECEIVABLE (PST 78%, GST 100%) | OCT GARBAGE SERVICES | \$43.97 | |
| 93,995 | 54301 01-0000-2020-00000 | ACCOUNTS PAYABLE - GENERAL CONTROL | OCT GARBAGE SERVICES | \$0.00 | \$442.06 |

PURCHASED FROM VENDORS LOCATED IN INGERSOLL \$

| VENDOR/VOUCHER# | CHEQUE # ACCOUNT | ACCOUNT DESCRIPTION | TRANSACTION DESCRIPTION | <u>DEBITS</u> | CREDITS |
|---------------------------|--------------------------|---|-------------------------------|-------------------|------------|
| MINISTRY OF FINANCE - I | | VIOLATIONS NA O T | OCT COURT COST | ¢24.75 | |
| 93,940 | 54302 01-1000-4240-01627 | VIOLATIONS - M.O.T. ACCOUNTS PAYABLE - GENERAL CONTROL | OCT COURT COST OCT COURT COST | \$24.75 \$0.00 | ¢24.75 |
| 93,940 MINUTEMAN PRESS | 54302 01-0000-2020-00000 | ACCOUNTS PAYABLE - GENERAL CONTROL | OCI COOKI COSI | \$0.00 | \$24.75 |
| 94,044 | 54303 01-5000-4000-41000 | ADVERTISING | FLYERS | \$224.25 | |
| 94,044 | 54303 01-3000-4000-41000 | HST RECEIVABLE100% | FLYERS | \$29.15 | |
| 94,044 | 54303 01-0000-0200-00323 | ACCOUNTS PAYABLE - GENERAL CONTROL | FLYERS | \$0.00 | \$253.40 |
| NITEHAWK SECURITY | 34303 01-0000-2020-00000 | ACCOUNTS FATABLE - GENERAL CONTROL | TETERS | \$0.00 | Ş233.40 |
| 94,060 | 54304 01-5000-6020-41700 | BLDG REPAIRS & MAINT | ARENA SECURITY CAMERA | \$499.00 | |
| 94,060 | 54304 01-0000-0200-00325 | HST RECEIVABLE100% | ARENA SECURITY CAMERA | \$64.87 | |
| 94,060 | 54304 01-0000-2020-00000 | ACCOUNTS PAYABLE - GENERAL CONTROL | ARENA SECURITY CAMERA | \$0.00 | \$563.87 |
| NORTHSTAR FIREWORKS | | | , <u>.</u> | φο.σσ | φου.σ. |
| 94,045 | 54305 01-5000-6100-41500 | CONTRACTED SERVICES | SANTA VILLAGE FIREWORKS | \$4,000.00 | |
| 94,045 | 54305 01-0000-0200-00325 | HST RECEIVABLE100% | SANTA VILLAGE FIREWORKS | \$520.00 | |
| 94,045 | 54305 01-0000-2020-00000 | ACCOUNTS PAYABLE - GENERAL CONTROL | SANTA VILLAGE FIREWORKS | \$0.00 | \$4,520.00 |
| P M HYDRAULICS *** | | | | • | |
| 93,971 | 54306 01-4500-4230-46395 | 939500 ELGIN SWEEPER | SWEEPER PARTS | \$465.11 | |
| 93,971 | 54306 01-0000-0200-00320 | HST RECEIVABLE (PST 78%, GST 100%) | SWEEPER PARTS | \$51.38 | |
| 93,971 | 54306 01-0000-2020-00000 | ACCOUNTS PAYABLE - GENERAL CONTROL | SWEEPER PARTS | \$0.00 | \$516.49 |
| 93,972 | 54306 01-4500-4230-46392 | 939200 2012 BACKHOE LOADER | PARTS | \$856.71 | |
| 93,972 | 54306 01-4500-4230-46392 | 939200 2012 BACKHOE LOADER | PARTS | \$465.07 | |
| 93,972 | 54306 01-4500-4230-46395 | 939500 ELGIN SWEEPER | PARTS | \$32.97 | |
| 93,972 | 54306 01-0000-0200-00320 | HST RECEIVABLE (PST 78%, GST 100%) | PARTS | \$94.63 | |
| 93,972 | 54306 01-0000-0200-00320 | HST RECEIVABLE (PST 78%, GST 100%) | PARTS | \$51.37 | |
| 93,972 | 54306 01-0000-0200-00320 | HST RECEIVABLE (PST 78%, GST 100%) | PARTS | \$3.64 | |
| 93,972 | 54306 01-0000-2020-00000 | ACCOUNTS PAYABLE - GENERAL CONTROL | PARTS | \$0.00 | \$1,504.39 |
| POLAR PIN | | | | | |
| 93,955 | 54307 01-3000-4000-40290 | UNIFORMS & CLOTHING | FIRE DEPT ID BADGE | \$139.41 | |
| 93,955 | 54307 01-0000-0200-00320 | HST RECEIVABLE (PST 78%, GST 100%) | FIRE DEPT ID BADGE | \$15.40 | |
| 93,955 | 54307 01-0000-2020-00000 | ACCOUNTS PAYABLE - GENERAL CONTROL | FIRE DEPT ID BADGE | \$0.00 | \$154.81 |
| PRECISION CURB CUTTIN | G LTD. | | | | |
| 94,018 | 54308 01-0000-0250-61875 | GC19562-161 WHITING-CCUT | OCT CURB CUT | \$121.04 | |
| 94,018 | 54308 01-0000-0250-61876 | GC19-563-212 CHERRY-CCUT | OCT CURB CUT | \$66.14 | |
| 94,018 | 54308 01-0000-0250-61890 | GC19-577-178 MARGARET-CCUT | OCT CURB CUT | \$79.37 | |
| 94,018 | 54308 01-0000-0250-61853 | GC19-540-146 CULLODEN-CCUT | OCT CURB CUT | \$694.51 | |
| 94,018 | 54308 01-0000-0250-61854 | GC19-541-202 WHITING-CCUT | OCT CURB CUT | \$201.74 | |
| 94,018 | 54308 01-0000-0200-00320 | HST RECEIVABLE (PST 78%, GST 100%) | OCT CURB CUT | \$13.37 | |
| 94,018 | 54308 01-0000-0200-00320 | HST RECEIVABLE (PST 78%, GST 100%) | OCT CURB CUT | \$7.31 | |
| 94,018 | 54308 01-0000-0200-00320 | HST RECEIVABLE (PST 78%, GST 100%) | OCT CURB CUT | \$8.77 | |
| 94,018 | 54308 01-0000-0200-00320 | HST RECEIVABLE (PST 78%, GST 100%) | OCT CURB CUT | \$76.72 | |

PURCHASED FROM VENDORS LOCATED IN INGERSOLL \$

| VENDO | R/VOUCHER# | CHEQUE# A | ACCOUNT | ACCOUNT DESCRIPTION | TRANSAG | CTION DESCRIPTION DEBITS | <u>CREDITS</u> |
|---------|----------------|--------------|--------------|------------------------------------|----------------|---------------------------|----------------|
| | 94,018 | 54308 01-000 | 0-0200-00320 | HST RECEIVABLE (PST 78%, GST 100%) | OCT CURB CUT | \$22.2 | 28 |
| | 94,018 | 54308 01-000 | 0-2020-00000 | ACCOUNTS PAYABLE - GENERAL CONTROL | OCT CURB CUT | \$0.0 | 00 \$1,291.25 |
| SOCIABL | LE CONNECT ENG | AGE INSPIR | | | | | |
| | 93,924 | 54309 40-800 | 0-6900-41000 | ADVERTISING | BIA AD | \$864.9 | 96 |
| | 93,924 | 54309 01-000 | 0-0200-00320 | HST RECEIVABLE (PST 78%, GST 100%) | BIA AD | \$95.5 | 54 |
| | 93,924 | 54309 01-000 | 0-2020-00000 | ACCOUNTS PAYABLE - GENERAL CONTROL | BIA AD | \$0.0 | 960.50 |
| STRONG | NENNIGER LAW | PROFESSION | | | | | |
| | 93,963 | 54310 01-090 | 0-4000-40710 | LEGAL FEES | 2ND UNIT LEGIS | SLATION \$1,780.8 | 80 |
| | 93,963 | 54310 01-000 | 0-0200-00320 | HST RECEIVABLE (PST 78%, GST 100%) | 2ND UNIT LEGIS | SLATION \$196.7 | |
| | 93,963 | 54310 01-000 | 0-2020-00000 | ACCOUNTS PAYABLE - GENERAL CONTROL | 2ND UNIT LEGIS | SLATION \$0.0 | 00 \$1,977.50 |
| | 93,964 | 54310 01-340 | 0-4000-40710 | LEGAL FEES | LEGAL FEES | \$508.8 | 80 |
| | 93,964 | 54310 01-000 | 0-0200-00320 | HST RECEIVABLE (PST 78%, GST 100%) | LEGAL FEES | \$56.2 | 20 |
| | 93,964 | 54310 01-000 | 0-2020-00000 | ACCOUNTS PAYABLE - GENERAL CONTROL | LEGAL FEES | \$0.0 | 00 \$565.00 |
| | 93,965 | 54310 01-090 | 0-4000-40710 | LEGAL FEES | SIDEWLK PLOW | CONTRACT \$424.8 | 35 |
| | 93,965 | 54310 01-000 | 0-0200-00320 | HST RECEIVABLE (PST 78%, GST 100%) | SIDEWLK PLOW | CONTRACT \$46.9 | |
| | 93,965 | 54310 01-000 | 0-2020-00000 | ACCOUNTS PAYABLE - GENERAL CONTROL | SIDEWLK PLOW | CONTRACT \$0.0 | 00 \$471.78 |
| | 93,966 | 54310 01-340 | 0-4000-40710 | LEGAL FEES | COUNTY GRIND | ER PUMP POLICY \$686.8 | 88 |
| | 93,966 | 54310 01-000 | 0-0200-00320 | HST RECEIVABLE (PST 78%, GST 100%) | COUNTY GRIND | ER PUMP POLICY \$75.8 | 37 |
| | 93,966 | 54310 01-000 | 0-2020-00000 | ACCOUNTS PAYABLE - GENERAL CONTROL | COUNTY GRIND | ER PUMP POLICY \$0.0 | 00 \$762.75 |
| | 93,967 | 54310 01-340 | 0-4000-40710 | LEGAL FEES | LEGAL FEES | \$1,080.6 | 69 |
| | 93,967 | 54310 01-000 | 0-0200-00320 | HST RECEIVABLE (PST 78%, GST 100%) | LEGAL FEES | \$119.3 | 37 |
| | 93,967 | 54310 01-000 | 0-2020-00000 | ACCOUNTS PAYABLE - GENERAL CONTROL | LEGAL FEES | \$0.0 | 00 \$1,200.06 |
| | 93,968 | 54310 01-090 | 0-4000-40710 | LEGAL FEES | PIN 00148-0056 | \$381.6 | 60 |
| | 93,968 | 54310 01-000 | 0-0200-00320 | HST RECEIVABLE (PST 78%, GST 100%) | PIN 00148-0056 | \$42.1 | .5 |
| | 93,968 | 54310 01-000 | 0-2020-00000 | ACCOUNTS PAYABLE - GENERAL CONTROL | PIN 00148-0056 | \$0.0 | 00 \$423.75 |
| | 93,969 | 54310 01-090 | 0-4000-40710 | LEGAL FEES | FRONT-END PRO | OVISIONS \$1,780.8 | 30 |
| | 93,969 | 54310 01-000 | 0-0200-00320 | HST RECEIVABLE (PST 78%, GST 100%) | FRONT-END PRO | OVISIONS \$196.7 | 70 |
| | 93,969 | 54310 01-000 | 0-2020-00000 | ACCOUNTS PAYABLE - GENERAL CONTROL | FRONT-END PRO | OVISIONS \$0.0 | 00 \$1,977.50 |
| TARGET | SPECIALTY PROD | UCTS | | | | | |
| | 94,051 | 54311 01-500 | 0-6050-41740 | LAND MAINTENANCE & IMPROVEMENTS | SPORTS FIELDS | FERTILIZER \$862.6 | 60 |
| | 94,051 | 54311 01-500 | 0-6030-41740 | LAND MAINT & IMPROVEMENTS | SPORTS FIELDS | FERTILIZER \$862.6 | 60 |
| | 94,051 | 54311 01-000 | 0-0200-00325 | HST RECEIVABLE100% | SPORTS FIELDS | FERTILIZER \$112.1 | .4 |
| | 94,051 | 54311 01-000 | 0-0200-00325 | HST RECEIVABLE100% | SPORTS FIELDS | FERTILIZER \$112.1 | .4 |
| | 94,051 | 54311 01-000 | 0-2020-00000 | ACCOUNTS PAYABLE - GENERAL CONTROL | SPORTS FIELDS | FERTILIZER \$0.0 | 00 \$1,949.48 |
| TOWN R | RESIDENT | | | | | | |
| | 94,056 | 54312 01-500 | 0-6050-41740 | LAND MAINTENANCE & IMPROVEMENTS | REIMBURSE-SO | LAR COVER REPLACE \$189.6 | 53 |
| | 94,056 | 54312 01-000 | 0-2020-00000 | ACCOUNTS PAYABLE - GENERAL CONTROL | REIMBURSE-SO | LAR COVER REPLACE \$0.0 | 00 \$189.63 |
| TOWN P | PROPERTY OWNER | ₹ | | | | | |
| | 94,032 | 54313 01-000 | 0-0090-99910 | TAXES - CLEARING | REFUND OVERP | AID TAXES \$2,378.0 | 00 |
| | 94,032 | 54313 01-000 | 0-2020-00000 | ACCOUNTS PAYABLE - GENERAL CONTROL | REFUND OVERP | AID TAXES \$0.0 | 90 \$2,378.00 |
| | | | | | | | |

PURCHASED FROM VENDORS LOCATED IN INGERSOLL \$

| | R/VOUCHER# | CHEQUE # ACCOUNT | ACCOUNT DESCRIPTION | TRANSACTION DESCRIPTION | <u>DEBITS</u> | <u>CREDITS</u> |
|----------|------------------|--------------------------|------------------------------------|------------------------------|---------------|----------------|
| JOE WEB | BB HOME IMPRO | | | | | |
| | 94,039 | 54314 01-5100-6070-41530 | EQUIP REPAIRS & MAINT | BABY CHANGE STATION | \$225.00 | |
| | 94,039 | 54314 01-0000-0200-00325 | HST RECEIVABLE100% | BABY CHANGE STATION | \$29.25 | |
| | 94,039 | 54314 01-0000-2020-00000 | ACCOUNTS PAYABLE - GENERAL CONTROL | BABY CHANGE STATION | \$0.00 | \$254.25 |
| WHOLE | TIRE SERVICE LTD | | | | | |
| | 93,920 | 54315 01-3400-4000-41510 | VEHICLE REPAIR | BLDG TRUCK TIRE REPAIR | \$30.53 | |
| | 93,920 | 54315 01-0000-0200-00320 | HST RECEIVABLE (PST 78%, GST 100%) | BLDG TRUCK TIRE REPAIR | \$3.37 | |
| | 93,920 | 54315 01-0000-2020-00000 | ACCOUNTS PAYABLE - GENERAL CONTROL | BLDG TRUCK TIRE REPAIR | \$0.00 | \$33.90 |
| PUPPET : | | | | | | |
| | 94,040 | 54316 01-5000-6100-41500 | | SANTA VILLAGE PUPPET-DEPOSIT | \$200.00 | |
| | 94,040 | 54316 01-0000-2020-00000 | ACCOUNTS PAYABLE - GENERAL CONTROL | SANTA VILLAGE PUPPET-DEPOSIT | \$0.00 | \$200.00 |
| | 94,041 | 54316 01-5000-6100-41500 | CONTRACTED SERVICES | SANTA VILLAGE PUPPET-FINAL | \$500.00 | |
| | 94,041 | 54316 01-0000-0200-00325 | HST RECEIVABLE100% | SANTA VILLAGE PUPPET-FINAL | \$91.00 | |
| | 94,041 | 54316 01-0000-2020-00000 | ACCOUNTS PAYABLE - GENERAL CONTROL | SANTA VILLAGE PUPPET-FINAL | \$0.00 | \$591.00 |
| ALEXANI | DRA HOSPITAL FO | DUNDATION | | | | |
| | 94,166 | 54317 30-9210-4000-98900 | TRANSFER TO REVENUE FUND | 2017-2018 INTEREST | \$206.35 | |
| | 94,166 | 54317 01-0100-4000-01930 | TRSFS FRM OWN FUNDS - TRUST FUNDS | 2017-2018 INTEREST | \$0.00 | \$206.35 |
| | 94,166 | 54317 01-1000-4000-41160 | HONOURS & AWARDS | 2017-2018 INTEREST | \$206.35 | |
| | 94,166 | 54317 01-0000-2020-00000 | ACCOUNTS PAYABLE - GENERAL CONTROL | 2017-2018 INTEREST | \$0.00 | \$206.35 |
| ARMOR | PRO AUDIO | | | | | |
| | 94,181 | 54318 01-5000-6110-40420 | PROGRAM SUPPLIES | SPEAKERS | \$55.00 | |
| | 94,181 | 54318 01-0000-0200-00325 | HST RECEIVABLE100% | SPEAKERS | \$7.15 | |
| | 94,181 | 54318 01-0000-2020-00000 | ACCOUNTS PAYABLE - GENERAL CONTROL | SPEAKERS | \$0.00 | \$62.15 |
| TOWN R | ESIDENT | | | | | |
| | 94,224 | 54319 01-0000-2000-00755 | BUILDING PERMITS - DEPOSIT | DAMDP REFUND 2017-156 | \$1,000.00 | |
| | 94,224 | 54319 01-0000-2020-00000 | ACCOUNTS PAYABLE - GENERAL CONTROL | DAMDP REFUND 2017-156 | \$0.00 | \$1,000.00 |
| MRS. CLA | AUS & MR. SANTA | 4 | | | | |
| | 94,171 | 54320 01-5000-6100-41500 | CONTRACTED SERVICES | SANTA VILLAGE SANTA | \$725.00 | |
| | 94,171 | 54320 01-0000-2020-00000 | ACCOUNTS PAYABLE - GENERAL CONTROL | SANTA VILLAGE SANTA | \$0.00 | \$725.00 |
| CANADIA | AN TIRE ASSOCIA | TE STORE | | | | |
| | 94,125 | 54321 01-5200-4100-41530 | EQUIP REPAIRS & MAINT | LED BULBS | \$22.13 | |
| | 94,125 | 54321 01-0000-0200-00325 | HST RECEIVABLE100% | LED BULBS | \$2.88 | |
| | 94,125 | 54321 01-0000-2020-00000 | ACCOUNTS PAYABLE - GENERAL CONTROL | LED BULBS | \$0.00 | \$25.01 |
| | 94,126 | 54321 01-5200-4100-41530 | EQUIP REPAIRS & MAINT | BATTERIES | \$14.39 | |
| | 94,126 | 54321 01-0000-0200-00325 | HST RECEIVABLE100% | BATTERIES | \$1.87 | |
| | 94,126 | 54321 01-0000-2020-00000 | ACCOUNTS PAYABLE - GENERAL CONTROL | BATTERIES | \$0.00 | \$16.26 |
| | 94,127 | 54321 01-5000-6020-41530 | EQUIPMENT REPAIRS & MAINTENANCE | PAIL | \$10.99 | |
| | 94,127 | 54321 01-0000-0200-00325 | HST RECEIVABLE100% | PAIL | \$1.43 | |
| | 94,127 | 54321 01-0000-2020-00000 | ACCOUNTS PAYABLE - GENERAL CONTROL | PAIL | \$0.00 | \$12.42 |
| | 94,128 | 54321 01-5200-4100-41530 | EQUIP REPAIRS & MAINT | SCREW/WASHERS | \$23.76 | |
| | | | | | | |

PURCHASED FROM VENDORS LOCATED IN INGERSOLL \$

| VENDOR/VOUCHER# | CHEQUE # ACCOUNT | ACCOUNT DESCRIPTION | TRANSACTION DESCRIPTION | <u>DEBITS</u> | CREDITS |
|-----------------|--------------------------|------------------------------------|--------------------------------|---------------|---------|
| 94,128 | 54321 01-0000-0200-00325 | HST RECEIVABLE100% | SCREW/WASHERS | \$3.09 | |
| 94,128 | 54321 01-0000-2020-00000 | ACCOUNTS PAYABLE - GENERAL CONTROL | SCREW/WASHERS | \$0.00 | \$26.85 |
| 94,129 | 54321 01-5200-4100-41530 | EQUIP REPAIRS & MAINT | SCREWS | \$19.57 | |
| 94,129 | 54321 01-0000-0200-00325 | HST RECEIVABLE100% | SCREWS | \$2.54 | |
| 94,129 | 54321 01-0000-2020-00000 | ACCOUNTS PAYABLE - GENERAL CONTROL | SCREWS | \$0.00 | \$22.11 |
| 94,130 | 54321 01-5000-6020-41530 | EQUIPMENT REPAIRS & MAINTENANCE | KEYS | \$7.98 | |
| 94,130 | 54321 01-0000-0200-00325 | HST RECEIVABLE100% | KEYS | \$1.04 | |
| 94,130 | 54321 01-0000-2020-00000 | ACCOUNTS PAYABLE - GENERAL CONTROL | KEYS | \$0.00 | \$9.02 |
| 94,131 | 54321 01-5000-6020-41530 | EQUIPMENT REPAIRS & MAINTENANCE | KEYS | \$3.99 | |
| 94,131 | 54321 01-0000-0200-00325 | HST RECEIVABLE100% | KEYS | \$0.52 | |
| 94,131 | 54321 01-0000-2020-00000 | ACCOUNTS PAYABLE - GENERAL CONTROL | KEYS | \$0.00 | \$4.51 |
| 94,132 | 54321 01-5000-6020-41530 | EQUIPMENT REPAIRS & MAINTENANCE | PLUG END | \$7.99 | |
| 94,132 | 54321 01-0000-0200-00325 | HST RECEIVABLE100% | PLUG END | \$1.04 | |
| 94,132 | 54321 01-0000-2020-00000 | ACCOUNTS PAYABLE - GENERAL CONTROL | PLUG END | \$0.00 | \$9.03 |
| 94,133 | 54321 01-5000-6020-41530 | EQUIPMENT REPAIRS & MAINTENANCE | HELMET | \$59.99 | |
| 94,133 | 54321 01-0000-0200-00325 | HST RECEIVABLE100% | HELMET | \$7.80 | |
| 94,133 | 54321 01-0000-2020-00000 | ACCOUNTS PAYABLE - GENERAL CONTROL | HELMET | \$0.00 | \$67.79 |
| 94,134 | 54321 01-5000-6020-41530 | EQUIPMENT REPAIRS & MAINTENANCE | KEYS | \$7.98 | |
| 94,134 | 54321 01-0000-0200-00325 | HST RECEIVABLE100% | KEYS | \$1.04 | |
| 94,134 | 54321 01-0000-2020-00000 | ACCOUNTS PAYABLE - GENERAL CONTROL | KEYS | \$0.00 | \$9.02 |
| 94,135 | 54321 01-5100-4100-41530 | EQUIP REPAIRS & MAINT | GLUE | \$14.99 | |
| 94,135 | 54321 01-0000-0200-00325 | HST RECEIVABLE100% | GLUE | \$1.95 | |
| 94,135 | 54321 01-0000-2020-00000 | ACCOUNTS PAYABLE - GENERAL CONTROL | GLUE | \$0.00 | \$16.94 |
| 94,136 | 54321 01-5200-4100-40270 | NEW EQUIPMENT | KEYS | \$37.96 | |
| 94,136 | 54321 01-0000-0200-00325 | HST RECEIVABLE100% | KEYS | \$4.93 | |
| 94,136 | 54321 01-0000-2020-00000 | ACCOUNTS PAYABLE - GENERAL CONTROL | KEYS | \$0.00 | \$42.89 |
| 94,137 | 54321 01-5000-6020-41530 | EQUIPMENT REPAIRS & MAINTENANCE | DOOR REPAIR SUPPLIES | \$18.38 | |
| 94,137 | 54321 01-0000-0200-00325 | HST RECEIVABLE100% | DOOR REPAIR SUPPLIES | \$2.39 | |
| 94,137 | 54321 01-0000-2020-00000 | ACCOUNTS PAYABLE - GENERAL CONTROL | DOOR REPAIR SUPPLIES | \$0.00 | \$20.77 |
| 94,138 | 54321 01-5200-4100-40270 | NEW EQUIPMENT | FUSION EQUIP | \$18.76 | |
| 94,138 | 54321 01-0000-0200-00325 | HST RECEIVABLE100% | FUSION EQUIP | \$2.44 | |
| 94,138 | 54321 01-0000-2020-00000 | ACCOUNTS PAYABLE - GENERAL CONTROL | FUSION EQUIP | \$0.00 | \$21.20 |
| 94,139 | 54321 01-5200-4100-40270 | NEW EQUIPMENT | FUSION EXTERIOR SIGNS PAD LOCK | \$23.37 | |
| 94,139 | 54321 01-0000-0200-00325 | HST RECEIVABLE100% | FUSION EXTERIOR SIGNS PAD LOCK | \$3.04 | |
| 94,139 | 54321 01-0000-2020-00000 | ACCOUNTS PAYABLE - GENERAL CONTROL | FUSION EXTERIOR SIGNS PAD LOCK | \$0.00 | \$26.41 |
| 94,140 | 54321 01-5000-6020-41530 | EQUIPMENT REPAIRS & MAINTENANCE | BULBS+CABLE TIES | \$11.78 | |
| 94,140 | 54321 01-0000-0200-00325 | HST RECEIVABLE100% | BULBS+CABLE TIES | \$1.53 | |
| 94,140 | 54321 01-0000-2020-00000 | ACCOUNTS PAYABLE - GENERAL CONTROL | BULBS+CABLE TIES | \$0.00 | \$13.31 |
| 94,141 | 54321 01-5000-6020-41530 | EQUIPMENT REPAIRS & MAINTENANCE | BATTERIES | \$15.99 | |
| 94,141 | 54321 01-0000-0200-00325 | 5 HST RECEIVABLE100% | BATTERIES | \$2.08 | |

PURCHASED FROM VENDORS LOCATED IN INGERSOLL \$

| VENDOR/VOUCHER# | CHEQUE # ACCOUNT | ACCOUNT DESCRIPTION | TRANSACTION DESCRIPTION | DEBITS | CREDITS |
|------------------------|-------------------------|---|-----------------------------|---------------|-------------|
| 94,141 | 54321 01-0000-2020-0000 | 0 ACCOUNTS PAYABLE - GENERAL CONTROL | BATTERIES | \$0.00 | \$18.07 |
| 94,142 | 54321 01-5000-6020-4153 | 0 EQUIPMENT REPAIRS & MAINTENANCE | TOILET FLUSH LEVER | \$6.99 | |
| 94,142 | 54321 01-0000-0200-0032 | 5 HST RECEIVABLE100% | TOILET FLUSH LEVER | \$0.91 | |
| 94,142 | 54321 01-0000-2020-0000 | 0 ACCOUNTS PAYABLE - GENERAL CONTROL | TOILET FLUSH LEVER | \$0.00 | \$7.90 |
| 94,143 | 54321 01-5000-6020-4153 | 0 EQUIPMENT REPAIRS & MAINTENANCE | ARENA TOILET REPAIR | \$15.58 | |
| 94,143 | 54321 01-0000-0200-0032 | 5 HST RECEIVABLE100% | ARENA TOILET REPAIR | \$2.03 | |
| 94,143 | 54321 01-0000-2020-0000 | 0 ACCOUNTS PAYABLE - GENERAL CONTROL | ARENA TOILET REPAIR | \$0.00 | \$17.61 |
| 94,144 | 54321 01-5000-6020-4153 | 0 EQUIPMENT REPAIRS & MAINTENANCE | DUST MASKS | \$14.97 | |
| 94,144 | 54321 01-0000-0200-0032 | 5 HST RECEIVABLE100% | DUST MASKS | \$1.95 | |
| 94,144 | 54321 01-0000-2020-0000 | 0 ACCOUNTS PAYABLE - GENERAL CONTROL | DUST MASKS | \$0.00 | \$16.92 |
| 94,145 | 54321 01-5000-6020-4170 | 0 BLDG REPAIRS & MAINT | DOOR REPAIRS | \$14.99 | |
| 94,145 | 54321 01-0000-0200-0032 | 5 HST RECEIVABLE100% | DOOR REPAIRS | \$1.95 | |
| 94,145 | 54321 01-0000-2020-0000 | 0 ACCOUNTS PAYABLE - GENERAL CONTROL | DOOR REPAIRS | \$0.00 | \$16.94 |
| 94,146 | 54321 01-5000-6050-4172 | 0 HORTICULTURAL SUPPLIES | HEDGE SHEARS | \$39.99 | |
| 94,146 | 54321 01-0000-0200-0032 | 5 HST RECEIVABLE100% | HEDGE SHEARS | \$5.20 | |
| 94,146 | 54321 01-0000-2020-0000 | 0 ACCOUNTS PAYABLE - GENERAL CONTROL | HEDGE SHEARS | \$0.00 | \$45.19 |
| 94,147 | 54321 01-5200-4100-4170 | 0 BLDG REPAIRS AND MAINT | FUSION BLDG REPAIRS | \$18.18 | |
| 94,147 | 54321 01-0000-0200-0032 | 5 HST RECEIVABLE100% | FUSION BLDG REPAIRS | \$2.36 | |
| 94,147 | 54321 01-0000-2020-0000 | 0 ACCOUNTS PAYABLE - GENERAL CONTROL | FUSION BLDG REPAIRS | \$0.00 | \$20.54 |
| 94,148 | 54321 01-5000-6050-4172 | 0 HORTICULTURAL SUPPLIES | POLE PRUNER | \$64.99 | |
| 94,148 | 54321 01-0000-0200-0032 | 5 HST RECEIVABLE100% | POLE PRUNER | \$8.45 | |
| 94,148 | 54321 01-0000-2020-0000 | 0 ACCOUNTS PAYABLE - GENERAL CONTROL | POLE PRUNER | \$0.00 | \$73.44 |
| 94,149 | 54321 01-5000-6110-4042 | 0 PROGRAM SUPPLIES | STRING LIGHTS | \$169.90 | |
| 94,149 | 54321 01-0000-0200-0032 | 5 HST RECEIVABLE100% | STRING LIGHTS | \$22.09 | |
| 94,149 | 54321 01-0000-2020-0000 | 0 ACCOUNTS PAYABLE - GENERAL CONTROL | STRING LIGHTS | \$0.00 | \$191.99 |
| COMPASS MINERALS | | | | | |
| 94,214 | 54322 01-4500-4221-8000 | 0 MATERIALS-SIDEWALK, SNOW, SALT, SAND | THAWROX TREATED SALT | \$4,338.25 | |
| 94,214 | 54322 01-0000-0200-0032 | 0 HST RECEIVABLE (PST 78%, GST 100%) | THAWROX TREATED SALT | \$479.18 | |
| 94,214 | 54322 01-0000-2020-0000 | 0 ACCOUNTS PAYABLE - GENERAL CONTROL | THAWROX TREATED SALT | \$0.00 | \$4,817.43 |
| 94,215 | 54322 01-4500-4150-8000 | 0 MATERIALS-WINTER CONTROL, PLOWING, SANDING, | ROAD SALT | \$9,681.59 | |
| 94,215 | 54322 01-0000-0200-0032 | 0 HST RECEIVABLE (PST 78%, GST 100%) | ROAD SALT | \$1,069.38 | |
| 94,215 | 54322 01-0000-2020-0000 | 0 ACCOUNTS PAYABLE - GENERAL CONTROL | ROAD SALT | \$0.00 | \$10,750.97 |
| 94,216 | 54322 01-4500-4150-8000 | 0 MATERIALS-WINTER CONTROL, PLOWING, SANDING, | ROAD SALT | \$3,070.99 | |
| 94,216 | 54322 01-0000-0200-0032 | 0 HST RECEIVABLE (PST 78%, GST 100%) | ROAD SALT | \$339.20 | |
| 94,216 | 54322 01-0000-2020-0000 | 0 ACCOUNTS PAYABLE - GENERAL CONTROL | ROAD SALT | \$0.00 | \$3,410.19 |
| DIRECTOR OF FAMILY RES | SPONSIBIL | | | | |
| 94,114 | 54323 01-0000-2100-0071 | 8 FAMILY SERVICES | FAMILY SUPPORT CASE 1005697 | \$1,994.00 | |
| 94,114 | 54323 01-0000-2020-0000 | 0 ACCOUNTS PAYABLE - GENERAL CONTROL | FAMILY SUPPORT CASE 1005697 | \$0.00 | \$1,994.00 |
| FLORAL OCCASIONS *** | | | | | |
| 94,085 | 54324 40-8000-6900-4057 | 0 MIDNIGHT MADNESS | SHOP INGERSOLL POLE | \$30.53 | |

PURCHASED FROM VENDORS LOCATED IN INGERSOLL \$

| VENDOR/VOUCHER# | CHEQUE # ACCOUNT | ACCOUNT DESCRIPTION | TRANSACTION DESCRIPTION | DEBITS | <u>CREDITS</u> |
|-------------------------|--------------------------|------------------------------------|---------------------------|---------------|----------------|
| 94,085 | 54324 01-0000-0200-00320 | HST RECEIVABLE (PST 78%, GST 100%) | SHOP INGERSOLL POLE | \$3.37 | |
| 94,085 | 54324 01-0000-2020-00000 | ACCOUNTS PAYABLE - GENERAL CONTROL | SHOP INGERSOLL POLE | \$0.00 | \$33.90 |
| 94,086 | 54324 40-8000-6950-41430 | STREET DECORATIONS | XMAS URNS | \$3,307.20 | |
| 94,086 | 54324 01-0000-0200-00320 | HST RECEIVABLE (PST 78%, GST 100%) | XMAS URNS | \$365.30 | |
| 94,086 | 54324 01-0000-2020-00000 | ACCOUNTS PAYABLE - GENERAL CONTROL | XMAS URNS | \$0.00 | \$3,672.50 |
| FRONTLINE OUTFITTERS | | | | | |
| 94,106 | 54325 01-3000-4000-40290 | UNIFORMS & CLOTHING | FIRE DEPT UNIFORMS | \$398.78 | |
| 94,106 | 54325 01-0000-0200-00320 | HST RECEIVABLE (PST 78%, GST 100%) | FIRE DEPT UNIFORMS | \$44.04 | |
| 94,106 | 54325 01-0000-2020-00000 | ACCOUNTS PAYABLE - GENERAL CONTROL | FIRE DEPT UNIFORMS | \$0.00 | \$442.82 |
| HANSFORD TREE SERVICE | | | | | |
| 94,182 | 54326 01-5000-6050-41740 | LAND MAINTENANCE & IMPROVEMENTS | TREE REMOVAL | \$250.00 | |
| 94,182 | 54326 01-0000-0200-00325 | HST RECEIVABLE100% | TREE REMOVAL | \$32.50 | |
| 94,182 | 54326 01-0000-2020-00000 | ACCOUNTS PAYABLE - GENERAL CONTROL | TREE REMOVAL | \$0.00 | \$282.50 |
| TOWN RESIDENT | | | | | |
| 94,221 | 54327 01-0000-2000-00755 | BUILDING PERMITS - DEPOSIT | DAMDP REFUND 2019-0162 | \$1,000.00 | |
| 94,221 | 54327 01-0000-2020-00000 | ACCOUNTS PAYABLE - GENERAL CONTROL | DAMDP REFUND 2019-0162 | \$0.00 | \$1,000.00 |
| 94,222 | 54327 01-3400-4000-01135 | COMM - BUILDING PERMITS | CON BLDG PERMIT 2018-153 | \$3,000.00 | |
| 94,222 | 54327 01-0000-2020-00000 | ACCOUNTS PAYABLE - GENERAL CONTROL | CON BLDG PERMIT 2018-153 | \$0.00 | \$3,000.00 |
| TOWN RESIDENT | | | | | |
| 94,223 | 54328 01-0000-2000-00755 | BUILDING PERMITS - DEPOSIT | DAMDP REFUND 2019-78 | \$1,000.00 | |
| 94,223 | 54328 01-0000-2020-00000 | ACCOUNTS PAYABLE - GENERAL CONTROL | DAMDP REFUND 2019-78 | \$0.00 | \$1,000.00 |
| INGERSOLL GOLF & COUN | TRY CLUB | | | | |
| 94,220 | 54329 01-0900-4000-41030 | STAFF CHRISTMAS PARTY | STAFF XMAS PARTY | \$2,829.01 | |
| 94,220 | 54329 01-0000-0200-00320 | HST RECEIVABLE (PST 78%, GST 100%) | STAFF XMAS PARTY | \$312.48 | |
| 94,220 | 54329 01-0000-2020-00000 | ACCOUNTS PAYABLE - GENERAL CONTROL | STAFF XMAS PARTY | \$0.00 | \$3,141.49 |
| INGERSOLL LADIES SLO PI | ГСН | | | | |
| 94,172 | 54330 01-5000-6050-01285 | BASEBALL REGISTRATION | HYDRO FEES REFUND | \$230.69 | |
| 94,172 | 54330 01-0000-0200-00325 | HST RECEIVABLE100% | HYDRO FEES REFUND | \$29.99 | |
| 94,172 | 54330 01-0000-2020-00000 | ACCOUNTS PAYABLE - GENERAL CONTROL | HYDRO FEES REFUND | \$0.00 | \$260.68 |
| TOWN RESIDENT | | | | | |
| 94,225 | 54331 01-0000-2000-00756 | COND. BLDG. PERMIT - DEPOSIT | CON BLDG PREMIT 2018-146 | \$3,000.00 | |
| 94,225 | 54331 01-0000-2020-00000 | ACCOUNTS PAYABLE - GENERAL CONTROL | CON BLDG PREMIT 2018-146 | \$0.00 | \$3,000.00 |
| TOWN OF LINCOLN | | | | | |
| 94,228 | 54332 01-6200-4000-40270 | NEW EQUIPMENT | EXHIBIT CASES X 4 | \$400.00 | |
| 94,228 | 54332 01-0000-2020-00000 | ACCOUNTS PAYABLE - GENERAL CONTROL | EXHIBIT CASES X 4 | \$0.00 | \$400.00 |
| LPL PLUMBING | | | | | |
| 94,107 | 54333 01-3000-4100-41700 | BLDG REPAIRS & MAINTENANCE | FIRE DEPT PLUMBING REPAIR | \$97.18 | |
| 94,107 | 54333 01-0000-0200-00320 | HST RECEIVABLE (PST 78%, GST 100%) | FIRE DEPT PLUMBING REPAIR | \$10.74 | |
| 94,107 | 54333 01-0000-2020-00000 | ACCOUNTS PAYABLE - GENERAL CONTROL | FIRE DEPT PLUMBING REPAIR | \$0.00 | \$107.92 |
| 94,190 | 54333 01-5000-6050-41700 | BLDG REPAIRS AND MAINT | PARK SHOP LUNCH ROOM SINK | \$514.85 | |

PURCHASED FROM VENDORS LOCATED IN INGERSOLL \$

| VENDOR/VOUCHER# | CHEQUE # ACCOUNT | ACCOUNT DESCRIPTION | TRANSACTION DESCRIPTION | DEBITS | CREDITS |
|-----------------|--------------------------|---|---------------------------|---------------|------------|
| 94,190 | 54333 01-0000-0200-00325 | HST RECEIVABLE100% | PARK SHOP LUNCH ROOM SINK | \$66.93 | |
| 94,190 | 54333 01-0000-2020-00000 | ACCOUNTS PAYABLE - GENERAL CONTROL | PARK SHOP LUNCH ROOM SINK | \$0.00 | \$581.78 |
| 94,199 | 54333 01-5100-4100-41700 | BLDG REPAIRS AND MAINT | VPCC BOILER REPAIR | \$491.30 | |
| 94,199 | 54333 01-0000-0200-00325 | HST RECEIVABLE100% | VPCC BOILER REPAIR | \$63.87 | |
| 94,199 | 54333 01-0000-2020-00000 | ACCOUNTS PAYABLE - GENERAL CONTROL | VPCC BOILER REPAIR | \$0.00 | \$555.17 |
| 94,200 | 54333 01-5200-4100-41700 | BLDG REPAIRS AND MAINT | FUSION WASHROOM REPAIR | \$439.58 | |
| 94,200 | 54333 01-0000-0200-00325 | HST RECEIVABLE100% | FUSION WASHROOM REPAIR | \$57.15 | |
| 94,200 | 54333 01-0000-2020-00000 | ACCOUNTS PAYABLE - GENERAL CONTROL | FUSION WASHROOM REPAIR | \$0.00 | \$496.73 |
| 94,201 | 54333 01-5000-6020-41700 | BLDG REPAIRS & MAINT | ARENA BOILER REPAIR | \$331.91 | |
| 94,201 | 54333 01-0000-0200-00325 | HST RECEIVABLE100% | ARENA BOILER REPAIR | \$43.15 | |
| 94,201 | 54333 01-0000-2020-00000 | ACCOUNTS PAYABLE - GENERAL CONTROL | ARENA BOILER REPAIR | \$0.00 | \$375.06 |
| 94,202 | 54333 01-5000-6040-41700 | BLDG REPAIRS & MAINT | SR CENTRE TOILER REPLACE | \$1,256.64 | |
| 94,202 | 54333 01-0000-0200-00325 | HST RECEIVABLE100% | SR CENTRE TOILER REPLACE | \$163.37 | |
| 94,202 | 54333 01-0000-2020-00000 | ACCOUNTS PAYABLE - GENERAL CONTROL | SR CENTRE TOILER REPLACE | \$0.00 | \$1,420.01 |
| MCKIM HARDWARE | | | | | |
| 94,089 | 54334 01-5000-6050-41700 | BLDG REPAIRS AND MAINT | ANTIFREEZE | \$35.92 | |
| 94,089 | 54334 01-0000-0200-00325 | HST RECEIVABLE100% | ANTIFREEZE | \$4.67 | |
| 94,089 | 54334 01-0000-2020-00000 | ACCOUNTS PAYABLE - GENERAL CONTROL | ANTIFREEZE | \$0.00 | \$40.59 |
| 94,090 | 54334 01-5000-6110-40420 | PROGRAM SUPPLIES | ELECTRICAL TAPE | \$21.94 | |
| 94,090 | 54334 01-0000-0200-00325 | HST RECEIVABLE100% | ELECTRICAL TAPE | \$2.85 | |
| 94,090 | 54334 01-0000-2020-00000 | ACCOUNTS PAYABLE - GENERAL CONTROL | ELECTRICAL TAPE | \$0.00 | \$24.79 |
| 94,091 | 54334 01-3000-4100-40210 | JANITORIAL SUPPLIES | CLEANING SUPPLIES | \$7.60 | |
| 94,091 | 54334 01-0000-0200-00320 | HST RECEIVABLE (PST 78%, GST 100%) | CLEANING SUPPLIES | \$0.84 | |
| 94,091 | 54334 01-0000-2020-00000 | ACCOUNTS PAYABLE - GENERAL CONTROL | CLEANING SUPPLIES | \$0.00 | \$8.44 |
| 94,092 | 54334 01-3000-4000-41530 | EQUIP REPAIRS & MAINTENANCE | FIRE DEPT EQUIP REPAIR | \$46.41 | |
| 94,092 | 54334 01-0000-0200-00320 | HST RECEIVABLE (PST 78%, GST 100%) | FIRE DEPT EQUIP REPAIR | \$5.13 | |
| 94,092 | 54334 01-0000-2020-00000 | ACCOUNTS PAYABLE - GENERAL CONTROL | FIRE DEPT EQUIP REPAIR | \$0.00 | \$51.54 |
| 94,093 | 54334 01-3000-4000-42900 | MISCELLANEOUS EXPENSE | FIRE DEPT MISC REPAIRS | \$14.87 | |
| 94,093 | 54334 01-0000-0200-00320 | HST RECEIVABLE (PST 78%, GST 100%) | FIRE DEPT MISC REPAIRS | \$1.64 | |
| 94,093 | 54334 01-0000-2020-00000 | ACCOUNTS PAYABLE - GENERAL CONTROL | FIRE DEPT MISC REPAIRS | \$0.00 | \$16.51 |
| 94,094 | 54334 01-4500-4130-80000 | MATERIALS-HARDTOP MAINT, PATCHING & SPRAYIN | SCREWS | \$13.83 | |
| 94,094 | 54334 01-0000-0200-00320 | HST RECEIVABLE (PST 78%, GST 100%) | SCREWS | \$1.53 | |
| 94,094 | 54334 01-0000-2020-00000 | ACCOUNTS PAYABLE - GENERAL CONTROL | SCREWS | \$0.00 | \$15.36 |
| 94,095 | 54334 01-4500-4000-41650 | SMALL TOOLS & SAFETY EQUIP | EXTENSION CORDS | \$103.77 | |
| 94,095 | 54334 01-0000-0200-00320 | HST RECEIVABLE (PST 78%, GST 100%) | EXTENSION CORDS | \$11.47 | |
| 94,095 | 54334 01-0000-2020-00000 | ACCOUNTS PAYABLE - GENERAL CONTROL | EXTENSION CORDS | \$0.00 | \$115.24 |
| 94,096 | 54334 01-4500-4130-80000 | MATERIALS-HARDTOP MAINT, PATCHING & SPRAYIN | SCREWS | \$7.70 | |
| 94,096 | 54334 01-0000-0200-00320 | HST RECEIVABLE (PST 78%, GST 100%) | SCREWS | \$0.85 | |
| 94,096 | 54334 01-0000-2020-00000 | ACCOUNTS PAYABLE - GENERAL CONTROL | SCREWS | \$0.00 | \$8.55 |
| 94,097 | 54334 01-4500-4000-41650 | SMALL TOOLS & SAFETY EQUIP | BELTS | \$12.18 | |

PURCHASED FROM VENDORS LOCATED IN INGERSOLL \$

| VENDOR/VOUCHER# | CHEQUE # ACCOUNT | ACCOUNT DESCRIPTION | TRANSACTION DESCRIPTION | <u>DEBITS</u> | <u>CREDITS</u> |
|-------------------------|--------------------------|---|-------------------------|---------------|----------------|
| 94,097 | 54334 01-0000-0200-00320 | HST RECEIVABLE (PST 78%, GST 100%) | BELTS | \$1.35 | |
| 94,097 | 54334 01-0000-2020-00000 | ACCOUNTS PAYABLE - GENERAL CONTROL | BELTS | \$0.00 | \$13.53 |
| 94,098 | 54334 01-4500-4123-80000 | MATERIALS-ROADSIDE MAINT, CATCHBASINS | PAINT MIXER | \$18.31 | |
| 94,098 | 54334 01-0000-0200-00320 | HST RECEIVABLE (PST 78%, GST 100%) | PAINT MIXER | \$2.02 | |
| 94,098 | 54334 01-0000-2020-00000 | ACCOUNTS PAYABLE - GENERAL CONTROL | PAINT MIXER | \$0.00 | \$20.33 |
| 94,099 | 54334 01-4500-5012-80000 | MATERIALS - DEBRIS & LITTER PICK UP | GARBAGE BAGS | \$213.63 | |
| 94,099 | 54334 01-0000-0200-00320 | HST RECEIVABLE (PST 78%, GST 100%) | GARBAGE BAGS | \$23.60 | |
| 94,099 | 54334 01-0000-2020-00000 | ACCOUNTS PAYABLE - GENERAL CONTROL | GARBAGE BAGS | \$0.00 | \$237.23 |
| 94,100 | 54334 01-4500-5013-80000 | MATERIALS - LEAF COLLECTION | SEALANT | \$15.55 | |
| 94,100 | 54334 01-0000-0200-00320 | HST RECEIVABLE (PST 78%, GST 100%) | SEALANT | \$1.72 | |
| 94,100 | 54334 01-0000-2020-00000 | ACCOUNTS PAYABLE - GENERAL CONTROL | SEALANT | \$0.00 | \$17.27 |
| 94,101 | 54334 01-4500-4130-80000 | MATERIALS-HARDTOP MAINT, PATCHING & SPRAYIN | GARDEN SPRAY | \$23.34 | |
| 94,101 | 54334 01-0000-0200-00320 | HST RECEIVABLE (PST 78%, GST 100%) | GARDEN SPRAY | \$2.58 | |
| 94,101 | 54334 01-0000-2020-00000 | ACCOUNTS PAYABLE - GENERAL CONTROL | GARDEN SPRAY | \$0.00 | \$25.92 |
| 94,102 | 54334 01-2000-4025-41700 | BLDG REPAIRS & MAINT | CABLE TIES | \$3.83 | |
| 94,102 | 54334 01-4500-4100-41700 | BLDG REPAIRS & MAINTENANCE | CABLE TIES | \$5.03 | |
| 94,102 | 54334 01-0000-0200-00320 | HST RECEIVABLE (PST 78%, GST 100%) | CABLE TIES | \$0.42 | |
| 94,102 | 54334 01-0000-0200-00320 | HST RECEIVABLE (PST 78%, GST 100%) | CABLE TIES | \$0.55 | |
| 94,102 | 54334 01-0000-2020-00000 | ACCOUNTS PAYABLE - GENERAL CONTROL | CABLE TIES | \$0.00 | \$9.83 |
| MINISTRY OF FINANCE (OP | P)*** | | | | |
| 94,110 | 54335 01-3200-4000-40450 | OPP CONTRACTED SERVICES | NOV OPP SERVICES | \$200,527.00 | |
| 94,110 | 54335 01-0000-2020-00000 | ACCOUNTS PAYABLE - GENERAL CONTROL | NOV OPP SERVICES | \$0.00 | \$200,527.00 |
| 94,122 | 54335 01-3000-4000-40630 | STAFF TRAINING | PROG REGISTRATION | \$65.00 | |
| 94,122 | 54335 01-0000-2020-00000 | ACCOUNTS PAYABLE - GENERAL CONTROL | PROG REGISTRATION | \$0.00 | \$65.00 |
| MINUTEMAN PRESS | | | | | |
| 94,174 | 54336 01-5000-6100-41000 |) ADVERTISING | SANTA VILLAGE BOOKLETS | \$1,034.55 | |
| 94,174 | 54336 01-0000-0200-00325 | HST RECEIVABLE100% | SANTA VILLAGE BOOKLETS | \$134.49 | |
| 94,174 | 54336 01-0000-2020-00000 | ACCOUNTS PAYABLE - GENERAL CONTROL | SANTA VILLAGE BOOKLETS | \$0.00 | \$1,169.04 |
| FIREFIGHTER REIMBURSEM | ENT | | | | |
| 94,121 | 54337 01-3000-4000-42900 | MISCELLANEOUS EXPENSE | DRIVER LIC MEDICAL TEST | \$110.00 | |
| 94,121 | 54337 01-0000-2020-00000 | ACCOUNTS PAYABLE - GENERAL CONTROL | DRIVER LIC MEDICAL TEST | \$0.00 | \$110.00 |
| NORWICH TOWNSHIP *** | | | | | |
| 94,116 | 54338 01-1000-4000-41500 | CONTRACTED SERVICES | SERVICE LEVEL REVIEW | \$20,000.00 | |
| 94,116 | 54338 01-0000-2020-00000 | ACCOUNTS PAYABLE - GENERAL CONTROL | SERVICE LEVEL REVIEW | \$0.00 | \$20,000.00 |
| ORKIN CANADA CORP. | | | | | |
| 94,229 | 54339 01-6200-4100-41700 | BLDG REPAIRS & MAINTENANCE | OCT PEST CONTROL | \$156.50 | |
| 94,229 | 54339 01-0000-0200-00325 | HST RECEIVABLE100% | OCT PEST CONTROL | \$20.35 | |
| 94,229 | 54339 01-0000-2020-00000 | ACCOUNTS PAYABLE - GENERAL CONTROL | OCT PEST CONTROL | \$0.00 | \$176.85 |
| RESQTECH SYSTEMS INC ** | * | | | | |
| 94,120 | 54340 01-3000-4000-41610 | FIRE FIGHTING EQUIPMENT | AXE | \$122.11 | |

PURCHASED FROM VENDORS LOCATED IN INGERSOLL \$

| VENDOR/VOUCHER # | CHEQUE # ACCOUNT | ACCOUNT DESCRIPTION | TRANSACTION DESCRIPTION | <u>DEBITS</u> | <u>CREDITS</u> |
|------------------------|--------------------------|---|------------------------------|---------------|----------------|
| 94,120 | 54340 01-0000-0200-00320 | HST RECEIVABLE (PST 78%, GST 100%) | AXE | \$13.49 | |
| 94,120 | 54340 01-0000-2020-00000 | ACCOUNTS PAYABLE - GENERAL CONTROL | AXE | \$0.00 | \$135.60 |
| PETTY CASH-VPCC | | | | | |
| 94,115 | 54341 01-5100-6090-40420 | PROGRAM SUPPLIES | PETTY CASH-VPCC | \$178.35 | |
| 94,115 | 54341 01-1000-4000-41160 | HONOURS & AWARDS | PETTY CASH-VPCC | \$39.54 | |
| 94,115 | 54341 01-5100-6070-40270 | NEW EQUIPMENT | PETTY CASH-VPCC | \$12.00 | |
| 94,115 | 54341 01-0000-0200-00325 | HST RECEIVABLE100% | PETTY CASH-VPCC | \$14.79 | |
| 94,115 | 54341 01-0000-0200-00325 | HST RECEIVABLE100% | PETTY CASH-VPCC | \$1.56 | |
| 94,115 | 54341 01-0000-2020-00000 | ACCOUNTS PAYABLE - GENERAL CONTROL | PETTY CASH-VPCC | \$0.00 | \$246.24 |
| STANDARD AXLE CO. LTD. | | | | | |
| 94,206 | 54342 01-4500-4230-46402 | 940200 LEAF MACHINE | LEAF MACHINE PARTS | \$68.18 | |
| 94,206 | 54342 01-0000-0200-00320 | HST RECEIVABLE (PST 78%, GST 100%) | LEAF MACHINE PARTS | \$7.53 | |
| 94,206 | 54342 01-0000-2020-00000 | ACCOUNTS PAYABLE - GENERAL CONTROL | LEAF MACHINE PARTS | \$0.00 | \$75.71 |
| TETRA-CHEM INDUSTRIES | LTD. | | | | |
| 94,217 | 54343 01-4500-4150-80000 | MATERIALS-WINTER CONTROL, PLOWING, SANDING, | WINDSHIELD FLUID | \$422.30 | |
| 94,217 | 54343 01-0000-0200-00320 | HST RECEIVABLE (PST 78%, GST 100%) | WINDSHIELD FLUID | \$46.65 | |
| 94,217 | 54343 01-0000-2020-00000 | ACCOUNTS PAYABLE - GENERAL CONTROL | WINDSHIELD FLUID | \$0.00 | \$468.95 |
| TILLSONBURG FIRE & SAF | ETY EQUI | | | | |
| 94,118 | 54344 01-3000-4000-42900 | MISCELLANEOUS EXPENSE | FIRE EXTINGUISHER INSPECT | \$138.85 | |
| 94,118 | 54344 01-0000-0200-00320 | HST RECEIVABLE (PST 78%, GST 100%) | FIRE EXTINGUISHER INSPECT | \$15.34 | |
| 94,118 | 54344 01-0000-2020-00000 | ACCOUNTS PAYABLE - GENERAL CONTROL | FIRE EXTINGUISHER INSPECT | \$0.00 | \$154.19 |
| 94,119 | 54344 01-3000-4000-42900 | MISCELLANEOUS EXPENSE | SCBA CYLINDER INSPECT | \$2,210.23 | |
| 94,119 | 54344 01-0000-0200-00320 | HST RECEIVABLE (PST 78%, GST 100%) | SCBA CYLINDER INSPECT | \$244.13 | |
| 94,119 | 54344 01-0000-2020-00000 | ACCOUNTS PAYABLE - GENERAL CONTROL | SCBA CYLINDER INSPECT | \$0.00 | \$2,454.36 |
| 94,232 | 54344 01-6200-4100-41700 | BLDG REPAIRS & MAINTENANCE | FIRE EXTINGUISHER INSPECT | \$80.00 | |
| 94,232 | 54344 01-0000-0200-00325 | HST RECEIVABLE100% | FIRE EXTINGUISHER INSPECT | \$10.40 | |
| 94,232 | 54344 01-0000-2020-00000 | ACCOUNTS PAYABLE - GENERAL CONTROL | FIRE EXTINGUISHER INSPECT | \$0.00 | \$90.40 |
| TREMBLETT'S YOUR INDE | PENDENT G | | | | |
| 94,150 | 54345 01-5100-6090-40420 | PROGRAM SUPPLIES | PROG SUPPLIES | \$19.41 | |
| 94,150 | 54345 01-0000-0200-00325 | HST RECEIVABLE100% | PROG SUPPLIES | \$0.01 | |
| 94,150 | 54345 01-0000-2020-00000 | ACCOUNTS PAYABLE - GENERAL CONTROL | PROG SUPPLIES | \$0.00 | \$19.42 |
| 94,151 | 54345 01-5200-6090-40500 | SPECIAL EVENTS | THANKSGIVING DINNER SUPPLIES | \$140.02 | |
| 94,151 | 54345 01-0000-2020-00000 | ACCOUNTS PAYABLE - GENERAL CONTROL | THANKSGIVING DINNER SUPPLIES | \$0.00 | \$140.02 |
| 94,152 | 54345 01-5200-6090-40420 | PROGRAM SUPPLIES | PROG SUPPLIES | \$24.60 | |
| 94,152 | 54345 01-0000-0200-00325 | HST RECEIVABLE100% | PROG SUPPLIES | \$0.01 | |
| 94,152 | 54345 01-0000-2020-00000 | ACCOUNTS PAYABLE - GENERAL CONTROL | PROG SUPPLIES | \$0.00 | \$24.61 |
| 94,153 | 54345 01-5200-6090-40420 | PROGRAM SUPPLIES | PROG SUPPLIES | \$48.54 | |
| 94,153 | 54345 01-0000-2020-00000 | ACCOUNTS PAYABLE - GENERAL CONTROL | PROG SUPPLIES | \$0.00 | \$48.54 |
| 94,154 | 54345 01-5200-6090-40420 | PROGRAM SUPPLIES | PROG SUPPLIES | \$28.00 | |
| 94,154 | 54345 01-0000-0200-00325 | HST RECEIVABLE100% | PROG SUPPLIES | \$0.66 | |
| | | | | | |

PURCHASED FROM VENDORS LOCATED IN INGERSOLL \$

| VENDOR/VOUCHER# | CHEQUE # ACCOUNT | ACCOUNT DESCRIPTION | TRANSACTION DESCRIPTION | DEBITS | <u>CREDITS</u> |
|-----------------------|--------------------------|------------------------------------|--------------------------------|---------------|----------------|
| 94,154 | 54345 01-0000-2020-00000 | ACCOUNTS PAYABLE - GENERAL CONTROL | PROG SUPPLIES | \$0.00 | \$28.66 |
| 94,155 | 54345 01-5200-6090-40500 | SPECIAL EVENTS | FUSION HALLOWEEN EVENT SUPPLIE | \$9.99 | |
| 94,155 | 54345 01-0000-0200-00325 | HST RECEIVABLE100% | FUSION HALLOWEEN EVENT SUPPLIE | \$1.30 | |
| 94,155 | 54345 01-0000-2020-00000 | ACCOUNTS PAYABLE - GENERAL CONTROL | FUSION HALLOWEEN EVENT SUPPLIE | \$0.00 | \$11.29 |
| VALLEY BLADES LIMITED | | | | | |
| 94,205 | 54346 01-4500-4230-46384 | 938400 T4-15 INTERNATIONAL TRUCK | TRUCK#4 PLOW BLADE SYS | \$2,610.15 | |
| 94,205 | 54346 01-0000-0200-00320 | HST RECEIVABLE (PST 78%, GST 100%) | TRUCK#4 PLOW BLADE SYS | \$288.30 | |
| 94,205 | 54346 01-0000-2020-00000 | ACCOUNTS PAYABLE - GENERAL CONTROL | TRUCK#4 PLOW BLADE SYS | \$0.00 | \$2,898.45 |
| WORKPLACE SAFETY & IN | S. BOARD | | | | |
| 94,124 | 54347 01-0000-2100-00708 | WSIB PAYABLE | NEER SURCHARGE | \$25,074.43 | |
| 94,124 | 54347 01-0000-2020-00000 | ACCOUNTS PAYABLE - GENERAL CONTROL | NEER SURCHARGE | \$0.00 | \$25,074.43 |
| YODER CONSTRUCTION | | | | | |
| 94,104 | 54348 10-0000-3605-80100 | PRIME CONTRACT | MUSEUM ROOF REPLACEMENT | \$23,082.00 | |
| 94,104 | 54348 01-0000-2020-00000 | ACCOUNTS PAYABLE - GENERAL CONTROL | MUSEUM ROOF REPLACEMENT | \$0.00 | \$23,082.00 |
| ZORRA TOWNSHIP | | | | | |
| 94,207 | 54349 01-4500-4000-40630 | STAFF TRAINING | SNOW SCHOOL TRAINING | \$697.32 | |
| 94,207 | 54349 01-0000-2020-00000 | ACCOUNTS PAYABLE - GENERAL CONTROL | SNOW SCHOOL TRAINING | \$0.00 | \$697.32 |
| UNION GAS | | | | | |
| 94,073 E | FT 01-5000-6020-40350 | NATURAL GAS | GAS OCT-NOV | \$758.96 | |
| 94,073 E | FT 01-3200-4100-40350 | NATURAL GAS | GAS OCT-NOV | \$23.51 | |
| 94,073 E | FT 01-3000-4000-40350 | NATURAL GAS | GAS OCT-NOV | \$70.78 | |
| 94,073 E | FT 01-5000-6050-40350 | NATURAL GAS | GAS OCT-NOV | \$339.89 | |
| 94,073 E | FT 01-4500-4100-40350 | NATURAL GAS | GAS OCT-NOV | \$40.59 | |
| 94,073 E | FT 01-5000-6040-40350 | NATURAL GAS | GAS OCT-NOV | \$119.76 | |
| 94,073 E | FT 01-5000-6040-40350 | NATURAL GAS | GAS OCT-NOV | \$68.18 | |
| 94,073 E | FT 01-5100-4100-40350 | NATURAL GAS | GAS OCT-NOV | \$2,666.11 | |
| 94,073 E | FT 01-5200-4100-40350 | NATURAL GAS | GAS OCT-NOV | \$232.40 | |
| 94,073 E | FT 01-6200-4100-40350 | NATURAL GAS | GAS OCT-NOV | \$55.72 | |
| 94,073 E | FT 01-6200-4100-40350 | NATURAL GAS | GAS OCT-NOV | \$22.00 | |
| 94,073 E | FT 01-2000-4025-40350 | NATURAL GAS | GAS OCT-NOV | \$790.26 | |
| 94,073 E | FT 01-0000-0200-00320 | HST RECEIVABLE (PST 78%, GST 100%) | GAS OCT-NOV | \$99.59 | |
| 94,073 E | FT 01-0000-0200-00325 | HST RECEIVABLE100% | GAS OCT-NOV | \$557.28 | |
| 94,073 E | FT 01-0000-0100-00100 | BANK | GAS OCT-NOV | \$0.00 | \$5,845.03 |
| ROYAL BANK VISA | | | | | |
| 94,078 E | FT 01-0900-4000-40610 | MEETINGS & CONFERENCES | VISA OCT 2019-CAO | \$392.35 | |
| 94,078 E | FT 01-0900-4000-41020 | PROMOTION & MEALS | VISA OCT 2019-CAO | \$72.51 | |
| 94,078 E | FT 01-0000-0200-00320 | HST RECEIVABLE (PST 78%, GST 100%) | VISA OCT 2019-CAO | \$43.33 | |
| 94,078 E | FT 01-0000-0200-00320 | HST RECEIVABLE (PST 78%, GST 100%) | VISA OCT 2019-CAO | \$6.47 | |
| 94,078 E | FT 01-0000-0100-00100 | BANK | VISA OCT 2019-CAO | \$0.00 | \$514.66 |
| ROYAL BANK VISA | | | | | |

PURCHASED FROM VENDORS LOCATED IN INGERSOLL \$

| VENDOR/VOUCHER# | CHEQUE # | <u>ACCOUNT</u> | ACCOUNT DESCRIPTION | TRANSACTION DESCRIPTION | DEBITS | <u>CREDITS</u> |
|-----------------|----------|--------------------|------------------------------------|-----------------------------------|---------------|----------------|
| 94,079 E | FT | 01-3400-4000-40610 | MEETINGS & CONFERENCES | VISA OCT 2019-BLDG INSPECT | \$621.45 | |
| 94,079 E | FT | 01-3400-4000-40610 | MEETINGS & CONFERENCES | VISA OCT 2019-BLDG INSPECT | \$21.94 | |
| 94,079 E | FT | 01-0000-0200-00320 | HST RECEIVABLE (PST 78%, GST 100%) | VISA OCT 2019-BLDG INSPECT | \$66.65 | |
| 94,079 E | FT | 01-0000-0200-00320 | HST RECEIVABLE (PST 78%, GST 100%) | VISA OCT 2019-BLDG INSPECT | \$2.08 | |
| 94,079 E | FT | 01-0000-0100-00100 | BANK | VISA OCT 2019-BLDG INSPECT | \$0.00 | \$712.12 |
| ROYAL BANK VISA | | | | | | |
| 94,080 E | FT | 01-7000-4000-41020 | PROMOTION & MEALS | VISA OCT 2019-ECON DEVEL | \$475.36 | |
| 94,080 E | FT | 01-7000-4000-40260 | SUBSCRIP AND PUBLICATIONS | VISA OCT 2019-ECON DEVEL | \$48.72 | |
| 94,080 E | FT | 01-7000-4000-40610 | MEETINGS & CONFERENCES | VISA OCT 2019-ECON DEVEL | \$130.25 | |
| 94,080 E | FT | 01-7000-4000-41300 | TRADE SHOWS | VISA OCT 2019-ECON DEVEL | \$432.41 | |
| 94,080 E | FT | 01-7000-4000-40610 | MEETINGS & CONFERENCES | VISA OCT 2019-ECON DEVEL | \$768.97 | |
| 94,080 E | EFT | 01-7000-4000-40610 | MEETINGS & CONFERENCES | VISA OCT 2019-ECON DEVEL | \$123.40 | |
| 94,080 E | FT | 01-0000-0200-00320 | HST RECEIVABLE (PST 78%, GST 100%) | VISA OCT 2019-ECON DEVEL | \$43.52 | |
| 94,080 E | FT | 01-0000-0200-00320 | HST RECEIVABLE (PST 78%, GST 100%) | VISA OCT 2019-ECON DEVEL | \$5.38 | |
| 94,080 E | FT | 01-0000-0200-00320 | HST RECEIVABLE (PST 78%, GST 100%) | VISA OCT 2019-ECON DEVEL | \$14.39 | |
| 94,080 E | FT | 01-0000-0200-00320 | HST RECEIVABLE (PST 78%, GST 100%) | VISA OCT 2019-ECON DEVEL | \$6.40 | |
| 94,080 E | FT | 01-0000-0100-00100 | BANK | VISA OCT 2019-ECON DEVEL | \$0.00 | \$2,048.80 |
| ROYAL BANK VISA | | | | | | |
| 94,081 E | EFT | 01-5200-6090-40500 | SPECIAL EVENTS | VISA OCT 2019-FUSION YOUTH CENTRE | \$44.26 | |
| 94,081 E | FT | 01-5200-6090-40420 | PROGRAM SUPPLIES | VISA OCT 2019-FUSION YOUTH CENTRE | \$19.98 | |
| 94,081 E | FT | 01-5200-6090-40270 | NEW EQUIPMENT | VISA OCT 2019-FUSION YOUTH CENTRE | \$1,900.00 | |
| 94,081 E | FT | 01-5200-6090-40200 | OFFICE SUPPLIES | VISA OCT 2019-FUSION YOUTH CENTRE | \$1.50 | |
| 94,081 E | FT | 01-5200-6090-40270 | NEW EQUIPMENT | VISA OCT 2019-FUSION YOUTH CENTRE | \$19.92 | |
| 94,081 E | FT | 01-5200-6090-40610 | MEETINGS & CONFERENCES | VISA OCT 2019-FUSION YOUTH CENTRE | \$30.48 | |
| 94,081 E | FT | 01-5200-6090-40270 | NEW EQUIPMENT | VISA OCT 2019-FUSION YOUTH CENTRE | \$97.47 | |
| 94,081 E | FT | 01-0000-0200-00325 | HST RECEIVABLE100% | VISA OCT 2019-FUSION YOUTH CENTRE | \$5.74 | |
| 94,081 E | FT | 01-0000-0200-00325 | HST RECEIVABLE100% | VISA OCT 2019-FUSION YOUTH CENTRE | \$2.60 | |
| 94,081 E | FT | 01-0000-0200-00325 | HST RECEIVABLE100% | VISA OCT 2019-FUSION YOUTH CENTRE | \$247.00 | |
| 94,081 E | EFT | 01-0000-0200-00325 | HST RECEIVABLE100% | VISA OCT 2019-FUSION YOUTH CENTRE | \$0.20 | |
| 94,081 E | FT | 01-0000-0200-00325 | HST RECEIVABLE100% | VISA OCT 2019-FUSION YOUTH CENTRE | \$2.59 | |
| 94,081 E | FT | 01-0000-0200-00325 | HST RECEIVABLE100% | VISA OCT 2019-FUSION YOUTH CENTRE | \$2.53 | |
| 94,081 E | FT | 01-0000-0200-00325 | HST RECEIVABLE100% | VISA OCT 2019-FUSION YOUTH CENTRE | \$12.66 | |
| 94,081 E | FT | 01-0000-0100-00100 | BANK | VISA OCT 2019-FUSION YOUTH CENTRE | \$0.00 | \$2,386.93 |
| ROYAL BANK VISA | | | | | | |
| 94,082 E | FT | 01-4000-4000-40220 | TELEPHONE | VISA OCT 2019-IT | \$14.55 | |
| 94,082 E | FT | 01-4000-4000-40220 | TELEPHONE | VISA OCT 2019-IT | \$14.55 | |
| 94,082 E | FT | 01-1300-4000-40220 | TELEPHONE EXPENSE | VISA OCT 2019-IT | \$610.89 | |
| 94,082 E | FT | 01-4500-4000-40220 | TELEPHONE | VISA OCT 2019-IT | \$19.45 | |
| 94,082 E | FT | 01-5000-6020-40220 | TELEPHONE | VISA OCT 2019-IT | \$19.22 | |
| 94,082 E | FT | 01-4000-4000-40220 | TELEPHONE | VISA OCT 2019-IT | \$21.56 | |

PURCHASED FROM VENDORS LOCATED IN INGERSOLL \$

| VENDOR/VOUCHER # | CHEQUE # | ACCOUNT | ACCOUNT DESCRIPTION | TRANSACTION DESCRIPTION | DEBITS | CREDITS |
|------------------|----------|--------------------|---|-------------------------|---------------|---------|
| 94,082 | EFT | 01-1002-4000-40220 | TELEPHONE | VISA OCT 2019-IT | \$50.74 | |
| 94,082 | EFT | 01-0100-4000-40220 | TELEPHONE | VISA OCT 2019-IT | \$24.84 | |
| 94,082 | EFT | 01-5200-6090-40220 | TELEPHONE | VISA OCT 2019-IT | \$19.55 | |
| 94,082 | EFT | 01-0900-4000-40220 | TELEPHONE | VISA OCT 2019-IT | \$19.79 | |
| 94,082 | EFT | 01-4500-4000-41520 | COMMUNICATION | VISA OCT 2019-IT | \$14.55 | |
| 94,082 | EFT | 01-4500-4000-41520 | COMMUNICATION | VISA OCT 2019-IT | \$14.55 | |
| 94,082 | EFT | 01-5100-4100-40220 | TELEPHONE | VISA OCT 2019-IT | \$19.05 | |
| 94,082 | EFT | 01-5100-4100-40220 | TELEPHONE | VISA OCT 2019-IT | \$19.05 | |
| 94,082 | EFT | 01-5000-6050-40220 | TELEPHONE | VISA OCT 2019-IT | \$49.75 | |
| 94,082 | EFT | 01-5000-6050-40220 | TELEPHONE | VISA OCT 2019-IT | \$19.34 | |
| 94,082 | EFT | 01-5000-4000-40220 | TELEPHONE | VISA OCT 2019-IT | \$47.97 | |
| 94,082 | EFT | 01-4500-4150-80000 | MATERIALS-WINTER CONTROL, PLOWING, SANDING, | VISA OCT 2019-IT | \$19.39 | |
| 94,082 | EFT | 01-4500-4000-40220 | TELEPHONE | VISA OCT 2019-IT | \$20.66 | |
| 94,082 | EFT | 01-0100-4000-40220 | TELEPHONE | VISA OCT 2019-IT | \$19.39 | |
| 94,082 | EFT | 01-4500-4150-80000 | MATERIALS-WINTER CONTROL, PLOWING, SANDING, | VISA OCT 2019-IT | \$0.00 | \$13.42 |
| 94,082 | EFT | 01-1002-4000-40220 | TELEPHONE | VISA OCT 2019-IT | \$19.39 | |
| 94,082 | EFT | 01-1000-4000-40220 | TELEPHONE | VISA OCT 2019-IT | \$19.59 | |
| 94,082 | EFT | 01-3000-4000-40220 | TELEPHONE | VISA OCT 2019-IT | \$19.39 | |
| 94,082 | EFT | 01-3000-4000-40220 | TELEPHONE | VISA OCT 2019-IT | \$31.64 | |
| 94,082 | EFT | 01-4000-4000-40220 | TELEPHONE | VISA OCT 2019-IT | \$69.58 | |
| 94,082 | EFT | 01-4000-4000-40220 | TELEPHONE | VISA OCT 2019-IT | \$63.10 | |
| 94,082 | EFT | 01-7000-4000-40220 | TELEPHONE | VISA OCT 2019-IT | \$34.19 | |
| 94,082 | EFT | 01-3400-4000-40310 | FAX OPERATIONS | VISA OCT 2019-IT | \$19.39 | |
| 94,082 | EFT | 01-4000-4000-40220 | TELEPHONE | VISA OCT 2019-IT | \$19.70 | |
| 94,082 | EFT | 01-5200-6090-40220 | TELEPHONE | VISA OCT 2019-IT | \$19.05 | |
| 94,082 | EFT | 01-0000-0200-00320 | HST RECEIVABLE (PST 78%, GST 100%) | VISA OCT 2019-IT | \$126.81 | |
| 94,082 | EFT | 01-0000-0200-00325 | HST RECEIVABLE100% | VISA OCT 2019-IT | \$27.72 | |
| 94,082 | EFT | 01-1002-4000-40410 | LICENCES, TAGS, ETC. | VISA OCT 2019-IT | \$1,015.28 | |
| 94,082 | EFT | 01-1002-4000-40630 | STAFF TRAINING | VISA OCT 2019-IT | \$604.67 | |
| 94,082 | EFT | 01-1002-4000-40610 | MEETINGS & CONFERENCES | VISA OCT 2019-IT | \$4.47 | |
| 94,082 | EFT | 01-1002-4000-40610 | MEETINGS & CONFERENCES | VISA OCT 2019-IT | \$4.15 | |
| 94,082 | EFT | 01-1002-4000-40610 | MEETINGS & CONFERENCES | VISA OCT 2019-IT | \$7.10 | |
| 94,082 | EFT | 01-1002-4000-40610 | MEETINGS & CONFERENCES | VISA OCT 2019-IT | \$19.33 | |
| 94,082 | EFT | 01-1002-4000-40610 | MEETINGS & CONFERENCES | VISA OCT 2019-IT | \$572.98 | |
| 94,082 | EFT | 01-1002-4000-40270 | NEW EQUIPMENT | VISA OCT 2019-IT | \$12.74 | |
| 94,082 | EFT | 10-0000-3580-80000 | MATERIALS | VISA OCT 2019-IT | \$37.14 | |
| 94,082 | EFT | 01-0000-0200-00320 | HST RECEIVABLE (PST 78%, GST 100%) | VISA OCT 2019-IT | \$0.49 | |
| 94,082 | EFT | 01-0000-0200-00320 | HST RECEIVABLE (PST 78%, GST 100%) | VISA OCT 2019-IT | \$0.46 | |
| 94,082 | EFT | 01-0000-0200-00320 | HST RECEIVABLE (PST 78%, GST 100%) | VISA OCT 2019-IT | \$0.79 | |
| 94,082 | EFT | 01-0000-0200-00320 | HST RECEIVABLE (PST 78%, GST 100%) | VISA OCT 2019-IT | \$2.14 | |

| VENDOR/VOUCHER# | CHEQUE # | ACCOUNT | ACCOUNT DESCRIPTION | TRANSACTION DESCRIPTION | DEBITS | <u>CREDITS</u> |
|-----------------|----------|--------------------|------------------------------------|---------------------------|------------|----------------|
| 94,082 E | EFT | 01-0000-0200-00320 | HST RECEIVABLE (PST 78%, GST 100%) | VISA OCT 2019-IT | \$43.50 | |
| 94,082 E | EFT | 01-0000-0200-00320 | HST RECEIVABLE (PST 78%, GST 100%) | VISA OCT 2019-IT | \$1.41 | |
| 94,082 E | EFT | 01-0000-0100-00100 | BANK | VISA OCT 2019-IT | \$0.00 | \$3,841.62 |
| ROYAL BANK VISA | | | | | | |
| 94,084 E | EFT | 01-1002-4000-40630 | STAFF TRAINING | VISA OCT 2019-TREASURY | \$4,892.43 | |
| 94,084 E | EFT | 01-1000-4000-40220 | TELEPHONE | VISA OCT 2019-TREASURY | \$746.65 | |
| 94,084 E | EFT | 01-2000-4025-40220 | TELEPHONE | VISA OCT 2019-TREASURY | \$141.54 | |
| 94,084 E | EFT | 01-1001-4000-40220 | TELEPHONE | VISA OCT 2019-TREASURY | \$82.20 | |
| 94,084 E | EFT | 01-1002-4000-40220 | TELEPHONE | VISA OCT 2019-TREASURY | \$246.51 | |
| 94,084 E | EFT | 01-3000-4000-40220 | TELEPHONE | VISA OCT 2019-TREASURY | \$264.01 | |
| 94,084 E | EFT | 01-4500-4100-40220 | TELEPHONE | VISA OCT 2019-TREASURY | \$249.27 | |
| 94,084 E | EFT | 01-5000-6020-40220 | TELEPHONE | VISA OCT 2019-TREASURY | \$205.64 | |
| 94,084 E | EFT | 01-5000-6020-40220 | TELEPHONE | VISA OCT 2019-TREASURY | \$60.87 | |
| 94,084 E | EFT | 01-5000-6050-40220 | TELEPHONE | VISA OCT 2019-TREASURY | \$75.78 | |
| 94,084 E | EFT | 01-5100-4000-40220 | TELEPHONE | VISA OCT 2019-TREASURY | \$740.18 | |
| 94,084 E | EFT | 01-5100-4000-40220 | TELEPHONE | VISA OCT 2019-TREASURY | \$96.26 | |
| 94,084 E | EFT | 01-5200-6090-40220 | TELEPHONE | VISA OCT 2019-TREASURY | \$514.71 | |
| 94,084 E | EFT | 01-6200-4000-40220 | TELEPHONE | VISA OCT 2019-TREASURY | \$57.84 | |
| 94,084 E | EFT | 01-0000-0200-00320 | HST RECEIVABLE (PST 78%, GST 100%) | VISA OCT 2019-TREASURY | \$191.13 | |
| 94,084 E | EFT | 01-0000-0200-00325 | HST RECEIVABLE100% | VISA OCT 2019-TREASURY | \$227.73 | |
| 94,084 E | EFT | 01-5100-4100-40220 | TELEPHONE | VISA OCT 2019-TREASURY | \$164.99 | |
| 94,084 E | EFT | 01-5100-4100-40220 | TELEPHONE | VISA OCT 2019-TREASURY | \$164.99 | |
| 94,084 E | EFT | 01-0000-0090-99999 | SUSPENSE - CLEARING | VISA OCT 2019-TREASURY | \$0.00 | \$678.00 |
| 94,084 E | EFT | 01-0000-0200-00325 | HST RECEIVABLE100% | VISA OCT 2019-TREASURY | \$21.45 | |
| 94,084 E | EFT | 01-0000-0200-00325 | HST RECEIVABLE100% | VISA OCT 2019-TREASURY | \$21.45 | |
| 94,084 E | EFT | 01-0000-0100-00100 | BANK | VISA OCT 2019-TREASURY | \$0.00 | \$8,487.63 |
| ROYAL BANK VISA | | | | | | |
| 94,083 E | EFT | 01-5100-6090-40420 | PROGRAM SUPPLIES | VISA OCT 2019-PARKS & REC | \$12.80 | |
| 94,083 E | EFT | 01-5100-6090-40500 | SPECIAL EVENTS | VISA OCT 2019-PARKS & REC | \$88.52 | |
| 94,083 E | EFT | 01-5100-6070-40270 | NEW EQUIPMENT | VISA OCT 2019-PARKS & REC | \$174.44 | |
| 94,083 E | EFT | 01-5200-6090-41500 | CONTRACTED SERVICES | VISA OCT 2019-PARKS & REC | \$13.99 | |
| 94,083 E | EFT | 01-0100-4000-41020 | PROMOTION & MEALS | VISA OCT 2019-PARKS & REC | \$83.09 | |
| 94,083 E | EFT | 01-5000-6020-40430 | CANTEEN SUPPLIES | VISA OCT 2019-PARKS & REC | \$7.95 | |
| 94,083 E | EFT | 01-5200-6090-40420 | PROGRAM SUPPLIES | VISA OCT 2019-PARKS & REC | \$46.45 | |
| 94,083 E | EFT | 01-5100-4100-40430 | CANTEEN SUPPLIES | VISA OCT 2019-PARKS & REC | \$170.95 | |
| 94,083 E | | 01-5100-4000-40435 | PRO SHOP SUPPLIES | VISA OCT 2019-PARKS & REC | \$40.31 | |
| 94,083 E | EFT | 01-5100-6090-40420 | PROGRAM SUPPLIES | VISA OCT 2019-PARKS & REC | \$10.05 | |
| 94,083 E | EFT | 01-5000-6020-40630 | STAFF TRAINING | VISA OCT 2019-PARKS & REC | \$1,025.00 | |
| 94,083 E | EFT | 01-5000-6020-40630 | STAFF TRAINING | VISA OCT 2019-PARKS & REC | \$175.00 | |
| 94,083 E | EFT | 01-5100-6070-41500 | CONTRACTED SERVICES | VISA OCT 2019-PARKS & REC | \$576.95 | |

| VENDOR/VOUCHER# | CHEQUE # | ACCOUNT | ACCOUNT DESCRIPTION | TRANSACTION DESCRIPTION | DEBITS | CREDITS |
|-----------------|----------|--------------------|------------------------------------|----------------------------|---------------|------------|
| 94,083 E | FT | 01-5100-4000-40435 | PRO SHOP SUPPLIES | VISA OCT 2019-PARKS & REC | \$12.69 | |
| 94,083 E | FT | 01-5000-6020-41550 | MAINTENANCE CONTRACTS | VISA OCT 2019-PARKS & REC | \$375.00 | |
| 94,083 E | FT | 01-5100-4100-41550 | MAINTENANCE CONTRACTS | VISA OCT 2019-PARKS & REC | \$384.93 | |
| 94,083 E | FT | 01-5100-6060-40420 | PROGRAM SUPPLIES | VISA OCT 2019-PARKS & REC | \$23.30 | |
| 94,083 E | FT | 01-5000-6020-41590 | EQUIPMENT FUEL | VISA OCT 2019-PARKS & REC | \$266.44 | |
| 94,083 E | FT | 01-5100-6060-40630 | STAFF TRAINING | VISA OCT 2019-PARKS & REC | \$415.93 | |
| 94,083 E | FT | 01-5100-6060-41450 | LEADERSHIP | VISA OCT 2019-PARKS & REC | \$81.50 | |
| 94,083 E | FT | 01-5100-4000-40435 | PRO SHOP SUPPLIES | VISA OCT 2019-PARKS & REC | \$26.00 | |
| 94,083 E | FT | 01-5100-6090-40630 | STAFF TRAINING | VISA OCT 2019-PARKS & REC | \$268.16 | |
| 94,083 E | FT | 01-5100-6060-40630 | STAFF TRAINING | VISA OCT 2019-PARKS & REC | \$65.00 | |
| 94,083 E | FT | 01-5100-6060-40630 | STAFF TRAINING | VISA OCT 2019-PARKS & REC | \$41.46 | |
| 94,083 E | FT | 01-5100-6090-40600 | MEMBERSHIP FEES | VISA OCT 2019-PARKS & REC | \$229.90 | |
| 94,083 E | FT | 01-5100-4000-42900 | MISCELLANEOUS EXPENSE | VISA OCT 2019-PARKS & REC | \$29.00 | |
| 94,083 E | FT | 01-0000-0200-00325 | HST RECEIVABLE100% | VISA OCT 2019-PARKS & REC | \$1.66 | |
| 94,083 E | FT | 01-0000-0200-00325 | HST RECEIVABLE100% | VISA OCT 2019-PARKS & REC | \$11.48 | |
| 94,083 E | FT | 01-0000-0200-00325 | HST RECEIVABLE100% | VISA OCT 2019-PARKS & REC | \$22.68 | |
| 94,083 E | FT | 01-0000-0200-00320 | HST RECEIVABLE (PST 78%, GST 100%) | VISA OCT 2019-PARKS & REC | \$0.40 | |
| 94,083 E | FT | 01-0000-0200-00325 | HST RECEIVABLE100% | VISA OCT 2019-PARKS & REC | \$1.03 | |
| 94,083 E | FT | 01-0000-0200-00325 | HST RECEIVABLE100% | VISA OCT 2019-PARKS & REC | \$1.49 | |
| 94,083 E | FT | 01-0000-0200-00325 | HST RECEIVABLE100% | VISA OCT 2019-PARKS & REC | \$1.95 | |
| 94,083 E | FT | 01-0000-0200-00300 | G.S.T. INPUT RECEIVABLE | VISA OCT 2019-PARKS & REC | \$2.74 | |
| 94,083 E | FT | 01-0000-0200-00325 | HST RECEIVABLE100% | VISA OCT 2019-PARKS & REC | \$1.31 | |
| 94,083 E | FT | 01-0000-0200-00325 | HST RECEIVABLE100% | VISA OCT 2019-PARKS & REC | \$133.25 | |
| 94,083 E | FT | 01-0000-0200-00325 | HST RECEIVABLE100% | VISA OCT 2019-PARKS & REC | \$22.75 | |
| 94,083 E | FT | 01-0000-0200-00325 | HST RECEIVABLE100% | VISA OCT 2019-PARKS & REC | \$75.00 | |
| 94,083 E | FT | 01-0000-0200-00300 | G.S.T. INPUT RECEIVABLE | VISA OCT 2019-PARKS & REC | \$0.87 | |
| 94,083 E | FT | 01-0000-0200-00325 | HST RECEIVABLE100% | VISA OCT 2019-PARKS & REC | \$48.75 | |
| 94,083 E | FT | 01-0000-0200-00325 | HST RECEIVABLE100% | VISA OCT 2019-PARKS & REC | \$50.05 | |
| 94,083 E | FT | 01-0000-0200-00325 | HST RECEIVABLE100% | VISA OCT 2019-PARKS & REC | \$3.03 | |
| 94,083 E | FT | 01-0000-0200-00325 | HST RECEIVABLE100% | VISA OCT 2019-PARKS & REC | \$34.64 | |
| 94,083 E | FT | 01-0000-0200-00325 | HST RECEIVABLE100% | VISA OCT 2019-PARKS & REC | \$70.93 | |
| 94,083 E | FT | 01-0000-0200-00325 | HST RECEIVABLE100% | VISA OCT 2019-PARKS & REC | \$10.59 | |
| 94,083 E | FT | 01-0000-0200-00300 | G.S.T. INPUT RECEIVABLE | VISA OCT 2019-PARKS & REC | \$1.30 | |
| 94,083 E | FT | 01-0000-0200-00325 | HST RECEIVABLE100% | VISA OCT 2019-PARKS & REC | \$8.45 | |
| 94,083 E | FT | 01-0000-0200-00325 | HST RECEIVABLE100% | VISA OCT 2019-PARKS & REC | \$5.39 | |
| 94,083 E | | 01-0000-0200-00325 | HST RECEIVABLE100% | VISA OCT 2019-PARKS & REC | \$29.89 | |
| 94,083 E | FT | 01-0000-0100-00100 | BANK | VISA OCT 2019-PARKS & REC | \$0.00 | \$5,184.44 |
| ROYAL BANK VISA | | | | | | |
| 94,234 E | | 01-0000-0090-99999 | SUSPENSE - CLEARING | VISA OCT 2019-PUBLIC WORKS | \$660.68 | |
| 94,234 E | FT | 01-0000-0100-00100 | BANK | VISA OCT 2019-PUBLIC WORKS | \$0.00 | \$660.68 |

Town of Ingersoll Monthly Cheque Disbursements November 2019

PURCHASED FROM VENDORS LOCATED IN INGERSOLL \$

| VENDOR/VOUCHER# | CHEQUE # | <u>ACCOUNT</u> | ACCOUNT DESCRIPTION | TRANSACTION DESCRIPTION | <u>DEBITS</u> | CREDITS |
|--------------------------|-------------------|--------------------|--|-------------------------|---------------|------------|
| ROYAL BANK VISA 94,23 | 5 FET | 01-0000-0090-99999 | SUSPENSE - CLEARING | VISA OCT 2019-CLERK | \$2,706.12 | |
| 94,23 | | 01-0000-0090-99999 | BANK | VISA OCT 2019-CLERK | \$0.00 | \$2,706.12 |
| ROYAL BANK VISA | J L1 1 | 01 0000 0100 00100 | DAIN | VISA GET 2015 CLERK | Ç0.00 | 72,700.12 |
| 94,23 | 6 FFT | 01-3000-4000-41610 | FIRE FIGHTING EQUIPMENT | VISA OCT 2019-FIRE DEPT | \$541.81 | |
| 94,23 | | 01-3000-4000-40300 | UTILITIES | VISA OCT 2019-FIRE DEPT | \$124.15 | |
| 94,23 | | 01-3000-4000-41610 | FIRE FIGHTING EQUIPMENT | VISA OCT 2019-FIRE DEPT | \$267.52 | |
| 94,23 | | 01-3200-4100-40340 | WATER AND SEWAGE | VISA OCT 2019-FIRE DEPT | \$56.70 | |
| 94,23 | | 01-3000-4000-41610 | FIRE FIGHTING EQUIPMENT | VISA OCT 2019-FIRE DEPT | \$86.50 | |
| 94,23 | | 01-0000-0200-00320 | HST RECEIVABLE (PST 78%, GST 100%) | VISA OCT 2019-FIRE DEPT | \$59.85 | |
| 94,23 | | 01-0000-0200-00320 | HST RECEIVABLE (PST 78%, GST 100%) | VISA OCT 2019-FIRE DEPT | \$13.71 | |
| 94,23 | 6 EFT | 01-0000-0200-00320 | HST RECEIVABLE (PST 78%, GST 100%) | VISA OCT 2019-FIRE DEPT | \$23.36 | |
| 94,23 | 6 EFT | 01-0000-0200-00325 | HST RECEIVABLE100% | VISA OCT 2019-FIRE DEPT | \$7.37 | |
| 94,23 | 6 EFT | 01-0000-0200-00320 | HST RECEIVABLE (PST 78%, GST 100%) | VISA OCT 2019-FIRE DEPT | \$9.55 | |
| 94,23 | 6 EFT | 01-0000-0100-00100 | BANK | VISA OCT 2019-FIRE DEPT | \$0.00 | \$1,190.52 |
| ROYAL BANK VISA | | | | | | |
| 94,23 | 7 EFT | 01-6200-4000-40600 | MEMBERSHIP FEES | VISA OCT 2019-MUSEUM | \$100.94 | |
| 94,23 | 7 EFT | 01-6200-4000-40200 | OFFICE SUPPLIES | VISA OCT 2019-MUSEUM | \$39.99 | |
| 94,23 | 7 EFT | 01-6200-4000-41530 | EQUIP REPAIRS & MAINTENANCE | VISA OCT 2019-MUSEUM | \$114.55 | |
| 94,23 | 7 EFT | 01-6200-4000-40630 | STAFF TRAINING | VISA OCT 2019-MUSEUM | \$261.62 | |
| 94,23 | 7 EFT | 01-6200-4000-41020 | PROMOTION & MEALS | VISA OCT 2019-MUSEUM | \$30.97 | |
| 94,23 | 7 EFT | 01-6200-4000-41400 | DISPLAYS | VISA OCT 2019-MUSEUM | \$33.98 | |
| 94,23 | 7 EFT | 01-6200-4000-40420 | PROGRAM SUPPLIES | VISA OCT 2019-MUSEUM | \$30.57 | |
| 94,23 | 7 EFT | 01-6200-4000-40500 | SPECIAL EVENTS | VISA OCT 2019-MUSEUM | \$111.84 | |
| 94,23 | 7 EFT | 01-0000-0200-00325 | HST RECEIVABLE100% | VISA OCT 2019-MUSEUM | \$5.20 | |
| 94,23 | 7 EFT | 01-0000-0200-00325 | HST RECEIVABLE100% | VISA OCT 2019-MUSEUM | \$33.02 | |
| 94,23 | 7 EFT | 01-0000-0200-00325 | HST RECEIVABLE100% | VISA OCT 2019-MUSEUM | \$2.99 | |
| 94,23 | 7 EFT | 01-0000-0200-00325 | HST RECEIVABLE100% | VISA OCT 2019-MUSEUM | \$4.42 | |
| 94,23 | 7 EFT | 01-0000-0200-00325 | HST RECEIVABLE100% | VISA OCT 2019-MUSEUM | \$14.54 | |
| 94,23 | 7 EFT | 01-0000-0100-00100 | BANK | VISA OCT 2019-MUSEUM | \$0.00 | \$784.63 |
| ART BLAKE REGRIGERA | ATION LTD | | | | | |
| 93,91 | 9 EFT000000001084 | 01-2000-4025-41530 | EQUIPMENT REPAIRS & MAINTENANCE | TOWN HALL PREV MAINT. | \$3,063.81 | |
| 93,91 | 9 EFT000000001084 | 01-0000-0200-00320 | HST RECEIVABLE (PST 78%, GST 100%) | TOWN HALL PREV MAINT. | \$338.42 | |
| 93,91 | 9 EFT000000001084 | 01-0000-2020-00000 | ACCOUNTS PAYABLE - GENERAL CONTROL | TOWN HALL PREV MAINT. | \$0.00 | \$3,402.23 |
| 94,06 | 2 EFT000000001084 | 01-5000-6020-41530 | EQUIPMENT REPAIRS & MAINTENANCE | ARENA HVAC PM | \$1,414.61 | |
| 94,06 | 2 EFT000000001084 | 01-0000-0200-00325 | HST RECEIVABLE100% | ARENA HVAC PM | \$183.90 | |
| • | | 01-0000-2020-00000 | ACCOUNTS PAYABLE - GENERAL CONTROL | ARENA HVAC PM | \$0.00 | \$1,598.51 |
| • | | 01-5000-6020-41530 | EQUIPMENT REPAIRS & MAINTENANCE | ARENA BOILER REPAIR | \$2,075.09 | |
| • | | 01-0000-0200-00325 | HST RECEIVABLE100% | ARENA BOILER REPAIR | \$269.76 | |
| 94,06 | 3 EFT000000001084 | 01-0000-2020-00000 | ACCOUNTS PAYABLE - GENERAL CONTROL | ARENA BOILER REPAIR | \$0.00 | \$2,344.85 |

| VENDOR/VOUCHER# C | HEQUE # | <u>ACCOUNT</u> | ACCOUNT DESCRIPTION | TRANSACTION DESCRIPTION | DEBITS | <u>CREDITS</u> |
|---------------------------|------------|--------------------|---------------------------------------|-----------------------------|---------------|----------------|
| R.J.BURNSIDE & ASSOCIATES | | | | | | |
| 93,943 EFT00 | 0000001085 | 10-0000-3651-40880 | CONSULTING FEES | CLARKE RD SWM REPORT UPDATE | \$3,606.86 | |
| 93,943 EFT00 | 0000001085 | 01-0000-0200-00320 | HST RECEIVABLE (PST 78%, GST 100%) | CLARKE RD SWM REPORT UPDATE | \$398.40 | |
| 93,943 EFT00 | 0000001085 | 01-0000-2020-00000 | ACCOUNTS PAYABLE - GENERAL CONTROL | CLARKE RD SWM REPORT UPDATE | \$0.00 | \$4,005.26 |
| 93,944 EFT00 | 0000001085 | 10-0000-3651-40880 | CONSULTING FEES | CLARKE RD SWM REPORT UPDTE | \$5,141.70 | |
| 93,944 EFT00 | 0000001085 | 01-0000-0200-00320 | HST RECEIVABLE (PST 78%, GST 100%) | CLARKE RD SWM REPORT UPDTE | \$567.93 | |
| 93,944 EFT00 | 0000001085 | 01-0000-2020-00000 | ACCOUNTS PAYABLE - GENERAL CONTROL | CLARKE RD SWM REPORT UPDTE | \$0.00 | \$5,709.63 |
| 93,945 EFT00 | 0000001085 | 10-0000-3651-40880 | CONSULTING FEES | CLARKE RD SWM REPORT UPDATE | \$2,579.01 | |
| 93,945 EFT00 | 0000001085 | 01-0000-0200-00320 | HST RECEIVABLE (PST 78%, GST 100%) | CLARKE RD SWM REPORT UPDATE | \$284.86 | |
| 93,945 EFT00 | 0000001085 | 01-0000-2020-00000 | ACCOUNTS PAYABLE - GENERAL CONTROL | CLARKE RD SWM REPORT UPDATE | \$0.00 | \$2,863.87 |
| 94,024 EFT00 | 0000001085 | 10-0000-3272-80000 | MATERIALS | VICTORIA ST CULVERT | \$2,275.65 | |
| 94,024 EFT00 | 0000001085 | 01-0000-0200-00320 | HST RECEIVABLE (PST 78%, GST 100%) | VICTORIA ST CULVERT | \$251.36 | |
| 94,024 EFT00 | 0000001085 | 01-0000-2020-00000 | ACCOUNTS PAYABLE - GENERAL CONTROL | VICTORIA ST CULVERT | \$0.00 | \$2,527.01 |
| CANADIAN NATIONAL RAILW | /AYS | | | | | |
| 93,983 EFT00 | 0000001086 | 01-4500-4161-80000 | MATERIALS-SAFETY DEVICES, RR CROSSING | OCT SIGNAL W. GATE MAINT. | \$762.63 | |
| 93,983 EFT00 | 0000001086 | 01-0000-2020-00000 | ACCOUNTS PAYABLE - GENERAL CONTROL | OCT SIGNAL W. GATE MAINT. | \$0.00 | \$762.63 |
| CANADA'S FINEST COFFEE | | | | | | |
| 93,926 EFT00 | 0000001087 | 01-0100-4000-41020 | PROMOTION & MEALS | COFFEE SUPPLIES | \$48.00 | |
| 93,926 EFT00 | 0000001087 | 01-0000-2020-00000 | ACCOUNTS PAYABLE - GENERAL CONTROL | COFFEE SUPPLIES | \$0.00 | \$48.00 |
| EMPLOYEE REIMBURSEMENT | Г | | | | | |
| 94,058 EFT00 | 0000001088 | 01-5000-6110-40420 | PROGRAM SUPPLIES | WINTER LIT CONTROLLER+CARDS | \$1,103.84 | |
| 94,058 EFT00 | 0000001088 | 01-0000-2020-00000 | ACCOUNTS PAYABLE - GENERAL CONTROL | WINTER LIT CONTROLLER+CARDS | \$0.00 | \$1,103.84 |
| MAYOR REIMBURSEMENT | | | | | | |
| 93,959 EFT00 | 0000001089 | 01-3230-4000-40630 | STAFF TRAINING | OAPSB ZONE 4 MEETING EXP | \$117.06 | |
| 93,959 EFT00 | 0000001089 | 01-3230-4000-40620 | MILEAGE | OAPSB ZONE 4 MEETING EXP | \$171.66 | |
| 93,959 EFT00 | 0000001089 | 01-0000-0200-00320 | HST RECEIVABLE (PST 78%, GST 100%) | OAPSB ZONE 4 MEETING EXP | \$12.94 | |
| 93,959 EFT00 | 0000001089 | 01-0000-0200-00320 | HST RECEIVABLE (PST 78%, GST 100%) | OAPSB ZONE 4 MEETING EXP | \$18.96 | |
| 93,959 EFT00 | 0000001089 | 01-0000-2020-00000 | ACCOUNTS PAYABLE - GENERAL CONTROL | OAPSB ZONE 4 MEETING EXP | \$0.00 | \$320.62 |
| 94,033 EFT00 | 0000001089 | 01-0100-4000-41020 | PROMOTION & MEALS | MEETING MILEAGE+PARKING | \$164.01 | |
| 94,033 EFT00 | 0000001089 | 01-0100-4000-41020 | PROMOTION & MEALS | MEETING MILEAGE+PARKING | \$25.50 | |
| 94,033 EFT00 | 0000001089 | 01-0100-4000-41020 | PROMOTION & MEALS | MEETING MILEAGE+PARKING | \$8.10 | |
| 94,033 EFT00 | 0000001089 | 01-0100-4000-41020 | PROMOTION & MEALS | MEETING MILEAGE+PARKING | \$164.01 | |
| 94,033 EFT00 | 0000001089 | 01-0100-4000-41020 | PROMOTION & MEALS | MEETING MILEAGE+PARKING | \$27.02 | |
| 94,033 EFT00 | 0000001089 | 01-0100-4000-41020 | PROMOTION & MEALS | MEETING MILEAGE+PARKING | \$277.87 | |
| 94,033 EFT00 | 0000001089 | 01-0100-4000-41020 | PROMOTION & MEALS | MEETING MILEAGE+PARKING | \$17.74 | |
| 94,033 EFT00 | 0000001089 | 01-0100-4000-41020 | PROMOTION & MEALS | MEETING MILEAGE+PARKING | \$205.79 | |
| 94,033 EFT00 | 0000001089 | 01-0100-4000-41020 | PROMOTION & MEALS | MEETING MILEAGE+PARKING | \$69.24 | |
| 94,033 EFT00 | 0000001089 | 01-0100-4000-41020 | PROMOTION & MEALS | MEETING MILEAGE+PARKING | \$52.23 | |
| 94,033 EFT00 | 0000001089 | 01-0100-4000-41020 | PROMOTION & MEALS | MEETING MILEAGE+PARKING | \$26.09 | |
| 94,033 EFT00 | 0000001089 | 01-0000-0200-00320 | HST RECEIVABLE (PST 78%, GST 100%) | MEETING MILEAGE+PARKING | \$18.11 | |

| VENDOR/VOUCHER# | CHEQUE # | ACCOUNT | ACCOUNT DESCRIPTION | TRANSACTION DESCRIPTION | DEBITS | CREDITS |
|-----------------------|----------------|--------------------|------------------------------------|-----------------------------|---------------|------------|
| 94,033 E | FT000000001089 | 01-0000-0200-00320 | HST RECEIVABLE (PST 78%, GST 100%) | MEETING MILEAGE+PARKING | \$2.30 | |
| 94,033 E | FT000000001089 | 01-0000-0200-00320 | HST RECEIVABLE (PST 78%, GST 100%) | MEETING MILEAGE+PARKING | \$0.90 | |
| 94,033 E | FT000000001089 | 01-0000-0200-00320 | HST RECEIVABLE (PST 78%, GST 100%) | MEETING MILEAGE+PARKING | \$18.11 | |
| 94,033 E | FT000000001089 | 01-0000-0200-00320 | HST RECEIVABLE (PST 78%, GST 100%) | MEETING MILEAGE+PARKING | \$2.98 | |
| 94,033 E | FT000000001089 | 01-0000-0200-00320 | HST RECEIVABLE (PST 78%, GST 100%) | MEETING MILEAGE+PARKING | \$30.69 | |
| 94,033 E | FT000000001089 | 01-0000-0200-00320 | HST RECEIVABLE (PST 78%, GST 100%) | MEETING MILEAGE+PARKING | \$1.96 | |
| 94,033 E | FT000000001089 | 01-0000-0200-00320 | HST RECEIVABLE (PST 78%, GST 100%) | MEETING MILEAGE+PARKING | \$22.73 | |
| 94,033 E | FT000000001089 | 01-0000-0200-00320 | HST RECEIVABLE (PST 78%, GST 100%) | MEETING MILEAGE+PARKING | \$6.55 | |
| 94,033 E | FT000000001089 | 01-0000-0200-00320 | HST RECEIVABLE (PST 78%, GST 100%) | MEETING MILEAGE+PARKING | \$5.77 | |
| 94,033 E | FT000000001089 | 01-0000-0200-00320 | HST RECEIVABLE (PST 78%, GST 100%) | MEETING MILEAGE+PARKING | \$2.88 | |
| 94,033 E | FT000000001089 | 01-0000-2020-00000 | ACCOUNTS PAYABLE - GENERAL CONTROL | MEETING MILEAGE+PARKING | \$0.00 | \$1,150.58 |
| COMMISSIONAIRES | | | | | | |
| 94,034 E | FT000000001090 | 01-1000-4240-41505 | PARKING ENFORCEMENT CONTRACT | PARKING ENFORCE 10/06-10/19 | \$1,144.93 | |
| 94,034 E | FT000000001090 | 01-0000-0200-00320 | HST RECEIVABLE (PST 78%, GST 100%) | PARKING ENFORCE 10/06-10/19 | \$126.47 | |
| 94,034 E | FT000000001090 | 01-0000-2020-00000 | ACCOUNTS PAYABLE - GENERAL CONTROL | PARKING ENFORCE 10/06-10/19 | \$0.00 | \$1,271.40 |
| EMPLOYEE REIMBURSEN | 1ENT | | | | | |
| 94,013 E | FT000000001091 | 01-4500-4000-41020 | MEALS | FOOD ALLOWANCE 11/11 | \$13.50 | |
| 94,013 E | FT000000001091 | 01-0000-0200-00320 | HST RECEIVABLE (PST 78%, GST 100%) | FOOD ALLOWANCE 11/11 | \$1.50 | |
| 94,013 E | FT000000001091 | 01-0000-2020-00000 | ACCOUNTS PAYABLE - GENERAL CONTROL | FOOD ALLOWANCE 11/11 | \$0.00 | \$15.00 |
| MARK L. DORFMAN,PLAN | NNER INC. | | | | | |
| 93,954 E | FT000000001092 | 01-0900-4000-40880 | CONSULTING FEES | CONSULTING FEE OCT 1 | \$203.52 | |
| 93,954 E | FT000000001092 | 01-0000-0200-00320 | HST RECEIVABLE (PST 78%, GST 100%) | CONSULTING FEE OCT 1 | \$22.48 | |
| 93,954 E | FT000000001092 | 01-0000-2020-00000 | ACCOUNTS PAYABLE - GENERAL CONTROL | CONSULTING FEE OCT 1 | \$0.00 | \$226.00 |
| EASY WAY CLEANING PRO | ODUCTS LIM | | | | | |
| 94,065 E | FT000000001093 | 01-5100-4100-40210 | JANITORIAL SUPPLIES | JANITORIAL SUPPLIES | \$780.55 | |
| 94,065 E | FT000000001093 | 01-0000-0200-00325 | HST RECEIVABLE100% | JANITORIAL SUPPLIES | \$101.47 | |
| 94,065 E | FT000000001093 | 01-0000-2020-00000 | ACCOUNTS PAYABLE - GENERAL CONTROL | JANITORIAL SUPPLIES | \$0.00 | \$882.02 |
| 94,066 E | FT000000001093 | 01-5000-6020-40210 | JANITORIAL SUPPLIES | JANITORIAL SUPPLIES | \$228.21 | |
| 94,066 E | FT000000001093 | 01-0000-0200-00325 | HST RECEIVABLE100% | JANITORIAL SUPPLIES | \$29.67 | |
| 94,066 E | FT000000001093 | 01-0000-2020-00000 | ACCOUNTS PAYABLE - GENERAL CONTROL | JANITORIAL SUPPLIES | \$0.00 | \$257.88 |
| 94,067 E | FT000000001093 | 01-5200-4100-40210 | JANITORIAL SUPPLIES | JANITORIAL SUPPLIES | \$84.47 | |
| 94,067 E | FT000000001093 | 01-0000-0200-00325 | HST RECEIVABLE100% | JANITORIAL SUPPLIES | \$10.98 | |
| 94,067 E | FT000000001093 | 01-0000-2020-00000 | ACCOUNTS PAYABLE - GENERAL CONTROL | JANITORIAL SUPPLIES | \$0.00 | \$95.45 |
| ENGLOBE CORP. | | | | | | |
| 94,017 E | FT000000001094 | 01-0000-0250-60081 | GC11-02 CTY CHARLES W WATERMAIN | GEOTECH WORK-CHARLES ST | \$213.93 | |
| 94,017 E | FT000000001094 | 10-0000-3298-80000 | MATERIALS | GEOTECH WORK-CHARLES ST | \$3,379.98 | |
| 94,017 E | FT000000001094 | 01-0000-0200-00320 | HST RECEIVABLE (PST 78%, GST 100%) | GEOTECH WORK-CHARLES ST | \$23.63 | |
| 94,017 E | FT000000001094 | 01-0000-0200-00320 | HST RECEIVABLE (PST 78%, GST 100%) | GEOTECH WORK-CHARLES ST | \$373.34 | |
| 94,017 E | FT000000001094 | 01-0000-2020-00000 | ACCOUNTS PAYABLE - GENERAL CONTROL | GEOTECH WORK-CHARLES ST | \$0.00 | \$3,990.88 |
| ERTH HOLDINGS INC. | | | | | | |

| VENDOR/VOUCHER# | CHEQUE # | ACCOUNT | ACCOUNT DESCRIPTION | TRANSACTION DESCRIPTION | DEBITS | CREDITS |
|---------------------|-----------------|--------------------|------------------------------------|--------------------------------|---------------|------------|
| 94,016 E | FT000000001095 | 10-0000-3265-80000 | MATERIALS | DETECTION LOOPS-CHARLES&THAMES | \$2,722.99 | |
| 94,016 E | FT000000001095 | 01-0000-0200-00320 | HST RECEIVABLE (PST 78%, GST 100%) | DETECTION LOOPS-CHARLES&THAMES | \$300.77 | |
| 94,016 E | FT000000001095 | 01-0000-2020-00000 | ACCOUNTS PAYABLE - GENERAL CONTROL | DETECTION LOOPS-CHARLES&THAMES | \$0.00 | \$3,023.76 |
| FASTENAL CANADA *** | | | | | | |
| 94,011 | FT000000001096 | 01-4500-4000-41650 | SMALL TOOLS & SAFETY EQUIP | SLING | \$59.09 | |
| 94,011 E | FT000000001096 | 01-0000-0200-00320 | HST RECEIVABLE (PST 78%, GST 100%) | SLING | \$6.53 | |
| 94,011 E | FT000000001096 | 01-0000-2020-00000 | ACCOUNTS PAYABLE - GENERAL CONTROL | SLING | \$0.00 | \$65.62 |
| GRA - HAM ENERGY | | | | | | |
| 93,933 E | EFT000000001097 | 01-3000-4000-41470 | VEHICLE FUEL | FIRE DEPT FUEL | \$73.42 | |
| 93,933 E | EFT000000001097 | 01-0000-0200-00320 | HST RECEIVABLE (PST 78%, GST 100%) | FIRE DEPT FUEL | \$8.11 | |
| 93,933 E | EFT000000001097 | 01-0000-2020-00000 | ACCOUNTS PAYABLE - GENERAL CONTROL | FIRE DEPT FUEL | \$0.00 | \$81.53 |
| 93,996 E | EFT000000001097 | 01-4500-4230-41420 | FUEL- GASOLINE | REGULAR GAS | \$850.67 | |
| 93,996 E | EFT000000001097 | 01-0000-0200-00320 | HST RECEIVABLE (PST 78%, GST 100%) | REGULAR GAS | \$93.96 | |
| 93,996 E | EFT000000001097 | 01-0000-2020-00000 | ACCOUNTS PAYABLE - GENERAL CONTROL | REGULAR GAS | \$0.00 | \$944.63 |
| 93,997 E | EFT000000001097 | 01-4500-4230-41460 | DIESEL FUEL CLRED - UNLIC VEH | COLORED DIESEL | \$590.45 | |
| 93,997 E | EFT000000001097 | 01-0000-0200-00320 | HST RECEIVABLE (PST 78%, GST 100%) | COLORED DIESEL | \$65.22 | |
| 93,997 E | EFT000000001097 | 01-0000-2020-00000 | ACCOUNTS PAYABLE - GENERAL CONTROL | COLORED DIESEL | \$0.00 | \$655.67 |
| 93,998 E | EFT000000001097 | 01-4500-4230-41440 | DIESEL FUEL CLR - LIC VEH | CLEAR DIESEL | \$501.69 | |
| 93,998 E | EFT000000001097 | 01-0000-0200-00320 | HST RECEIVABLE (PST 78%, GST 100%) | CLEAR DIESEL | \$55.41 | |
| 93,998 E | EFT000000001097 | 01-0000-2020-00000 | ACCOUNTS PAYABLE - GENERAL CONTROL | CLEAR DIESEL | \$0.00 | \$557.10 |
| 93,999 E | EFT000000001097 | 01-4500-4230-41460 | DIESEL FUEL CLRED - UNLIC VEH | COLORED DIESEL | \$348.79 | |
| 93,999 E | EFT000000001097 | 01-0000-0200-00320 | HST RECEIVABLE (PST 78%, GST 100%) | COLORED DIESEL | \$38.53 | |
| 93,999 E | EFT000000001097 | 01-0000-2020-00000 | ACCOUNTS PAYABLE - GENERAL CONTROL | COLORED DIESEL | \$0.00 | \$387.32 |
| 94,000 E | EFT000000001097 | 01-4500-4230-41440 | DIESEL FUEL CLR - LIC VEH | CLEAR DIESEL | \$428.70 | |
| 94,000 E | EFT000000001097 | 01-0000-0200-00320 | HST RECEIVABLE (PST 78%, GST 100%) | CLEAR DIESEL | \$47.36 | |
| 94,000 E | EFT000000001097 | 01-0000-2020-00000 | ACCOUNTS PAYABLE - GENERAL CONTROL | CLEAR DIESEL | \$0.00 | \$476.06 |
| 94,001 E | EFT000000001097 | 01-4500-4230-41420 | FUEL- GASOLINE | REGULAR GAS | \$488.04 | |
| 94,001 E | EFT000000001097 | 01-0000-0200-00320 | HST RECEIVABLE (PST 78%, GST 100%) | REGULAR GAS | \$53.91 | |
| 94,001 E | EFT000000001097 | 01-0000-2020-00000 | ACCOUNTS PAYABLE - GENERAL CONTROL | REGULAR GAS | \$0.00 | \$541.95 |
| 94,002 E | EFT000000001097 | 01-4500-4230-41420 | FUEL- GASOLINE | REGULAR GAS | \$580.13 | |
| 94,002 E | EFT000000001097 | 01-0000-0200-00320 | HST RECEIVABLE (PST 78%, GST 100%) | REGULAR GAS | \$64.08 | |
| 94,002 E | EFT000000001097 | 01-0000-2020-00000 | ACCOUNTS PAYABLE - GENERAL CONTROL | REGULAR GAS | \$0.00 | \$644.21 |
| 94,003 E | EFT000000001097 | 01-4500-4230-41460 | DIESEL FUEL CLRED - UNLIC VEH | COLORED DIESEL | \$1,122.45 | |
| 94,003 E | EFT000000001097 | 01-0000-0200-00320 | HST RECEIVABLE (PST 78%, GST 100%) | COLORED DIESEL | \$123.99 | |
| 94,003 E | EFT000000001097 | 01-0000-2020-00000 | ACCOUNTS PAYABLE - GENERAL CONTROL | COLORED DIESEL | \$0.00 | \$1,246.44 |
| 94,004 E | EFT000000001097 | 01-4500-4230-41440 | DIESEL FUEL CLR - LIC VEH | CLEAR DIESEL | \$1,474.81 | |
| 94,004 E | EFT000000001097 | 01-0000-0200-00320 | HST RECEIVABLE (PST 78%, GST 100%) | CLEAR DIESEL | \$162.90 | |
| 94,004 E | EFT000000001097 | 01-0000-2020-00000 | ACCOUNTS PAYABLE - GENERAL CONTROL | CLEAR DIESEL | \$0.00 | \$1,637.71 |
| 94,005 E | EFT000000001097 | 01-4500-4230-46431 | VEHICLE MAINTENANCE | DEF FLUID | \$183.12 | |
| 94,005 E | EFT000000001097 | 01-0000-0200-00320 | HST RECEIVABLE (PST 78%, GST 100%) | DEF FLUID | \$20.22 | |

| VENDOR/VOUCHER# CHEQU | JE # ACCOUNT | ACCOUNT DESCRIPTION | TRANSACTION DESCRIPTION | <u>DEBITS</u> | <u>CREDITS</u> |
|--------------------------------|----------------------------------|---|--------------------------|---------------|----------------|
| 94,005 EFT0000000 | 001097 | ACCOUNTS PAYABLE - GENERAL CONTROL | DEF FLUID | \$0.00 | \$203.34 |
| 94,055 EFT0000000 | 001097 | VEHICLE FUEL | PARKS FUEL | \$151.96 | |
| 94,055 EFT0000000 | 001097 | HST RECEIVABLE100% | PARKS FUEL | \$19.75 | |
| 94,055 EFT0000000 | 001097 | ACCOUNTS PAYABLE - GENERAL CONTROL | PARKS FUEL | \$0.00 | \$171.71 |
| GUNN'S HILL ARTISAN CHEESE LTD | | | | | |
| 93,931 EFT0000000 | 001098 | GIFT SHOP SUPPLIES | GIFT SHOP SUPPLIES | \$208.22 | |
| 93,931 EFT0000000 | 001098 | ACCOUNTS PAYABLE - GENERAL CONTROL | GIFT SHOP SUPPLIES | \$0.00 | \$208.22 |
| HM PIPE PRODUCTS INC | | | | | |
| 93,991 EFT0000000 | 001099 | MATERIALS-HARDTOP MAINT, PATCHING & SPRAYIN | CATCH BASIN SUPPLIES | \$167.90 | |
| 93,991 EFT0000000 | 001099 01-0000-0200-00320 | HST RECEIVABLE (PST 78%, GST 100%) | CATCH BASIN SUPPLIES | \$18.55 | |
| 93,991 EFT0000000 | 001099 01-0000-2020-00000 | ACCOUNTS PAYABLE - GENERAL CONTROL | CATCH BASIN SUPPLIES | \$0.00 | \$186.45 |
| 93,992 EFT0000000 | 001099 01-4500-4220-80000 | MATERIALS-SIDEWALK REPAIRS | CATCH BASIN PARTS | \$964.68 | |
| 93,992 EFT0000000 | 001099 01-4500-4130-80000 | MATERIALS-HARDTOP MAINT, PATCHING & SPRAYIN | CATCH BASIN PARTS | \$4,626.01 | |
| 93,992 EFT0000000 | 001099 | HST RECEIVABLE (PST 78%, GST 100%) | CATCH BASIN PARTS | \$106.56 | |
| 93,992 EFT0000000 | 001099 | HST RECEIVABLE (PST 78%, GST 100%) | CATCH BASIN PARTS | \$510.97 | |
| 93,992 EFT0000000 | 001099 01-0000-2020-00000 | ACCOUNTS PAYABLE - GENERAL CONTROL | CATCH BASIN PARTS | \$0.00 | \$6,208.22 |
| 94,007 EFT0000000 | 001099 01-4500-4130-80000 | MATERIALS-HARDTOP MAINT, PATCHING & SPRAYIN | CATCH BASIN PARTS | \$1,154.98 | |
| 94,007 EFT0000000 | 001099 01-4500-4123-80000 | MATERIALS-ROADSIDE MAINT, CATCHBASINS | CATCH BASIN PARTS | \$732.67 | |
| 94,007 EFT0000000 | 001099 | HST RECEIVABLE (PST 78%, GST 100%) | CATCH BASIN PARTS | \$127.57 | |
| 94,007 EFT0000000 | 001099 01-0000-0200-00320 | HST RECEIVABLE (PST 78%, GST 100%) | CATCH BASIN PARTS | \$80.93 | |
| 94,007 EFT0000000 | 001099 01-0000-2020-00000 | ACCOUNTS PAYABLE - GENERAL CONTROL | CATCH BASIN PARTS | \$0.00 | \$2,096.15 |
| INGERSOLL RENT-ALL *** | | | | | |
| 93,989 EFT0000000 | 001100 01-4500-4000-40270 | NEW EQUIPMENT | GUARDIAN BLADE | \$763.10 | |
| 93,989 EFT0000000 | 001100 01-0000-0200-00320 | HST RECEIVABLE (PST 78%, GST 100%) | GUARDIAN BLADE | \$84.29 | |
| 93,989 EFT0000000 | 001100 01-0000-2020-00000 | ACCOUNTS PAYABLE - GENERAL CONTROL | GUARDIAN BLADE | \$0.00 | \$847.39 |
| 94,052 EFT0000000 | 001100 01-5000-6050-41530 | EQUIP REPAIRS & MAINT | CHAIN SHARPENING | \$38.85 | |
| 94,052 EFT0000000 | 001100 01-0000-0200-00325 | HST RECEIVABLE100% | CHAIN SHARPENING | \$5.05 | |
| 94,052 EFT0000000 | 001100 | ACCOUNTS PAYABLE - GENERAL CONTROL | CHAIN SHARPENING | \$0.00 | \$43.90 |
| 94,053 EFT0000000 | 001100 01-5000-6050-40270 | NEW EQUIPMENT | HEDGE TRIMMER ATTACHMENT | \$313.45 | |
| 94,053 EFT0000000 | 001100 01-0000-0200-00325 | HST RECEIVABLE100% | HEDGE TRIMMER ATTACHMENT | \$40.75 | |
| 94,053 EFT0000000 | 001100 01-0000-2020-00000 | ACCOUNTS PAYABLE - GENERAL CONTROL | HEDGE TRIMMER ATTACHMENT | \$0.00 | \$354.20 |
| 94,054 EFT0000000 | 001100 01-5000-6050-40320 | FIRST AID SAFETY SUPPLIES | EAR PLUGS | \$43.95 | |
| 94,054 EFT0000000 | 001100 01-0000-0200-00325 | HST RECEIVABLE100% | EAR PLUGS | \$5.71 | |
| 94,054 EFT0000000 | 001100 01-0000-2020-00000 | ACCOUNTS PAYABLE - GENERAL CONTROL | EAR PLUGS | \$0.00 | \$49.66 |
| JC GRAPHICS | | | | | |
| 93,946 EFT0000000 | 001101 40-8000-6900-40570 | MIDNIGHT MADNESS | MOONLIT MADNESS | \$447.74 | |
| 93,946 EFT0000000 | 001101 | HST RECEIVABLE (PST 78%, GST 100%) | MOONLIT MADNESS | \$49.46 | |
| 93,946 EFT0000000 | 001101 | ACCOUNTS PAYABLE - GENERAL CONTROL | MOONLIT MADNESS | \$0.00 | \$497.20 |
| KONECRANES CANADA INC. | | | | | |
| 93,982 EFT0000000 | 001102 10-0000-3419-80000 | MATERIALS | JIBCRANE REPAIR | \$18,134.62 | |

| VENDOR/VOUCHER# | CHEQUE # | <u>ACCOUNT</u> | ACCOUNT DESCRIPTION | TRANSACTION DESCRIPTION | <u>DEBITS</u> | <u>CREDITS</u> |
|-----------------------|-----------------|--------------------|------------------------------------|------------------------------|---------------|----------------|
| • | | 01-0000-0200-00320 | HST RECEIVABLE (PST 78%, GST 100%) | JIBCRANE REPAIR | \$2,003.06 | |
| • | EFT000000001102 | 01-0000-2020-00000 | ACCOUNTS PAYABLE - GENERAL CONTROL | JIBCRANE REPAIR | \$0.00 | \$20,137.68 |
| LEVACS | | | | | | |
| · | | 01-1000-4000-41160 | HONOURS & AWARDS | PLQUE | \$81.41 | |
| • | | 01-0000-0200-00320 | HST RECEIVABLE (PST 78%, GST 100%) | PLQUE | \$8.99 | |
| • | | 01-0000-2020-00000 | ACCOUNTS PAYABLE - GENERAL CONTROL | PLQUE | \$0.00 | \$90.40 |
| LONDON FIRE EQUIPME | | | | | 4 | |
| • | | 01-5000-6020-41530 | EQUIPMENT REPAIRS & MAINTENANCE | FIRE INSPECT-ARENA | \$1,180.80 | |
| · | | 01-0000-0200-00325 | HST RECEIVABLE100% | FIRE INSPECT-ARENA | \$153.50 | |
| • | | 01-0000-2020-00000 | ACCOUNTS PAYABLE - GENERAL CONTROL | FIRE INSPECT-ARENA | \$0.00 | \$1,334.30 |
| • | | 01-5200-4100-41700 | BLDG REPAIRS AND MAINT | FIRE INSPECT-FUSION | \$937.70 | |
| · | | 01-0000-0200-00325 | HST RECEIVABLE100% | FIRE INSPECT-FUSION | \$121.90 | |
| · | | 01-0000-2020-00000 | ACCOUNTS PAYABLE - GENERAL CONTROL | FIRE INSPECT-FUSION | \$0.00 | \$1,059.60 |
| • | | 01-5000-6050-41550 | MAINTENANCE CONTRACTS | PARK SHOP FIRE EXT. MAINT | \$468.50 | |
| • | | 01-0000-0200-00325 | HST RECEIVABLE100% | PARK SHOP FIRE EXT. MAINT | \$60.91 | |
| • | | 01-0000-2020-00000 | ACCOUNTS PAYABLE - GENERAL CONTROL | PARK SHOP FIRE EXT. MAINT | \$0.00 | \$529.41 |
| TIM LOVETT INSTALLATI | | | | | | |
| 93,918 | EFT000000001105 | 01-2000-4025-41530 | EQUIPMENT REPAIRS & MAINTENANCE | TOWN HALL ESA REPAIR | \$351.08 | |
| 93,918 | EFT000000001105 | 01-0000-0200-00320 | HST RECEIVABLE (PST 78%, GST 100%) | TOWN HALL ESA REPAIR | \$38.78 | |
| 93,918 | EFT000000001105 | 01-0000-2020-00000 | ACCOUNTS PAYABLE - GENERAL CONTROL | TOWN HALL ESA REPAIR | \$0.00 | \$389.86 |
| 94,057 | EFT000000001105 | 01-5000-6050-41700 | BLDG REPAIRS AND MAINT | BLDG EXTERIOR FLOOD LIGHT | \$947.51 | |
| 94,057 | EFT000000001105 | 01-0000-0200-00325 | HST RECEIVABLE100% | BLDG EXTERIOR FLOOD LIGHT | \$123.18 | |
| 94,057 | EFT000000001105 | 01-0000-2020-00000 | ACCOUNTS PAYABLE - GENERAL CONTROL | BLDG EXTERIOR FLOOD LIGHT | \$0.00 | \$1,070.69 |
| LWR AUTOMOTIVE | | | | | | |
| 94,035 | EFT000000001106 | 01-5000-6110-40420 | PROGRAM SUPPLIES | CABLE TIES | \$1,152.67 | |
| 94,035 | EFT000000001106 | 01-0000-0200-00325 | HST RECEIVABLE100% | CABLE TIES | \$149.85 | |
| 94,035 | EFT000000001106 | 01-0000-2020-00000 | ACCOUNTS PAYABLE - GENERAL CONTROL | CABLE TIES | \$0.00 | \$1,302.52 |
| EMPLOYEE REIMBURSE | MENT | | | | | |
| 93,947 | EFT000000001107 | 01-1002-4000-40620 | MILEAGE | MILEAGE-IT | \$39.70 | |
| 93,947 | EFT000000001107 | 01-0000-0200-00320 | HST RECEIVABLE (PST 78%, GST 100%) | MILEAGE-IT | \$4.38 | |
| 93,947 | EFT000000001107 | 01-0000-2020-00000 | ACCOUNTS PAYABLE - GENERAL CONTROL | MILEAGE-IT | \$0.00 | \$44.08 |
| 93,948 | EFT000000001107 | 01-1002-4000-40620 | MILEAGE | MILEAGE-IT | \$28.62 | |
| 93,948 | EFT000000001107 | 01-0000-0200-00320 | HST RECEIVABLE (PST 78%, GST 100%) | MILEAGE-IT | \$3.16 | |
| 93,948 | EFT000000001107 | 01-0000-2020-00000 | ACCOUNTS PAYABLE - GENERAL CONTROL | MILEAGE-IT | \$0.00 | \$31.78 |
| 93,949 | EFT000000001107 | 01-1002-4000-40620 | MILEAGE | MILEAGE-IT | \$322.15 | |
| 93,949 | EFT000000001107 | 01-0000-0200-00320 | HST RECEIVABLE (PST 78%, GST 100%) | MILEAGE-IT | \$35.59 | |
| 93,949 | EFT000000001107 | 01-0000-2020-00000 | ACCOUNTS PAYABLE - GENERAL CONTROL | MILEAGE-IT | \$0.00 | \$357.74 |
| EMPLOYEE REIMBURSE | MENT | | | | | |
| 94,069 | EFT000000001108 | 01-5100-6070-40630 | STAFF TRAINING | CANFIT+YOGA ALLIANCE RENEWAL | \$78.00 | |
| 94,069 | EFT000000001108 | 01-5100-6070-40600 | MEMBERSHIP FEES | CANFIT+YOGA ALLIANCE RENEWAL | \$50.00 | |
| | | | | | | |

| VENDOR/VOUCHER # | CHEQUE # | ACCOUNT | ACCOUNT DESCRIPTION | TRANSACTION DESCRIPTION | DEBITS | <u>CREDITS</u> |
|-----------------------|-----------------|--------------------|---|------------------------------|---------------|----------------|
| 94,069 | EFT000000001108 | 01-0000-0400-00280 | PREPAID EXPENSES | CANFIT+YOGA ALLIANCE RENEWAL | \$65.00 | |
| 94,069 | EFT000000001108 | 01-0000-0200-00325 | HST RECEIVABLE100% | CANFIT+YOGA ALLIANCE RENEWAL | \$10.14 | |
| 94,069 | EFT000000001108 | 01-0000-2020-00000 | ACCOUNTS PAYABLE - GENERAL CONTROL | CANFIT+YOGA ALLIANCE RENEWAL | \$0.00 | \$203.14 |
| AL McCULLOCH'S LOCK S | SERVICE | | | | | |
| 94,059 | EFT000000001109 | 01-5000-6020-41700 | BLDG REPAIRS & MAINT | ARENA KEY CUTTING | \$192.00 | |
| 94,059 | EFT000000001109 | 01-0000-0200-00325 | HST RECEIVABLE100% | ARENA KEY CUTTING | \$24.96 | |
| 94,059 | EFT000000001109 | 01-0000-2020-00000 | ACCOUNTS PAYABLE - GENERAL CONTROL | ARENA KEY CUTTING | \$0.00 | \$216.96 |
| MILLCREEK PRINTING IN | С | | | | | |
| 93,925 | EFT000000001110 | 01-1001-4000-41010 | GRAPHICS & PRINTING | PARA TRANSIT TICKETS | \$397.99 | |
| 93,925 | EFT000000001110 | 01-0000-0200-00320 | HST RECEIVABLE (PST 78%, GST 100%) | PARA TRANSIT TICKETS | \$43.96 | |
| 93,925 | EFT000000001110 | 01-0000-2020-00000 | ACCOUNTS PAYABLE - GENERAL CONTROL | PARA TRANSIT TICKETS | \$0.00 | \$441.95 |
| MISTER SAFETY SHOES (| FORMERLY | | | | | |
| 93,932 | EFT000000001111 | 01-3000-4100-40290 | UNIFORMS AND CLOTHING | FIRE DEPT MAINT. CLOTHING | \$59.48 | |
| 93,932 | EFT000000001111 | 01-0000-0200-00320 | HST RECEIVABLE (PST 78%, GST 100%) | FIRE DEPT MAINT. CLOTHING | \$6.57 | |
| 93,932 | EFT000000001111 | 01-0000-2020-00000 | ACCOUNTS PAYABLE - GENERAL CONTROL | FIRE DEPT MAINT. CLOTHING | \$0.00 | \$66.05 |
| EMPLOYEE REIMBURSEN | MENT | | | | | |
| 94,025 | EFT000000001112 | 10-0000-3272-80010 | LABOUR & BURDON | MILEAGE-ENG | \$198.47 | |
| 94,025 | EFT000000001112 | 01-0000-0200-00320 | HST RECEIVABLE (PST 78%, GST 100%) | MILEAGE-ENG | \$21.93 | |
| 94,025 | EFT000000001112 | 01-0000-2020-00000 | ACCOUNTS PAYABLE - GENERAL CONTROL | MILEAGE-ENG | \$0.00 | \$220.40 |
| M.V.H. METAL PRODUC | TS INC. | | | | | |
| 93,987 | EFT000000001113 | 01-4500-4130-80000 | MATERIALS-HARDTOP MAINT, PATCHING & SPRAYIN | COLD PATCH | \$71.23 | |
| 93,987 | EFT000000001113 | 01-0000-0200-00320 | HST RECEIVABLE (PST 78%, GST 100%) | COLD PATCH | \$7.87 | |
| 93,987 | EFT000000001113 | 01-0000-2020-00000 | ACCOUNTS PAYABLE - GENERAL CONTROL | COLD PATCH | \$0.00 | \$79.10 |
| EMPLOYEE REIMBURSEN | MENT | | | | | |
| 94,070 | EFT000000001114 | 01-5100-6060-40620 | MILEAGE | PRO AQUA CONF EXP | \$153.98 | |
| 94,070 | EFT000000001114 | 01-5100-6060-40620 | MILEAGE | PRO AQUA CONF EXP | \$40.00 | |
| 94,070 | EFT000000001114 | 01-5100-6060-40420 | PROGRAM SUPPLIES | PRO AQUA CONF EXP | \$66.42 | |
| 94,070 | EFT000000001114 | 01-0000-0200-00325 | HST RECEIVABLE100% | PRO AQUA CONF EXP | \$20.02 | |
| 94,070 | EFT000000001114 | 01-0000-0200-00325 | HST RECEIVABLE100% | PRO AQUA CONF EXP | \$5.20 | |
| 94,070 | EFT000000001114 | 01-0000-0200-00325 | HST RECEIVABLE100% | PRO AQUA CONF EXP | \$0.66 | |
| 94,070 | EFT000000001114 | 01-0000-2020-00000 | ACCOUNTS PAYABLE - GENERAL CONTROL | PRO AQUA CONF EXP | \$0.00 | \$286.28 |
| NELLA CUTLERY (HAMIL | TON) INC | | | | | |
| 94,061 | EFT000000001115 | 01-5000-6020-41530 | EQUIPMENT REPAIRS & MAINTENANCE | BLADES SHARPENING | \$60.00 | |
| 94,061 | EFT000000001115 | 01-0000-0200-00325 | HST RECEIVABLE100% | BLADES SHARPENING | \$7.80 | |
| 94,061 | EFT000000001115 | 01-0000-2020-00000 | ACCOUNTS PAYABLE - GENERAL CONTROL | BLADES SHARPENING | \$0.00 | \$67.80 |
| NEW ERA GRAFIX INC | | | | | | |
| 94,038 | EFT000000001116 | 01-5100-6070-40290 | UNIFORMS AND CLOTHING | UNIFORM EMBROIDERY | \$61.25 | |
| 94,038 | EFT000000001116 | 01-0000-0200-00325 | HST RECEIVABLE100% | UNIFORM EMBROIDERY | \$7.96 | |
| 94,038 | EFT000000001116 | 01-0000-2020-00000 | ACCOUNTS PAYABLE - GENERAL CONTROL | UNIFORM EMBROIDERY | \$0.00 | \$69.21 |
| OLDE TYME TAXI | | | | | | |

| VENDOR/VOUCHER# | CHEQUE # | ACCOUNT | ACCOUNT DESCRIPTION | TRANSACTION DESCRIPTION | DEBITS | CREDITS |
|-----------------------|-----------------|--------------------|---|-------------------------|---------------|----------------|
| 93,939 | EFT000000001117 | 01-1001-4000-41560 | CONTRACTS | OCT PARA TAXI | \$5,707.16 | |
| 93,939 | EFT000000001117 | 01-0000-0200-00320 | HST RECEIVABLE (PST 78%, GST 100%) | OCT PARA TAXI | \$630.39 | |
| 93,939 | EFT000000001117 | 01-0000-2020-00000 | ACCOUNTS PAYABLE - GENERAL CONTROL | OCT PARA TAXI | \$0.00 | \$6,337.55 |
| ONTARIO SOUTHLAND I | RAILWAY INC. | | | | | |
| 93,984 | EFT000000001118 | 01-4500-4161-80000 | MATERIALS-SAFETY DEVICES, RR CROSSING | OCT FLASHING LIT MAINT. | \$3,267.99 | |
| 93,984 | EFT000000001118 | 01-0000-2020-00000 | ACCOUNTS PAYABLE - GENERAL CONTROL | OCT FLASHING LIT MAINT. | \$0.00 | \$3,267.99 |
| ONTARIO ONE CALL LTD |). | | | | | |
| 94,023 | EFT000000001119 | 01-4000-5020-41500 | CONTRACTED SERVICES | OCT LOCATES | \$154.42 | |
| 94,023 | EFT000000001119 | 01-0000-0200-00320 | HST RECEIVABLE (PST 78%, GST 100%) | OCT LOCATES | \$17.06 | |
| 94,023 | EFT000000001119 | 01-0000-2020-00000 | ACCOUNTS PAYABLE - GENERAL CONTROL | OCT LOCATES | \$0.00 | \$171.48 |
| OXFORD COUNTY *** | | | | | | |
| 93,914 | EFT000000001120 | 01-0000-2550-00940 | DEBT-HARRIS ST CTY BL5193-2010 | DB PMT 5215-2010 LAI | \$11,166.51 | |
| 93,914 | EFT000000001120 | 01-0000-2020-00000 | ACCOUNTS PAYABLE - GENERAL CONTROL | DB PMT 5215-2010 LAI | \$0.00 | \$11,166.51 |
| 93,915 | EFT000000001120 | 01-1600-4090-42400 | PRINCIPLE - DEBT REPAYMENT | DB PMT 5114-2009 | \$38,792.93 | |
| 93,915 | EFT000000001120 | 01-1600-4090-42500 | INTEREST - DEBT REPAYMENT | DB PMT 5114-2009 | \$766.16 | |
| 93,915 | EFT000000001120 | 01-0000-2550-00922 | DEBENTURE PAYABLE- COUNTY OXFORD 2009 | DB PMT 5114-2009 | \$39,559.09 | |
| 93,915 | EFT000000001120 | 01-0000-0200-00275 | AMOUNTS TO BE RECOVERED IN FUTURE YRS | DB PMT 5114-2009 | \$0.00 | \$39,559.09 |
| 93,915 | EFT000000001120 | 01-0000-2020-00000 | ACCOUNTS PAYABLE - GENERAL CONTROL | DB PMT 5114-2009 | \$0.00 | \$39,559.09 |
| 93,922 | EFT000000001120 | 01-1600-4090-42400 | PRINCIPLE - DEBT REPAYMENT | DB PMT 5113-2009A | \$117,108.64 | |
| 93,922 | EFT000000001120 | 01-1600-4000-42500 | INTEREST - DEBT REPAYMENT | DB PMT 5113-2009A | \$30,985.68 | |
| 93,922 | EFT000000001120 | 01-0000-2550-00921 | DEBENTURE PAYABLE-CMHC 2009 | DB PMT 5113-2009A | \$148,094.32 | |
| 93,922 | EFT000000001120 | 01-0000-0200-00275 | AMOUNTS TO BE RECOVERED IN FUTURE YRS | DB PMT 5113-2009A | \$0.00 | \$148,094.32 |
| 93,922 | EFT000000001120 | 01-0000-2020-00000 | ACCOUNTS PAYABLE - GENERAL CONTROL | DB PMT 5113-2009A | \$0.00 | \$148,094.32 |
| 93,988 | EFT000000001120 | 01-4500-5000-40270 | NEW EQUIPMENT | RECYCLE BOXES | \$220.00 | |
| 93,988 | EFT000000001120 | 01-0000-2020-00000 | ACCOUNTS PAYABLE - GENERAL CONTROL | RECYCLE BOXES | \$0.00 | \$220.00 |
| 94,010 | EFT000000001120 | 01-4500-4130-80000 | MATERIALS-HARDTOP MAINT, PATCHING & SPRAYIN | 2019 CRACKSEALING | \$6,500.00 | |
| 94,010 | EFT000000001120 | 01-0000-2020-00000 | ACCOUNTS PAYABLE - GENERAL CONTROL | 2019 CRACKSEALING | \$0.00 | \$6,500.00 |
| OXFORD SAND & GRAV | EL LTD | | | | | |
| 94,006 | EFT000000001121 | 01-4500-4130-80000 | MATERIALS-HARDTOP MAINT, PATCHING & SPRAYIN | SAND | \$3,130.35 | |
| 94,006 | EFT000000001121 | 01-0000-0200-00320 | HST RECEIVABLE (PST 78%, GST 100%) | SAND | \$345.77 | |
| 94,006 | EFT000000001121 | 01-0000-2020-00000 | ACCOUNTS PAYABLE - GENERAL CONTROL | SAND | \$0.00 | \$3,476.12 |
| PACIFIC TIER SOLUTION | S INC | | | | | |
| 94,043 | EFT000000001122 | 10-0000-3580-80000 | MATERIALS | BOOK KING UPGRADE+MAINT | \$238.50 | |
| 94,043 | EFT000000001122 | 01-1002-4000-41550 | MAINTENANCE CONTRACTS | BOOK KING UPGRADE+MAINT | \$261.85 | |
| 94,043 | EFT000000001122 | 01-0000-0400-00280 | PREPAID EXPENSES | BOOK KING UPGRADE+MAINT | \$733.18 | |
| 94,043 | EFT000000001122 | 01-0000-0200-00325 | HST RECEIVABLE100% | BOOK KING UPGRADE+MAINT | \$31.01 | |
| 94,043 | EFT000000001122 | 01-0000-0200-00320 | HST RECEIVABLE (PST 78%, GST 100%) | BOOK KING UPGRADE+MAINT | \$28.92 | |
| 94,043 | EFT000000001122 | 01-0000-0200-00320 | HST RECEIVABLE (PST 78%, GST 100%) | BOOK KING UPGRADE+MAINT | \$80.98 | |
| 94,043 | EFT000000001122 | 01-0000-2020-00000 | ACCOUNTS PAYABLE - GENERAL CONTROL | BOOK KING UPGRADE+MAINT | \$0.00 | \$1,374.44 |
| REGIS AUTO PARTS | | | | | | |

| VENDOR/VOUCHER# | CHEQUE # | ACCOUNT | ACCOUNT DESCRIPTION | TRANSACTION DESCRIPTION | DEBITS | <u>CREDITS</u> |
|---------------------|----------------|--------------------|---|-------------------------------|---------------|----------------|
| 93,973 EF | FT000000001124 | 01-4500-4230-46402 | 940200 LEAF MACHINE | CLAMP | \$6.96 | |
| 93,973 EF | FT000000001124 | 01-0000-0200-00320 | HST RECEIVABLE (PST 78%, GST 100%) | CLAMP | \$0.77 | |
| 93,973 EF | FT000000001124 | 01-0000-2020-00000 | ACCOUNTS PAYABLE - GENERAL CONTROL | CLAMP | \$0.00 | \$7.73 |
| 93,974 EF | FT000000001124 | 01-4500-4230-46384 | 938400 T4-15 INTERNATIONAL TRUCK | PARTS | \$178.11 | |
| 93,974 EF | FT000000001124 | 01-0000-0200-00320 | HST RECEIVABLE (PST 78%, GST 100%) | PARTS | \$19.67 | |
| 93,974 EF | FT000000001124 | 01-0000-2020-00000 | ACCOUNTS PAYABLE - GENERAL CONTROL | PARTS | \$0.00 | \$197.78 |
| 93,975 EF | FT000000001124 | 01-4500-4230-46394 | 939400 NEW HOLLAND TRACTOR | PARTS | \$69.92 | |
| 93,975 EF | FT000000001124 | 01-0000-0200-00320 | HST RECEIVABLE (PST 78%, GST 100%) | PARTS | \$7.72 | |
| 93,975 EF | FT000000001124 | 01-0000-2020-00000 | ACCOUNTS PAYABLE - GENERAL CONTROL | PARTS | \$0.00 | \$77.64 |
| 93,976 EF | T000000001124 | 01-4500-4160-80000 | MATERIALS-SAFETY DEVICES, SIGNS, GUIDE RAIL | PARTS | \$3.46 | |
| 93,976 EF | T000000001124 | 01-0000-0200-00320 | HST RECEIVABLE (PST 78%, GST 100%) | PARTS | \$0.38 | |
| 93,976 EF | FT000000001124 | 01-0000-2020-00000 | ACCOUNTS PAYABLE - GENERAL CONTROL | PARTS | \$0.00 | \$3.84 |
| EMPLOYEE REIMBURSEM | ENT | | | | | |
| 94,014 EF | FT000000001125 | 01-4500-4000-41020 | MEALS | FOOD ALLOWANCE 11/11 | \$13.50 | |
| 94,014 EF | FT000000001125 | 01-0000-0200-00320 | HST RECEIVABLE (PST 78%, GST 100%) | FOOD ALLOWANCE 11/11 | \$1.50 | |
| 94,014 EF | FT000000001125 | 01-0000-2020-00000 | ACCOUNTS PAYABLE - GENERAL CONTROL | FOOD ALLOWANCE 11/11 | \$0.00 | \$15.00 |
| RICOH CANADA INC. | | | | | | |
| 93,993 EF | FT000000001126 | 01-4500-4000-40250 | PHOTOCOPIER | ENG COPIER ENVIRON LEVY | \$2.54 | |
| 93,993 EF | T000000001126 | 01-0000-0200-00320 | HST RECEIVABLE (PST 78%, GST 100%) | ENG COPIER ENVIRON LEVY | \$0.29 | |
| 93,993 EF | T000000001126 | 01-0000-2020-00000 | ACCOUNTS PAYABLE - GENERAL CONTROL | ENG COPIER ENVIRON LEVY | \$0.00 | \$2.83 |
| 94,019 EF | FT000000001126 | 01-3000-4000-40250 | PHOTOCOPIER | FIRE DEPT COPIER ENVIRON LEVY | \$25.44 | |
| 94,019 EF | FT000000001126 | 01-0000-0200-00320 | HST RECEIVABLE (PST 78%, GST 100%) | FIRE DEPT COPIER ENVIRON LEVY | \$2.81 | |
| 94,019 EF | FT000000001126 | 01-0000-2020-00000 | ACCOUNTS PAYABLE - GENERAL CONTROL | FIRE DEPT COPIER ENVIRON LEVY | \$0.00 | \$28.25 |
| 94,020 EF | FT000000001126 | 01-5200-6090-40250 | PHOTOCOPIER | FUSION COPIER ENVIRON. LEVY | \$25.00 | |
| 94,020 EF | FT000000001126 | 01-0000-0200-00325 | HST RECEIVABLE100% | FUSION COPIER ENVIRON. LEVY | \$3.25 | |
| 94,020 EF | T000000001126 | 01-0000-2020-00000 | ACCOUNTS PAYABLE - GENERAL CONTROL | FUSION COPIER ENVIRON. LEVY | \$0.00 | \$28.25 |
| 94,021 EF | FT000000001126 | 01-5100-4000-40250 | PHOTOCOPIER | VPCC COPIER ENVIRON LEVY | \$25.00 | |
| 94,021 EF | FT000000001126 | 01-0000-0200-00325 | HST RECEIVABLE100% | VPCC COPIER ENVIRON LEVY | \$3.25 | |
| 94,021 EF | FT000000001126 | 01-0000-2020-00000 | ACCOUNTS PAYABLE - GENERAL CONTROL | VPCC COPIER ENVIRON LEVY | \$0.00 | \$28.25 |
| 94,022 EF | FT000000001126 | 01-4000-4000-40250 | PHOTOCOPIER | ENG COPIER ENVIRON. LEVY | \$8.48 | |
| 94,022 EF | FT000000001126 | 01-4500-4000-40250 | PHOTOCOPIER | ENG COPIER ENVIRON. LEVY | \$8.49 | |
| 94,022 EF | T000000001126 | 01-3400-4000-40250 | PHOTOCOPIER | ENG COPIER ENVIRON. LEVY | \$8.48 | |
| 94,022 EF | T000000001126 | 01-0000-0200-00320 | HST RECEIVABLE (PST 78%, GST 100%) | ENG COPIER ENVIRON. LEVY | \$0.94 | |
| 94,022 EF | FT000000001126 | 01-0000-0200-00320 | HST RECEIVABLE (PST 78%, GST 100%) | ENG COPIER ENVIRON. LEVY | \$0.93 | |
| 94,022 EF | T000000001126 | 01-0000-0200-00320 | HST RECEIVABLE (PST 78%, GST 100%) | ENG COPIER ENVIRON. LEVY | \$0.93 | |
| 94,022 EF | FT000000001126 | 01-0000-2020-00000 | ACCOUNTS PAYABLE - GENERAL CONTROL | ENG COPIER ENVIRON. LEVY | \$0.00 | \$28.25 |
| EMPLOYEE REIMBURSEM | ENT | | | | | |
| 94,042 EF | T000000001127 | 01-5000-6100-40270 | NEW EQUIPMENT | SANTA VILLAGE DECORATION | \$788.65 | |
| 94,042 EF | T000000001127 | 01-0000-0200-00325 | HST RECEIVABLE100% | SANTA VILLAGE DECORATION | \$89.03 | |
| 94,042 EF | T000000001127 | 01-0000-2020-00000 | ACCOUNTS PAYABLE - GENERAL CONTROL | SANTA VILLAGE DECORATION | \$0.00 | \$877.68 |

| VENDOR/VOUCHER # CHEQUE # | <u>ACCOUNT</u> | ACCOUNT DESCRIPTION | TRANSACTION DESCRIPTION | DEBITS | CREDITS |
|------------------------------|----------------------|------------------------------------|-------------------------|---------------|----------|
| EMPLOYEE REIMBURSEMENT | | | | | |
| 93,950 EFT00000000112 | 8 01-1002-4000-40620 | MILEAGE | MILEAGE-IT | \$37.81 | |
| 93,950 EFT00000000112 | 8 01-0000-0200-00320 | HST RECEIVABLE (PST 78%, GST 100%) | MILEAGE-IT | \$4.18 | |
| 93,950 EFT00000000112 | 8 01-0000-2020-00000 | ACCOUNTS PAYABLE - GENERAL CONTROL | MILEAGE-IT | \$0.00 | \$41.99 |
| 93,951 EFT00000000112 | 8 01-1002-4000-40620 | MILEAGE | MILEAGE-IT | \$32.38 | |
| 93,951 EFT00000000112 | 8 01-0000-0200-00320 | HST RECEIVABLE (PST 78%, GST 100%) | MILEAGE-IT | \$3.58 | |
| 93,951 EFT00000000112 | 8 01-0000-2020-00000 | ACCOUNTS PAYABLE - GENERAL CONTROL | MILEAGE-IT | \$0.00 | \$35.96 |
| 93,952 EFT00000000112 | 8 01-1002-4000-40620 | MILEAGE | MILEAGE-IT | \$28.84 | |
| 93,952 EFT00000000112 | 8 01-0000-0200-00320 | HST RECEIVABLE (PST 78%, GST 100%) | MILEAGE-IT | \$3.18 | |
| 93,952 EFT00000000112 | 8 01-0000-2020-00000 | ACCOUNTS PAYABLE - GENERAL CONTROL | MILEAGE-IT | \$0.00 | \$32.02 |
| SIMPLY LINEN INC. | | | | | |
| 93,921 EFT00000000112 | 9 01-2000-4025-41540 | RENTAL | TOWN HALL MAT RENTAL | \$41.72 | |
| 93,921 EFT00000000112 | 9 01-0000-0200-00320 | HST RECEIVABLE (PST 78%, GST 100%) | TOWN HALL MAT RENTAL | \$4.62 | |
| 93,921 EFT00000000112 | 9 01-0000-2020-00000 | ACCOUNTS PAYABLE - GENERAL CONTROL | TOWN HALL MAT RENTAL | \$0.00 | \$46.34 |
| 93,928 EFT00000000112 | 9 01-6200-4100-41700 | BLDG REPAIRS & MAINTENANCE | MUSEUM MAT RENTAL | \$30.00 | |
| 93,928 EFT00000000112 | 9 01-0000-0200-00325 | HST RECEIVABLE100% | MUSEUM MAT RENTAL | \$3.90 | |
| 93,928 EFT00000000112 | 9 01-0000-2020-00000 | ACCOUNTS PAYABLE - GENERAL CONTROL | MUSEUM MAT RENTAL | \$0.00 | \$33.90 |
| 93,929 EFT00000000112 | 9 01-6200-4100-41700 | BLDG REPAIRS & MAINTENANCE | MUSEUM MAT RENTAL | \$30.00 | |
| 93,929 EFT00000000112 | 9 01-0000-0200-00325 | HST RECEIVABLE100% | MUSEUM MAT RENTAL | \$3.90 | |
| 93,929 EFT00000000112 | 9 01-0000-2020-00000 | ACCOUNTS PAYABLE - GENERAL CONTROL | MUSEUM MAT RENTAL | \$0.00 | \$33.90 |
| 93,930 EFT00000000112 | 9 01-6200-4100-41700 | BLDG REPAIRS & MAINTENANCE | MUSEUM MAT RENTAL | \$30.00 | |
| 93,930 EFT00000000112 | 9 01-0000-0200-00325 | HST RECEIVABLE100% | MUSEUM MAT RENTAL | \$3.90 | |
| 93,930 EFT00000000112 | 9 01-0000-2020-00000 | ACCOUNTS PAYABLE - GENERAL CONTROL | MUSEUM MAT RENTAL | \$0.00 | \$33.90 |
| SIROSKI DOOR AND HARDWARE | | | | | |
| 94,068 EFT00000000113 | 0 01-5100-4100-41530 | EQUIP REPAIRS & MAINT | VPCC DOOR REPAIR | \$376.95 | |
| 94,068 EFT00000000113 | 0 01-0000-0200-00325 | HST RECEIVABLE100% | VPCC DOOR REPAIR | \$49.00 | |
| 94,068 EFT00000000113 | 0 01-0000-2020-00000 | ACCOUNTS PAYABLE - GENERAL CONTROL | VPCC DOOR REPAIR | \$0.00 | \$425.95 |
| STAPLES ADVANTAGE | | | | | |
| 93,927 EFT00000000113 | 1 01-0100-4000-40200 | OFFICE SUPPLIES | OFFICE SUPPLIES | \$14.07 | |
| 93,927 EFT00000000113 | 1 01-1000-4000-40200 | OFFICE SUPPLIES | OFFICE SUPPLIES | \$71.14 | |
| 93,927 EFT00000000113 | 1 01-2000-4025-40210 | JANITORIAL SUPPLIES | OFFICE SUPPLIES | \$28.13 | |
| 93,927 EFT00000000113 | 1 01-0000-0200-00320 | HST RECEIVABLE (PST 78%, GST 100%) | OFFICE SUPPLIES | \$1.56 | |
| 93,927 EFT00000000113 | 1 01-0000-0200-00320 | HST RECEIVABLE (PST 78%, GST 100%) | OFFICE SUPPLIES | \$7.86 | |
| 93,927 EFT00000000113 | 1 01-0000-0200-00320 | HST RECEIVABLE (PST 78%, GST 100%) | OFFICE SUPPLIES | \$3.10 | |
| 93,927 EFT00000000113 | 1 01-0000-2020-00000 | ACCOUNTS PAYABLE - GENERAL CONTROL | OFFICE SUPPLIES | \$0.00 | \$125.86 |
| 94,026 EFT00000000113 | 1 01-3400-4000-40200 | OFFICE SUPPLIES | OFFICE SUPPLIES | \$33.91 | |
| 94,026 EFT00000000113 | 1 01-1000-4000-40200 | OFFICE SUPPLIES | OFFICE SUPPLIES | \$109.36 | |
| 94,026 EFT00000000113 | 1 01-0000-0200-00320 | HST RECEIVABLE (PST 78%, GST 100%) | OFFICE SUPPLIES | \$3.74 | |
| 94,026 EFT00000000113 | 1 01-0000-0200-00320 | HST RECEIVABLE (PST 78%, GST 100%) | OFFICE SUPPLIES | \$12.08 | |
| 94,026 EFT00000000113 | 1 01-0000-2020-00000 | ACCOUNTS PAYABLE - GENERAL CONTROL | OFFICE SUPPLIES | \$0.00 | \$159.09 |

| VENDOR/VOUCHER# | CHEQUE # | ACCOUNT | ACCOUNT DESCRIPTION | TRANSACTION DESCRIPTION | DEBITS | CREDITS |
|----------------------|-----------------|--------------------|---|-------------------------|---------------|------------|
| 94,027 | EFT000000001131 | 01-4000-4000-40200 | OFFICE SUPPLIES | OFFICE SUPPLIES | \$2.01 | |
| 94,027 | EFT000000001131 | 01-1000-4000-40200 | OFFICE SUPPLIES | OFFICE SUPPLIES | \$221.35 | |
| 94,027 | EFT000000001131 | 01-0100-4000-40200 | OFFICE SUPPLIES | OFFICE SUPPLIES | \$108.46 | |
| 94,027 | EFT000000001131 | 01-0000-0200-00320 | HST RECEIVABLE (PST 78%, GST 100%) | OFFICE SUPPLIES | \$0.23 | |
| 94,027 | EFT000000001131 | 01-0000-0200-00320 | HST RECEIVABLE (PST 78%, GST 100%) | OFFICE SUPPLIES | \$16.16 | |
| 94,027 | EFT000000001131 | 01-0000-0200-00320 | HST RECEIVABLE (PST 78%, GST 100%) | OFFICE SUPPLIES | \$11.98 | |
| 94,027 | EFT000000001131 | 01-0000-2020-00000 | ACCOUNTS PAYABLE - GENERAL CONTROL | OFFICE SUPPLIES | \$0.00 | \$360.19 |
| 94,028 | EFT000000001131 | 01-3000-4000-40200 | OFFICE SUPPLIES | OFFICE SUPPLIES | \$8.12 | |
| 94,028 1 | EFT000000001131 | 01-0000-0200-00320 | HST RECEIVABLE (PST 78%, GST 100%) | OFFICE SUPPLIES | \$0.90 | |
| 94,028 | EFT000000001131 | 01-0000-2020-00000 | ACCOUNTS PAYABLE - GENERAL CONTROL | OFFICE SUPPLIES | \$0.00 | \$9.02 |
| 94,029 8 | EFT000000001131 | 01-5100-4000-40200 | OFFICE SUPPLIES | OFFICE SUPPLIES | \$225.06 | |
| 94,029 8 | EFT000000001131 | 01-0000-0200-00325 | HST RECEIVABLE100% | OFFICE SUPPLIES | \$29.25 | |
| 94,029 8 | EFT000000001131 | 01-0000-2020-00000 | ACCOUNTS PAYABLE - GENERAL CONTROL | OFFICE SUPPLIES | \$0.00 | \$254.31 |
| 94,030 8 | EFT000000001131 | 01-5100-4000-40220 | TELEPHONE | OFFICE SUPPLIES | \$54.13 | |
| 94,030 8 | EFT000000001131 | 01-0000-0200-00325 | HST RECEIVABLE100% | OFFICE SUPPLIES | \$7.04 | |
| 94,030 8 | EFT000000001131 | 01-0000-2020-00000 | ACCOUNTS PAYABLE - GENERAL CONTROL | OFFICE SUPPLIES | \$0.00 | \$61.17 |
| 94,031 | EFT000000001131 | 01-5100-4000-40200 | OFFICE SUPPLIES | OFFICE SUPPLIES | \$37.65 | |
| 94,031 | EFT000000001131 | 01-0000-0200-00325 | HST RECEIVABLE100% | OFFICE SUPPLIES | \$4.89 | |
| 94,031 | EFT000000001131 | 01-0000-2020-00000 | ACCOUNTS PAYABLE - GENERAL CONTROL | OFFICE SUPPLIES | \$0.00 | \$42.54 |
| ST.MARYS CEMENT INC. | | | | | | |
| 93,985 [| EFT000000001132 | 01-0000-0250-61865 | UG19-552-285 THAMES N-ANODES | CONCRETE | \$101.53 | |
| 93,985 8 | EFT000000001132 | 01-0000-0250-61801 | GC19-489-DAVID-COND.PIPING | CONCRETE | \$185.48 | |
| 93,985 8 | EFT000000001132 | 01-4500-4130-80000 | MATERIALS-HARDTOP MAINT, PATCHING & SPRAYIN | CONCRETE | \$941.04 | |
| 93,985 1 | EFT000000001132 | 01-0000-0200-00320 | HST RECEIVABLE (PST 78%, GST 100%) | CONCRETE | \$11.21 | |
| 93,985 8 | EFT000000001132 | 01-0000-0200-00320 | HST RECEIVABLE (PST 78%, GST 100%) | CONCRETE | \$20.48 | |
| 93,985 8 | EFT000000001132 | 01-0000-0200-00320 | HST RECEIVABLE (PST 78%, GST 100%) | CONCRETE | \$103.94 | |
| 93,985 | EFT000000001132 | 01-0000-2020-00000 | ACCOUNTS PAYABLE - GENERAL CONTROL | CONCRETE | \$0.00 | \$1,363.68 |
| TALBOT MARKETING | | | | | | |
| 93,941 | EFT000000001133 | 01-1000-4000-41160 | HONOURS & AWARDS | 20-YR SERVICE PIN | \$153.98 | |
| 93,941 | EFT000000001133 | 01-0000-0200-00320 | HST RECEIVABLE (PST 78%, GST 100%) | 20-YR SERVICE PIN | \$17.01 | |
| 93,941 | EFT000000001133 | 01-0000-2020-00000 | ACCOUNTS PAYABLE - GENERAL CONTROL | 20-YR SERVICE PIN | \$0.00 | \$170.99 |
| EMPLOYEE REIMBURSEN | MENT | | | | | |
| 93,913 | EFT000000001134 | 01-7000-4000-40620 | MILEAGE | MILEAGE-ECON DEVEL | \$315.48 | |
| 93,913 | EFT000000001134 | 01-0000-0200-00320 | HST RECEIVABLE (PST 78%, GST 100%) | MILEAGE-ECON DEVEL | \$34.84 | |
| 93,913 | EFT000000001134 | 01-0000-2020-00000 | ACCOUNTS PAYABLE - GENERAL CONTROL | MILEAGE-ECON DEVEL | \$0.00 | \$350.32 |
| EMPLOYEE REIMBURSEN | MENT | | | | | |
| 93,953 1 | EFT000000001135 | 01-4000-4000-10130 | EMPLOYEE BENEFITS | MOVING EXP+MILEAGE | \$4,502.66 | |
| 93,953 1 | EFT000000001135 | 01-4000-4000-40270 | NEW EQUIPMENT | MOVING EXP+MILEAGE | \$43.75 | |
| 93,953 1 | EFT000000001135 | 01-4000-4000-40310 | FAX OPERATIONS | MOVING EXP+MILEAGE | \$5.40 | |
| 93,953 1 | EFT000000001135 | 01-4000-4000-40620 | MILEAGE | MOVING EXP+MILEAGE | \$353.08 | |

| VENDOR/VOUCHER# | CHEQUE # | <u>ACCOUNT</u> | ACCOUNT DESCRIPTION | TRANSACTION DESCRIPTION | DEBITS | <u>CREDITS</u> |
|----------------------|-----------------|--------------------|---|------------------------------|---------------|----------------|
| 93,953 E | EFT000000001135 | 01-0000-0200-00320 | HST RECEIVABLE (PST 78%, GST 100%) | MOVING EXP+MILEAGE | \$497.34 | |
| 93,953 E | EFT000000001135 | 01-0000-0200-00320 | HST RECEIVABLE (PST 78%, GST 100%) | MOVING EXP+MILEAGE | \$4.83 | |
| 93,953 E | EFT000000001135 | 01-0000-0200-00320 | HST RECEIVABLE (PST 78%, GST 100%) | MOVING EXP+MILEAGE | \$0.60 | |
| 93,953 E | EFT000000001135 | 01-0000-0200-00320 | HST RECEIVABLE (PST 78%, GST 100%) | MOVING EXP+MILEAGE | \$39.00 | |
| 93,953 E | EFT000000001135 | 01-0000-2020-00000 | ACCOUNTS PAYABLE - GENERAL CONTROL | MOVING EXP+MILEAGE | \$0.00 | \$5,446.66 |
| WALMSLEY BROS LTD | | | | | | |
| 94,012 E | EFT000000001136 | 01-4500-4130-80000 | MATERIALS-HARDTOP MAINT, PATCHING & SPRAYIN | OCT ASPHALT | \$9,829.20 | |
| 94,012 E | EFT000000001136 | 01-0000-0200-00320 | HST RECEIVABLE (PST 78%, GST 100%) | OCT ASPHALT | \$1,085.69 | |
| 94,012 E | EFT000000001136 | 01-0000-2020-00000 | ACCOUNTS PAYABLE - GENERAL CONTROL | OCT ASPHALT | \$0.00 | \$10,914.89 |
| WASTE CONNECTIONS O | F CANADA | | | | | |
| 94,047 E | EFT000000001137 | 01-5000-6020-41550 | MAINTENANCE CONTRACTS | NOV GARBAGE SERVICES | \$282.51 | |
| 94,047 E | EFT000000001137 | 01-5200-4100-41550 | MAINTENANCE CONTRACTS | NOV GARBAGE SERVICES | \$276.46 | |
| 94,047 E | EFT000000001137 | 01-5100-4100-41550 | MAINTENANCE CONTRACTS | NOV GARBAGE SERVICES | \$276.46 | |
| 94,047 E | EFT000000001137 | 01-5000-6040-41550 | MAINTENANCE CONTRACTS | NOV GARBAGE SERVICES | \$276.46 | |
| 94,047 E | EFT000000001137 | 01-5000-6050-41550 | MAINTENANCE CONTRACTS | NOV GARBAGE SERVICES | \$276.46 | |
| 94,047 E | EFT000000001137 | 01-3000-4100-41550 | MAINTENANCE CONTRACTS | NOV GARBAGE SERVICES | \$134.40 | |
| 94,047 E | EFT000000001137 | 01-0000-0200-00325 | HST RECEIVABLE100% | NOV GARBAGE SERVICES | \$36.73 | |
| 94,047 E | EFT000000001137 | 01-0000-0200-00325 | HST RECEIVABLE100% | NOV GARBAGE SERVICES | \$35.94 | |
| 94,047 E | EFT000000001137 | 01-0000-0200-00325 | HST RECEIVABLE100% | NOV GARBAGE SERVICES | \$35.94 | |
| 94,047 E | EFT000000001137 | 01-0000-0200-00325 | HST RECEIVABLE100% | NOV GARBAGE SERVICES | \$35.94 | |
| 94,047 E | EFT000000001137 | 01-0000-0200-00325 | HST RECEIVABLE100% | NOV GARBAGE SERVICES | \$35.94 | |
| 94,047 E | EFT000000001137 | 01-0000-0200-00320 | HST RECEIVABLE (PST 78%, GST 100%) | NOV GARBAGE SERVICES | \$14.85 | |
| 94,047 E | EFT000000001137 | 01-0000-2020-00000 | ACCOUNTS PAYABLE - GENERAL CONTROL | NOV GARBAGE SERVICES | \$0.00 | \$1,718.09 |
| PSB MEMBER REIMBURS | SEMENT | | | | | |
| 93,962 E | EFT000000001138 | 01-3230-4000-41520 | COMMUNICATION | OCT INTERNET | \$50.87 | |
| 93,962 E | EFT000000001138 | 01-0000-0200-00320 | HST RECEIVABLE (PST 78%, GST 100%) | OCT INTERNET | \$5.62 | |
| 93,962 E | EFT000000001138 | 01-0000-2020-00000 | ACCOUNTS PAYABLE - GENERAL CONTROL | OCT INTERNET | \$0.00 | \$56.49 |
| CITY OF WOODSTOCK | | | | | | |
| 93,994 E | EFT000000001139 | 01-4500-4100-41520 | COMMUNICATION | OCT-DEC PW DISPATCH SERVICES | \$558.50 | |
| 93,994 E | EFT000000001139 | 01-0000-2020-00000 | ACCOUNTS PAYABLE - GENERAL CONTROL | OCT-DEC PW DISPATCH SERVICES | \$0.00 | \$558.50 |
| WOODSTOCK PRINT & LI | THO | | | | | |
| 93,958 E | EFT000000001140 | 01-3230-4000-41105 | PUBLIC RELATIONS | PHONE CONTACT CARDS | \$79.37 | |
| 93,958 E | EFT000000001140 | 01-0000-0200-00320 | HST RECEIVABLE (PST 78%, GST 100%) | PHONE CONTACT CARDS | \$8.77 | |
| 93,958 E | EFT000000001140 | 01-0000-2020-00000 | ACCOUNTS PAYABLE - GENERAL CONTROL | PHONE CONTACT CARDS | \$0.00 | \$88.14 |
| PSB MEMBER REIMBURS | SEMENT | | | | | |
| 93,961 E | EFT000000001141 | 01-3230-4000-40610 | MEETINGS & CONFERENCES | OAPSB ZONE 4 MEETING EXP | \$175.38 | |
| 93,961 E | EFT000000001141 | 01-3230-4000-40610 | MEETINGS & CONFERENCES | OAPSB ZONE 4 MEETING EXP | \$60.39 | |
| 93,961 E | EFT000000001141 | 01-0000-0200-00320 | HST RECEIVABLE (PST 78%, GST 100%) | OAPSB ZONE 4 MEETING EXP | \$19.38 | |
| 93,961 E | EFT000000001141 | 01-0000-0200-00320 | HST RECEIVABLE (PST 78%, GST 100%) | OAPSB ZONE 4 MEETING EXP | \$6.67 | |
| 93,961 E | EFT000000001141 | 01-0000-2020-00000 | ACCOUNTS PAYABLE - GENERAL CONTROL | OAPSB ZONE 4 MEETING EXP | \$0.00 | \$261.82 |

| VENDOR/VOUCHER # CHEQUE # | <u>ACCOUNT</u> | ACCOUNT DESCRIPTION | TRANSACTION DESCRIPTION | <u>DEBITS</u> | <u>CREDITS</u> |
|--------------------------------|--------------------|---|-----------------------------|---------------|----------------|
| BIRNAM EXCAVATING LTD. | | | | | |
| 94,111 EFT000000001142 | 10-0000-3272-80100 | PRIME CONTRACT | VIC ST CULVERT REPLACE | \$90,116.01 | |
| 94,111 EFT000000001142 | 01-0000-0250-61501 | C18-189-VICTORIA-WRTMAIN | VIC ST CULVERT REPLACE | \$110,316.36 | |
| 94,111 EFT000000001142 | 01-0000-0250-61834 | C19-522-VICTORIA-SAN SEWER | VIC ST CULVERT REPLACE | \$2,477.66 | |
| 94,111 EFT000000001142 | 01-0000-2020-00650 | ACCOUNTS PAYABLE-HOLDBACKS | VIC ST CULVERT REPLACE | \$0.00 | \$20,291.00 |
| 94,111 EFT000000001142 | 01-0000-0200-00320 | HST RECEIVABLE (PST 78%, GST 100%) | VIC ST CULVERT REPLACE | \$20,170.96 | |
| 94,111 EFT000000001142 | 01-0000-2020-00000 | ACCOUNTS PAYABLE - GENERAL CONTROL | VIC ST CULVERT REPLACE | \$0.00 | \$202,789.99 |
| CAMPBELL STRATEGIES | | | | | |
| 94,108 EFT000000001143 | 01-0900-4000-40710 | LEGAL FEES | NOV RETAINER | \$14,246.41 | |
| 94,108 EFT000000001143 | 01-0900-4000-40710 | LEGAL FEES | NOV RETAINER | \$816.37 | |
| 94,108 EFT000000001143 | 01-0000-0200-00320 | HST RECEIVABLE (PST 78%, GST 100%) | NOV RETAINER | \$1,573.59 | |
| 94,108 EFT000000001143 | 01-0000-2020-00000 | ACCOUNTS PAYABLE - GENERAL CONTROL | NOV RETAINER | \$0.00 | \$16,636.37 |
| EMPLOYEE REIMBURSEMENT | | | | | |
| 94,183 EFT000000001144 | 01-5000-6110-40420 | PROGRAM SUPPLIES | ROPE LIGHT | \$767.63 | |
| 94,183 EFT000000001144 | 01-0000-0200-00325 | HST RECEIVABLE100% | ROPE LIGHT | \$98.86 | |
| 94,183 EFT000000001144 | 01-0000-2020-00000 | ACCOUNTS PAYABLE - GENERAL CONTROL | ROPE LIGHT | \$0.00 | \$866.49 |
| CIMCO REFRIGERATION | | | | | |
| 94,204 EFT000000001145 | 01-5000-6020-41531 | REFRIGERATION PLANT REPAIRS & MAINTENANCE | ARENA REGRIGERATION PLANT | \$322.00 | |
| 94,204 EFT000000001145 | 01-0000-0200-00325 | HST RECEIVABLE100% | ARENA REGRIGERATION PLANT | \$41.86 | |
| 94,204 EFT000000001145 | 01-0000-2020-00000 | ACCOUNTS PAYABLE - GENERAL CONTROL | ARENA REGRIGERATION PLANT | \$0.00 | \$363.86 |
| CITY SIGN SHOP | | | | | |
| 94,173 EFT000000001146 | 01-5000-6100-40420 | PROGRAM SUPPLIES | SANTA VILLAGE SIGNS | \$276.00 | |
| 94,173 EFT000000001146 | 01-0000-0200-00325 | HST RECEIVABLE100% | SANTA VILLAGE SIGNS | \$35.88 | |
| 94,173 EFT000000001146 | 01-0000-2020-00000 | ACCOUNTS PAYABLE - GENERAL CONTROL | SANTA VILLAGE SIGNS | \$0.00 | \$311.88 |
| COMMISSIONAIRES | | | | | |
| 94,160 EFT000000001147 | 01-1000-4240-41505 | PARKING ENFORCEMENT CONTRACT | PARKING ENFORCE 10/20-11/02 | \$1,082.89 | |
| 94,160 EFT000000001147 | 01-0000-0200-00320 | HST RECEIVABLE (PST 78%, GST 100%) | PARKING ENFORCE 10/20-11/02 | \$119.61 | |
| 94,160 EFT000000001147 | 01-0000-2020-00000 | ACCOUNTS PAYABLE - GENERAL CONTROL | PARKING ENFORCE 10/20-11/02 | \$0.00 | \$1,202.50 |
| DA-LEE PAVEMENT PRODUCTS LP | | | | | |
| 94,218 EFT000000001148 | 01-4500-4130-80000 | MATERIALS-HARDTOP MAINT, PATCHING & SPRAYIN | POT HOLE REPAIR | \$2,157.31 | |
| 94,218 EFT000000001148 | 01-0000-0200-00320 | HST RECEIVABLE (PST 78%, GST 100%) | POT HOLE REPAIR | \$238.29 | |
| 94,218 EFT000000001148 | 01-0000-2020-00000 | ACCOUNTS PAYABLE - GENERAL CONTROL | POT HOLE REPAIR | \$0.00 | \$2,395.60 |
| EASY WAY CLEANING PRODUCTS LIM | | | | | |
| 94,196 EFT000000001149 | 01-5200-4100-40210 | JANITORIAL SUPPLIES | GARBAGE BAGS | \$22.70 | |
| 94,196 EFT000000001149 | 01-0000-0200-00325 | HST RECEIVABLE100% | GARBAGE BAGS | \$2.95 | |
| 94,196 EFT000000001149 | 01-0000-2020-00000 | ACCOUNTS PAYABLE - GENERAL CONTROL | GARBAGE BAGS | \$0.00 | \$25.65 |
| 94,197 EFT000000001149 | 01-5100-4100-41700 | BLDG REPAIRS AND MAINT | VPCC BLDG SUPPLIES | \$283.36 | |
| 94,197 EFT000000001149 | 01-0000-0200-00325 | HST RECEIVABLE100% | VPCC BLDG SUPPLIES | \$36.84 | |
| 94,197 EFT000000001149 | 01-0000-2020-00000 | ACCOUNTS PAYABLE - GENERAL CONTROL | VPCC BLDG SUPPLIES | \$0.00 | \$320.20 |
| FASTENAL CANADA *** | | | | | |

| VENDOR/VOUCHER # | CHEQUE # | <u>ACCOUNT</u> | ACCOUNT DESCRIPTION | TRANSACTION DESCRIPTION | DEBITS | <u>CREDITS</u> |
|----------------------|----------------|--------------------|---|-------------------------|---------------|----------------|
| 94,191 EF | FT000000001150 | 01-5000-6050-41700 | BLDG REPAIRS AND MAINT | PLIERS | \$32.00 | |
| 94,191 EF | FT000000001150 | 01-0000-0200-00325 | HST RECEIVABLE100% | PLIERS | \$4.16 | |
| 94,191 EF | FT000000001150 | 01-0000-2020-00000 | ACCOUNTS PAYABLE - GENERAL CONTROL | PLIERS | \$0.00 | \$36.16 |
| 94,192 EF | FT000000001150 | 01-5000-6050-40320 | FIRST AID SAFETY SUPPLIES | GLOVES | \$23.99 | |
| 94,192 EF | FT000000001150 | 01-0000-0200-00325 | HST RECEIVABLE100% | GLOVES | \$3.12 | |
| 94,192 EF | FT000000001150 | 01-0000-2020-00000 | ACCOUNTS PAYABLE - GENERAL CONTROL | GLOVES | \$0.00 | \$27.11 |
| 94,208 EF | FT000000001150 | 01-4500-4160-80000 | MATERIALS-SAFETY DEVICES, SIGNS, GUIDE RAIL | STOCK | \$64.45 | |
| 94,208 EF | FT000000001150 | 01-0000-0200-00320 | HST RECEIVABLE (PST 78%, GST 100%) | STOCK | \$7.12 | |
| 94,208 EF | FT000000001150 | 01-0000-2020-00000 | ACCOUNTS PAYABLE - GENERAL CONTROL | STOCK | \$0.00 | \$71.57 |
| 94,209 EF | FT000000001150 | 01-4500-4230-46391 | 939100 1987 Champion Grader | STOCK | \$46.06 | |
| 94,209 EF | FT000000001150 | 01-0000-0200-00320 | HST RECEIVABLE (PST 78%, GST 100%) | STOCK | \$5.08 | |
| 94,209 EF | FT000000001150 | 01-0000-2020-00000 | ACCOUNTS PAYABLE - GENERAL CONTROL | STOCK | \$0.00 | \$51.14 |
| 94,210 EF | FT000000001150 | 01-4500-4230-46397 | 939700 SIDEWALK TRACTOR | STOCK CAP SCREWS | \$16.13 | |
| 94,210 EF | FT000000001150 | 01-0000-0200-00320 | HST RECEIVABLE (PST 78%, GST 100%) | STOCK CAP SCREWS | \$1.78 | |
| 94,210 EF | FT000000001150 | 01-0000-2020-00000 | ACCOUNTS PAYABLE - GENERAL CONTROL | STOCK CAP SCREWS | \$0.00 | \$17.91 |
| FOGLER, RUBINOFF LLP | | | | | | |
| 94,165 EF | FT000000001151 | 01-0900-4000-40710 | LEGAL FEES | LANDFILL LEGAL CONSULT | \$5,146.01 | |
| 94,165 EF | FT000000001151 | 01-0000-0200-00320 | HST RECEIVABLE (PST 78%, GST 100%) | LANDFILL LEGAL CONSULT | \$568.40 | |
| 94,165 EF | FT000000001151 | 01-0000-2020-00000 | ACCOUNTS PAYABLE - GENERAL CONTROL | LANDFILL LEGAL CONSULT | \$0.00 | \$5,714.41 |
| EMPLOYEE REIMBURSEM | ENT | | | | | |
| 94,184 EF | FT000000001152 | 01-5000-6050-40290 | UNIFORMS & CLOTHING | WORK BOOTS | \$159.90 | |
| 94,184 EF | FT000000001152 | 01-0000-0200-00325 | HST RECEIVABLE100% | WORK BOOTS | \$20.79 | |
| 94,184 EF | FT000000001152 | 01-0000-2020-00000 | ACCOUNTS PAYABLE - GENERAL CONTROL | WORK BOOTS | \$0.00 | \$180.69 |
| FREW ENERGY | | | | | | |
| 94,156 EF | FT000000001153 | 01-3000-4000-41470 | VEHICLE FUEL | FIRE DEPT DIESEL FUEL | \$1,312.26 | |
| 94,156 EF | FT000000001153 | 01-0000-0200-00320 | HST RECEIVABLE (PST 78%, GST 100%) | FIRE DEPT DIESEL FUEL | \$144.94 | |
| 94,156 EF | FT000000001153 | 01-0000-2020-00000 | ACCOUNTS PAYABLE - GENERAL CONTROL | FIRE DEPT DIESEL FUEL | \$0.00 | \$1,457.20 |
| GRA - HAM ENERGY | | | | | | |
| 94,185 EF | FT000000001154 | 01-4500-4230-41420 | FUEL- GASOLINE | REGULAR GAS | \$234.24 | |
| 94,185 EF | FT000000001154 | 01-0000-0200-00320 | HST RECEIVABLE (PST 78%, GST 100%) | REGULAR GAS | \$25.87 | |
| 94,185 EF | FT000000001154 | 01-0000-2020-00000 | ACCOUNTS PAYABLE - GENERAL CONTROL | REGULAR GAS | \$0.00 | \$260.11 |
| 94,186 EF | FT000000001154 | 01-4500-4230-41440 | DIESEL FUEL CLR - LIC VEH | CLEAR DIESEL | \$1,318.41 | |
| 94,186 EF | FT000000001154 | 01-0000-0200-00320 | HST RECEIVABLE (PST 78%, GST 100%) | CLEAR DIESEL | \$145.63 | |
| 94,186 EF | FT000000001154 | 01-0000-2020-00000 | ACCOUNTS PAYABLE - GENERAL CONTROL | CLEAR DIESEL | \$0.00 | \$1,464.04 |
| 94,187 EF | FT000000001154 | 01-4500-4230-41460 | DIESEL FUEL CLRED - UNLIC VEH | COLORED DIESEL | \$499.37 | |
| 94,187 EF | FT000000001154 | 01-0000-0200-00320 | HST RECEIVABLE (PST 78%, GST 100%) | COLORED DIESEL | \$55.15 | |
| 94,187 EF | FT000000001154 | 01-0000-2020-00000 | ACCOUNTS PAYABLE - GENERAL CONTROL | COLORED DIESEL | \$0.00 | \$554.52 |
| 94,188 EF | FT000000001154 | 01-5000-6050-41470 | VEHICLE FUEL | PARKS FUEL | \$216.01 | |
| 94,188 EF | FT000000001154 | 01-0000-0200-00325 | HST RECEIVABLE100% | PARKS FUEL | \$28.08 | |
| 94,188 EF | FT000000001154 | 01-0000-2020-00000 | ACCOUNTS PAYABLE - GENERAL CONTROL | PARKS FUEL | \$0.00 | \$244.09 |

| VENDOR/VOUCHER # CHEQUE # | ACCOUNT | ACCOUNT DESCRIPTION | TRANSACTION DESCRIPTION | DEBITS | <u>CREDITS</u> |
|-------------------------------|----------------------|------------------------------------|-------------------------|---------------|----------------|
| 94,189 EFT00000000115 | 4 01-5000-6050-41470 | VEHICLE FUEL | PARKS FUEL | \$241.40 | |
| 94,189 EFT00000000115 | 4 01-0000-0200-00325 | HST RECEIVABLE100% | PARKS FUEL | \$31.38 | |
| 94,189 EFT00000000115 | 4 01-0000-2020-00000 | ACCOUNTS PAYABLE - GENERAL CONTROL | PARKS FUEL | \$0.00 | \$272.78 |
| HILLSIDE KENNELS | | | | | |
| 94,162 EFT00000000115 | 01-3600-4000-41560 | CONTRACTS | OCT ANIMAL CONTROL | \$768.29 | |
| 94,162 EFT00000000115 | 01-3600-4000-41557 | VETERINARY SERVICES | OCT ANIMAL CONTROL | \$477.99 | |
| 94,162 EFT00000000115 | 01-0000-0200-00320 | HST RECEIVABLE (PST 78%, GST 100%) | OCT ANIMAL CONTROL | \$84.86 | |
| 94,162 EFT00000000115 | 5 01-0000-2020-00000 | ACCOUNTS PAYABLE - GENERAL CONTROL | OCT ANIMAL CONTROL | \$0.00 | \$1,331.14 |
| A. M. JENSEN LIMITED | | | | | |
| 94,233 EFT00000000115 | 01-6200-4000-40440 | GIFT SHOP SUPPLIES | MUSEUM SHOP SUPPLIES | \$150.10 | |
| 94,233 EFT00000000115 | 01-0000-2020-00000 | ACCOUNTS PAYABLE - GENERAL CONTROL | MUSEUM SHOP SUPPLIES | \$0.00 | \$150.10 |
| LECLAIR & ASSOCIATES | | | | | |
| 94,109 EFT00000000115 | 7 01-0900-4000-40710 | LEGAL FEES | LEGAL FEES | \$228.96 | |
| 94,109 EFT00000000115 | 7 01-0000-0200-00320 | HST RECEIVABLE (PST 78%, GST 100%) | LEGAL FEES | \$25.29 | |
| 94,109 EFT00000000115 | 7 01-0000-2020-00000 | ACCOUNTS PAYABLE - GENERAL CONTROL | LEGAL FEES | \$0.00 | \$254.25 |
| LONDON CIVIC EMPLOY,LOCAL 107 | | | | | |
| 94,087 EFT00000000115 | 3 01-0000-2100-00707 | CUPE 107 UNION DUES (12100) | NOV DUES | \$1,242.72 | |
| 94,087 EFT00000000115 | 3 01-0000-2020-00000 | ACCOUNTS PAYABLE - GENERAL CONTROL | NOV DUES | \$0.00 | \$1,242.72 |
| LONDON FIRE EQUIPMENT LTD *** | | | | | |
| 94,198 EFT00000000115 | 9 01-5100-4100-41700 | BLDG REPAIRS AND MAINT | VPCC EMERGENCY SERVICE | \$680.00 | |
| 94,198 EFT00000000115 | 9 01-0000-0200-00325 | HST RECEIVABLE100% | VPCC EMERGENCY SERVICE | \$88.40 | |
| 94,198 EFT00000000115 | 9 01-0000-2020-00000 | ACCOUNTS PAYABLE - GENERAL CONTROL | VPCC EMERGENCY SERVICE | \$0.00 | \$768.40 |
| TIM LOVETT INSTALLATIONS INC. | | | | | |
| 94,167 EFT00000000116 | 01-5000-6050-41740 | LAND MAINTENANCE & IMPROVEMENTS | MEM'L PARK REPAIR | \$482.52 | |
| 94,167 EFT00000000116 | 01-0000-0200-00325 | HST RECEIVABLE100% | MEM'L PARK REPAIR | \$62.73 | |
| 94,167 EFT00000000116 | 01-0000-2020-00000 | ACCOUNTS PAYABLE - GENERAL CONTROL | MEM'L PARK REPAIR | \$0.00 | \$545.25 |
| 94,168 EFT00000000116 | 01-5000-6020-41700 | BLDG REPAIRS & MAINT | ARENA ELECTRICAL REPAIR | \$60.00 | |
| 94,168 EFT00000000116 | 01-0000-0200-00325 | HST RECEIVABLE100% | ARENA ELECTRICAL REPAIR | \$7.80 | |
| 94,168 EFT00000000116 | 01-0000-2020-00000 | ACCOUNTS PAYABLE - GENERAL CONTROL | ARENA ELECTRICAL REPAIR | \$0.00 | \$67.80 |
| 94,169 EFT00000000116 | 01-4500-4100-41700 | BLDG REPAIRS & MAINTENANCE | PW WELDING SHOP REPAIR | \$442.40 | |
| 94,169 EFT00000000116 | 01-0000-0200-00320 | HST RECEIVABLE (PST 78%, GST 100%) | PW WELDING SHOP REPAIR | \$48.87 | |
| 94,169 EFT00000000116 | 01-0000-2020-00000 | ACCOUNTS PAYABLE - GENERAL CONTROL | PW WELDING SHOP REPAIR | \$0.00 | \$491.27 |
| EMPLOYEE REIMBURSEMENT | | | | | |
| 94,123 EFT00000000116 | 1 01-1300-4000-40620 | MILEAGE | MILEAGE-TREASURY | \$49.00 | |
| 94,123 EFT00000000116 | 1 01-0000-0200-00320 | HST RECEIVABLE (PST 78%, GST 100%) | MILEAGE-TREASURY | \$5.41 | |
| • | 1 01-0000-2020-00000 | ACCOUNTS PAYABLE - GENERAL CONTROL | MILEAGE-TREASURY | \$0.00 | \$54.41 |
| NELLA CUTLERY (HAMILTON) INC | | | | | |
| · | 2 01-5000-6020-41700 | BLDG REPAIRS & MAINT | BLADE SHARPENING | \$120.00 | |
| - / | 2 01-0000-0200-00325 | HST RECEIVABLE100% | BLADE SHARPENING | \$15.60 | |
| 94,193 EFT00000000116 | 2 01-0000-2020-00000 | ACCOUNTS PAYABLE - GENERAL CONTROL | BLADE SHARPENING | \$0.00 | \$135.60 |

| VENDOR/VOUCHER # | CHEQUE # | ACCOUNT | ACCOUNT DESCRIPTION | TRANSACTION DESCRIPTION | <u>DEBITS</u> | <u>CREDITS</u> |
|--------------------|-----------------|--------------------|------------------------------------|-------------------------|---------------|----------------|
| 94,194 | EFT000000001162 | 01-5000-6020-41700 | BLDG REPAIRS & MAINT | BLADE SHARPENING | \$30.00 | |
| 94,194 | EFT000000001162 | 01-0000-0200-00325 | HST RECEIVABLE100% | BLADE SHARPENING | \$3.90 | |
| 94,194 | EFT000000001162 | 01-0000-2020-00000 | ACCOUNTS PAYABLE - GENERAL CONTROL | BLADE SHARPENING | \$0.00 | \$33.90 |
| 94,195 | EFT000000001162 | 01-5000-6020-41700 | BLDG REPAIRS & MAINT | BLADE SHARPENING | \$30.00 | |
| 94,195 | EFT000000001162 | 01-0000-0200-00325 | HST RECEIVABLE100% | BLADE SHARPENING | \$3.90 | |
| 94,195 | EFT000000001162 | 01-0000-2020-00000 | ACCOUNTS PAYABLE - GENERAL CONTROL | BLADE SHARPENING | \$0.00 | \$33.90 |
| NEW ERA GRAFIX INC | | | | | | |
| 94,179 | EFT000000001163 | 01-5000-6020-40290 | UNIFORMS & CLOTHING | PARKS&REC UNIFORMS | \$737.39 | |
| 94,179 | EFT000000001163 | 01-5100-4100-40290 | UNIFORMS AND CLOTHING | PARKS&REC UNIFORMS | \$737.39 | |
| 94,179 | EFT000000001163 | 01-5100-4000-40290 | UNIFORMS AND CLOTHING | PARKS&REC UNIFORMS | \$536.07 | |
| 94,179 | EFT000000001163 | 01-5200-6090-40290 | UNIFORMS AND CLOTHING | PARKS&REC UNIFORMS | \$96.24 | |
| 94,179 | EFT000000001163 | 01-0000-0200-00325 | HST RECEIVABLE100% | PARKS&REC UNIFORMS | \$95.86 | |
| 94,179 | EFT000000001163 | 01-0000-0200-00325 | HST RECEIVABLE100% | PARKS&REC UNIFORMS | \$95.86 | |
| 94,179 | EFT000000001163 | 01-0000-0200-00325 | HST RECEIVABLE100% | PARKS&REC UNIFORMS | \$69.69 | |
| 94,179 | EFT000000001163 | 01-0000-0200-00325 | HST RECEIVABLE100% | PARKS&REC UNIFORMS | \$12.51 | |
| 94,179 | EFT000000001163 | 01-0000-2020-00000 | ACCOUNTS PAYABLE - GENERAL CONTROL | PARKS&REC UNIFORMS | \$0.00 | \$2,381.01 |
| 94,180 | EFT000000001163 | 01-5000-6020-40290 | UNIFORMS & CLOTHING | PARKS & REC UNIFORMS | \$99.64 | |
| 94,180 | EFT000000001163 | 01-5000-6050-40290 | UNIFORMS & CLOTHING | PARKS & REC UNIFORMS | \$99.64 | |
| 94,180 | EFT000000001163 | 01-5100-4100-40290 | UNIFORMS AND CLOTHING | PARKS & REC UNIFORMS | \$95.30 | |
| 94,180 | EFT000000001163 | 01-0000-0200-00325 | HST RECEIVABLE100% | PARKS & REC UNIFORMS | \$12.95 | |
| 94,180 | EFT000000001163 | 01-0000-0200-00325 | HST RECEIVABLE100% | PARKS & REC UNIFORMS | \$12.95 | |
| 94,180 | EFT000000001163 | 01-0000-0200-00325 | HST RECEIVABLE100% | PARKS & REC UNIFORMS | \$12.40 | |
| 94,180 | EFT000000001163 | 01-0000-2020-00000 | ACCOUNTS PAYABLE - GENERAL CONTROL | PARKS & REC UNIFORMS | \$0.00 | \$332.88 |
| O.M.E.R.S. *** | | | | | | |
| 94,088 | EFT000000001164 | 01-0000-2100-00704 | OMERS (15000) | OCT PREMIUM | \$96,099.08 | |
| 94,088 | EFT000000001164 | 01-0000-2020-00000 | ACCOUNTS PAYABLE - GENERAL CONTROL | OCT PREMIUM | \$0.00 | \$96,099.08 |
| 94,113 | EFT000000001164 | 01-0000-2100-00704 | OMERS (15000) | NOVEMBER PREMIUM | \$64,952.88 | |
| 94,113 | EFT000000001164 | 01-0000-2020-00000 | ACCOUNTS PAYABLE - GENERAL CONTROL | NOVEMBER PREMIUM | \$0.00 | \$64,952.88 |
| OXFORD COUNTY *** | | | | | | |
| 94,163 | EFT000000001165 | 01-1000-4000-40820 | PLANNING ACT EXPENSES | Q3 PLANNING EXP | \$1,105.18 | |
| 94,163 | EFT000000001165 | 01-0000-2020-00000 | ACCOUNTS PAYABLE - GENERAL CONTROL | Q3 PLANNING EXP | \$0.00 | \$1,105.18 |
| 94,164 | EFT000000001165 | 01-0000-2020-00635 | DUE TO COUNTY - DEVEL. CHGS. | Q3 COUNTY DEVEL CHRGS | \$252,879.47 | |
| 94,164 | EFT000000001165 | 01-0000-2020-00000 | ACCOUNTS PAYABLE - GENERAL CONTROL | Q3 COUNTY DEVEL CHRGS | \$0.00 | \$252,879.47 |
| 94,203 | EFT000000001165 | 01-5000-6020-41700 | BLDG REPAIRS & MAINT | WASTE DROP OFF | \$22.00 | |
| 94,203 | EFT000000001165 | 01-0000-2020-00000 | ACCOUNTS PAYABLE - GENERAL CONTROL | WASTE DROP OFF | \$0.00 | \$22.00 |
| 94,211 | EFT000000001165 | 01-2000-4025-41530 | EQUIPMENT REPAIRS & MAINTENANCE | RECYCLE SUPPLIES | \$60.00 | |
| 94,211 | EFT000000001165 | 01-4500-5000-40270 | NEW EQUIPMENT | RECYCLE SUPPLIES | \$255.00 | |
| 94,211 | EFT000000001165 | 01-0000-2020-00000 | ACCOUNTS PAYABLE - GENERAL CONTROL | RECYCLE SUPPLIES | \$0.00 | \$315.00 |
| PARKSMART INC. | | | | | | |
| 94,159 | EFT000000001166 | 01-1000-4240-41505 | PARKING ENFORCEMENT CONTRACT | OCT PARKING SYS FEES | \$641.09 | |

| VENDOR/VOUCHER# | CHEQUE # | <u>ACCOUNT</u> | ACCOUNT DESCRIPTION | TRANSACTION DESCRIPTION | <u>DEBITS</u> | CREDITS |
|----------------------|-----------------|--------------------|------------------------------------|---------------------------|---------------|------------|
| 94,159 | EFT000000001166 | 01-0000-0200-00320 | HST RECEIVABLE (PST 78%, GST 100%) | OCT PARKING SYS FEES | \$70.81 | |
| 94,159 | EFT000000001166 | 01-0000-2020-00000 | ACCOUNTS PAYABLE - GENERAL CONTROL | OCT PARKING SYS FEES | \$0.00 | \$711.90 |
| PUTNAM TRUCK & EQUI | PMENT SERVI | | | | | |
| 94,212 | EFT000000001167 | 01-4500-4230-46388 | 938800 T8-18 INTERNATIONAL TRUCK | TRUCK#2 ANNUAL INSPECTION | \$290.02 | |
| 94,212 | EFT000000001167 | 01-0000-0200-00320 | HST RECEIVABLE (PST 78%, GST 100%) | TRUCK#2 ANNUAL INSPECTION | \$32.03 | |
| 94,212 | EFT000000001167 | 01-0000-2020-00000 | ACCOUNTS PAYABLE - GENERAL CONTROL | TRUCK#2 ANNUAL INSPECTION | \$0.00 | \$322.05 |
| 94,213 | EFT000000001167 | 01-4500-4230-46388 | 938800 T8-18 INTERNATIONAL TRUCK | TRUCK#8 BRAKE REPAIR | \$166.33 | |
| 94,213 | EFT000000001167 | 01-0000-0200-00320 | HST RECEIVABLE (PST 78%, GST 100%) | TRUCK#8 BRAKE REPAIR | \$18.37 | |
| 94,213 | EFT000000001167 | 01-0000-2020-00000 | ACCOUNTS PAYABLE - GENERAL CONTROL | TRUCK#8 BRAKE REPAIR | \$0.00 | \$184.70 |
| EMPLOYEE REIMBURSEN | ΛENT | | | | | |
| 94,227 | EFT000000001168 | 01-1000-4005-40620 | MILEAGE | MILEAGE-DEPUTY CLERK | \$103.94 | |
| 94,227 | EFT000000001168 | 01-0000-0200-00320 | HST RECEIVABLE (PST 78%, GST 100%) | MILEAGE-DEPUTY CLERK | \$11.48 | |
| 94,227 | EFT000000001168 | 01-0000-2020-00000 | ACCOUNTS PAYABLE - GENERAL CONTROL | MILEAGE-DEPUTY CLERK | \$0.00 | \$115.42 |
| RICOH CANADA INC. | | | | | | |
| 94,230 | EFT000000001169 | 01-6200-4000-40250 | PHOTOCOPIER | ENVIRON. CHRGS | \$2.50 | |
| 94,230 | EFT000000001169 | 01-0000-0200-00325 | HST RECEIVABLE100% | ENVIRON. CHRGS | \$0.33 | |
| 94,230 | EFT000000001169 | 01-0000-2020-00000 | ACCOUNTS PAYABLE - GENERAL CONTROL | ENVIRON. CHRGS | \$0.00 | \$2.83 |
| EMPLOYEE REIMBURSEN | ΛENT | | | | | |
| 94,170 | EFT000000001170 | 01-5000-6100-40420 | PROGRAM SUPPLIES | SANTA VILLAGE GRAND PRIZE | \$295.91 | |
| 94,170 | EFT000000001170 | 01-0000-0200-00325 | HST RECEIVABLE100% | SANTA VILLAGE GRAND PRIZE | \$38.47 | |
| 94,170 | EFT000000001170 | 01-0000-2020-00000 | ACCOUNTS PAYABLE - GENERAL CONTROL | SANTA VILLAGE GRAND PRIZE | \$0.00 | \$334.38 |
| SAFEDESIGN APPAREL L | ΓD | | | | | |
| 94,157 | EFT000000001171 | 01-3000-4000-41610 | FIRE FIGHTING EQUIPMENT | FIRE DEPT TURNOUT GEAR | \$2,454.32 | |
| 94,157 | EFT000000001171 | 01-0000-0200-00320 | HST RECEIVABLE (PST 78%, GST 100%) | FIRE DEPT TURNOUT GEAR | \$271.09 | |
| 94,157 | EFT000000001171 | 01-0000-2020-00000 | ACCOUNTS PAYABLE - GENERAL CONTROL | FIRE DEPT TURNOUT GEAR | \$0.00 | \$2,725.41 |
| SIMPLY LINEN INC. | | | | | | |
| 94,226 | EFT000000001172 | 01-2000-4025-41540 | RENTAL | TOWN HALL MAT RENTAL | \$41.72 | |
| 94,226 | EFT000000001172 | 01-0000-0200-00320 | HST RECEIVABLE (PST 78%, GST 100%) | TOWN HALL MAT RENTAL | \$4.62 | |
| 94,226 | EFT000000001172 | 01-0000-2020-00000 | ACCOUNTS PAYABLE - GENERAL CONTROL | TOWN HALL MAT RENTAL | \$0.00 | \$46.34 |
| 94,231 | EFT000000001172 | 01-6200-4100-41700 | BLDG REPAIRS & MAINTENANCE | MUSEUM MAT RENTAL | \$30.00 | |
| 94,231 | EFT000000001172 | 01-0000-0200-00325 | HST RECEIVABLE100% | MUSEUM MAT RENTAL | \$3.90 | |
| 94,231 | EFT000000001172 | 01-0000-2020-00000 | ACCOUNTS PAYABLE - GENERAL CONTROL | MUSEUM MAT RENTAL | \$0.00 | \$33.90 |
| SPECTRUM COMMUNIC | ATIONS LTD. | | | | | |
| 93,970 | EFT000000001173 | 01-4500-4230-46387 | 938700 T7-09 DODGE 3500 | TRUCK#7 & 16 2WAY RADIO | \$137.05 | |
| 93,970 | EFT000000001173 | 01-4500-4230-46396 | 939600-TRUCK #16 2019 DODGE 1500 | TRUCK#7 & 16 2WAY RADIO | \$137.04 | |
| 93,970 | EFT000000001173 | 01-0000-0200-00320 | HST RECEIVABLE (PST 78%, GST 100%) | TRUCK#7 & 16 2WAY RADIO | \$15.14 | |
| 93,970 | EFT000000001173 | 01-0000-0200-00320 | HST RECEIVABLE (PST 78%, GST 100%) | TRUCK#7 & 16 2WAY RADIO | \$15.14 | |
| 93,970 | EFT000000001173 | 01-0000-2020-00000 | ACCOUNTS PAYABLE - GENERAL CONTROL | TRUCK#7 & 16 2WAY RADIO | \$0.00 | \$304.37 |
| 94,219 | EFT000000001173 | 01-4500-4230-46396 | 939600-TRUCK #16 2019 DODGE 1500 | 2WAY RADIO | \$53.42 | |
| 94,219 | EFT000000001173 | 01-0000-0200-00320 | HST RECEIVABLE (PST 78%, GST 100%) | 2WAY RADIO | \$5.91 | |

Town of Ingersoll Monthly Cheque Disbursements November 2019

PURCHASED FROM VENDORS LOCATED IN INGERSOLL \$

| VENDOR/VOUCHER# | CHEQUE # | ACCOUNT | ACCOUNT DESCRIPTION | TRANSACTION DESCRIPTION | DEBITS | CREDITS |
|----------------------|-----------------|--------------------|------------------------------------|------------------------------|----------------|----------------|
| 94,219 E | FT000000001173 | 01-0000-2020-00000 | ACCOUNTS PAYABLE - GENERAL CONTROL | 2WAY RADIO | \$0.00 | \$59.33 |
| STAPLES ADVANTAGE | | | | | | |
| 94,175 E | FT000000001174 | 01-5100-4000-40200 | OFFICE SUPPLIES | OFFICE SUPPLIES | \$45.41 | |
| 94,175 E | FT000000001174 | 01-0000-0200-00325 | HST RECEIVABLE100% | OFFICE SUPPLIES | \$5.90 | |
| 94,175 E | FT000000001174 | 01-0000-2020-00000 | ACCOUNTS PAYABLE - GENERAL CONTROL | OFFICE SUPPLIES | \$0.00 | \$51.31 |
| 94,176 E | FT000000001174 | 01-5100-4000-40200 | OFFICE SUPPLIES | OFFICE SUPPLIES | \$63.03 | |
| 94,176 E | FT000000001174 | 01-0000-0200-00325 | HST RECEIVABLE100% | OFFICE SUPPLIES | \$8.19 | |
| 94,176 E | FT000000001174 | 01-0000-2020-00000 | ACCOUNTS PAYABLE - GENERAL CONTROL | OFFICE SUPPLIES | \$0.00 | \$71.22 |
| 94,177 E | FT000000001174 | 01-5100-4000-40200 | OFFICE SUPPLIES | OFFICE SUPPLIES | \$60.69 | |
| 94,177 E | FT000000001174 | 01-0000-0200-00325 | HST RECEIVABLE100% | OFFICE SUPPLIES | \$7.89 | |
| 94,177 E | FT000000001174 | 01-0000-2020-00000 | ACCOUNTS PAYABLE - GENERAL CONTROL | OFFICE SUPPLIES | \$0.00 | \$68.58 |
| 94,178 E | FT000000001174 | 01-5100-4000-40200 | OFFICE SUPPLIES | OFFICE SUPPLIES | \$44.98 | |
| 94,178 E | FT000000001174 | 01-0000-0200-00325 | HST RECEIVABLE100% | OFFICE SUPPLIES | \$5.85 | |
| 94,178 E | FT000000001174 | 01-0000-2020-00000 | ACCOUNTS PAYABLE - GENERAL CONTROL | OFFICE SUPPLIES | \$0.00 | \$50.83 |
| STEWART OVERHEAD DO | OOR CO. LTD | | | | | |
| 94,161 E | FT000000001175 | 01-5000-6020-41700 | BLDG REPAIRS & MAINT | ARENA DOOR REPAIR | \$4,550.00 | |
| 94,161 E | FT000000001175 | 01-0000-0200-00325 | HST RECEIVABLE100% | ARENA DOOR REPAIR | \$591.50 | |
| 94,161 E | FT000000001175 | 01-0000-2020-00000 | ACCOUNTS PAYABLE - GENERAL CONTROL | ARENA DOOR REPAIR | \$0.00 | \$5,141.50 |
| STONETOWN SUPPLY SEI | RVICES(ING) | | | | | |
| 94,158 E | FT000000001176 | 01-3000-4100-40210 | JANITORIAL SUPPLIES | JANITORIAL SUPPLIES | \$118.04 | |
| 94,158 E | FT000000001176 | 01-0000-0200-00320 | HST RECEIVABLE (PST 78%, GST 100%) | JANITORIAL SUPPLIES | \$13.04 | |
| 94,158 E | FT000000001176 | 01-0000-2020-00000 | ACCOUNTS PAYABLE - GENERAL CONTROL | JANITORIAL SUPPLIES | \$0.00 | \$131.08 |
| SUN LIFE OF CANADA | | | | | | |
| 94,112 E | FT000000001177 | 01-0000-2100-00716 | HEALTH CARE PAYABLE | NOVEMBER PREMIUM | \$49,020.32 | |
| 94,112 E | FT000000001177 | 01-0000-2020-00000 | ACCOUNTS PAYABLE - GENERAL CONTROL | NOVEMBER PREMIUM | \$0.00 | \$49,020.32 |
| TALBOT MARKETING | | | | | | |
| 94,105 E | FT000000001178 | 01-7000-4000-41000 | ADVERTISING | PROMOTION ITEMS | \$735.97 | |
| 94,105 E | FT000000001178 | 01-0000-0200-00320 | HST RECEIVABLE (PST 78%, GST 100%) | PROMOTION ITEMS | \$81.29 | |
| 94,105 E | FT000000001178 | 01-0000-2020-00000 | ACCOUNTS PAYABLE - GENERAL CONTROL | PROMOTION ITEMS | \$0.00 | \$817.26 |
| EMPLOYEE REIMBURSEM | 1ENT | | | | | |
| 94,117 E | FT000000001179 | 01-0900-4000-40620 | MILEAGE | MILEAGE-CAO | \$786.59 | |
| 94,117 E | FT000000001179 | 01-0000-0200-00320 | HST RECEIVABLE (PST 78%, GST 100%) | MILEAGE-CAO | \$86.89 | |
| 94,117 E | FT000000001179 | 01-0000-2020-00000 | ACCOUNTS PAYABLE - GENERAL CONTROL | MILEAGE-CAO | \$0.00 | \$873.48 |
| CITY OF WOODSTOCK | | | | | | |
| 94,103 E | FT000000001180 | 01-7000-4000-41000 | ADVERTISING | BRIDGE TO BETTER BUS SPONSOR | \$500.00 | |
| 94,103 E | EFT000000001180 | 01-0000-2020-00000 | ACCOUNTS PAYABLE - GENERAL CONTROL | BRIDGE TO BETTER BUS SPONSOR | \$0.00 | \$500.00 |
| | | | | DISTRIBUTION TOTALS: | \$1,855,715.29 | \$1,855,715.29 |



Department: Building

Report Number: B-001-20

Council Meeting Date: January 13, 2020

Title: November Building/By-law/Facilities Report

Objective

To provide council with information and statics from the building, by-law and facilities department for the month of November.

Background

Our building permit numbers continue to be strong, in total 21 permits were issued in November 2019 compared to 17 issued November 2018. 8 Single detached dwellings and 1 semi-detached (2 units) issued November 2019 compared to 2 single detached dwellings in November 2018.

The colder weather has seen less long grass by-law complaints; however, we are still receiving a high number of complaints regarding lot maintenance and derelict/unlicensed vehicles

The fire alarm replacement is due to start in December for competition in by mid-January.

Analysis

November 2019 Permits – 21 building permits for construction valued at \$2,162,740.00 were issued for the month of November 2019.

The average wait time for a completed building permit in the month of November was 8 business days.

a. Total permits fees collected \$166,237.23

Total Single & Multi unit's permits over year to date (2019);

- 56 Single Family Dwelling permits
- o 2 Multi-Unit permits 8 Units
- o 4 Semi-detached 8 Units
- **b.** Total November Sewer and Water Permits 2

9 new by-law complaints were received

Attachments

None

Prepared by: Shannon Vanderydt, CBO/By-law Enforcement Officer/Property Manager

Approved by: William Tigert, CAO



Department: Clerks

Report Number: C-001-20

Council Meeting Date: January 13, 2020

Title: Clerk's Department Monthly Report

Closed Session Reporting

Council did not go into Closed Session on December 9, 2019.

Museum

SUMMARY: Since Santa's Village opened on November 22nd, there have been over 950 people enter our museum; more have actually seen Santa. As of Friday, December 13th, the museum hit a milestone. 12,000 people have participated in a museum function this year! Plans are underway for a new slate of exhibitions and events in 2020, which should help us, meet or exceed this number in the months ahead.

Buildings and Grounds: Captain Johnson conducted his fire safety inspection in December. Staff have subsequently booked the annual inspection of the emergency lighting with Tillsonburg Fire & Safety.

Group Tours & Programming:

Staff and students from St. Patrick's School in Woodstock came for two museum programs on November 22nd. That means that the museum has conducted educational programming for 800 students this year – the highest number in last 7 years. This is due in most part to the Black History programming in February for the entire student body of Roch Carrier French Immersion School in Woodstock.

Staff also gave an outreach program on toys and games for the residents of Woodingford Lodge in Tillsonburg. They have booked us to go back six times in 2020. This was followed by a presentation to the residents of Canterbury Place about Laura Secord. They have asked the Curator to return in February to do a Black history

presentation. The Curator will be giving this same presentation to the Oxford County Branch of the Ontario Genealogical Society on January 13th.

The Curator will be the guest speaker at the Oxford County Historical Society meeting on January 29, presenting on the history of cheese making in the county.

Great Canadian Holidays has booked three bus tours for the summer of 2020 so far.

Discussions with some of the members of the Ingersoll Pipe Band has been the inspiration to install an exhibition marking the 110th anniversary in 2020. This will open in February and continue until June.

Earlier this month, staff had a visit from the executive director of the Canadigm Project. This is a London based group of local historians and volunteers who have documented and created a travelling exhibit based on carvings created by WW1 soldiers who were bivouacked in a cave in France prior to the battle of Vimy Ridge. The Museum will be getting two display cases from the larger exhibition which feature carvings from a soldier with the 48th Highlanders, and a soldier with the 13th Battalion, Royal Highlanders of Canada (Edward Norsworthy's regiment). These cases are fresh from a display in Canada House in London, England. They will arrive in early March and will open as a small temporary supplemental display in the Local History Gallery on March 7th.

Next May, the museum will be taking part in the countywide Big Cheese Days. Each Saturday that month, the museum will be open with special programming. This will culminate in the Dairy Capital Cheese Festival on May 30th.

Members of the public will be invited to DO INGERSOLL IN 2020 on Saturday, June 27th. This coming year is Ingersoll's turn to host Doors Open in Oxford County. I have lined up a number of sites in town this month, which are willing to open their doors to the public next June.

At a recent meeting of Oxford Creative Connections, the museum was offered the chance to install an art show this coming fall, inspired by pumpkins. This will be a great tie-in with Harvest Fest and Pumpkinfest.

Looking further into the future, the Museum has been approached by the Creative Arts Centre about the idea of developing a joint exhibition in 2021. That may work out nicely because Doug Turvey has also asked about us hosting the national Town Criers Competition that same year.

Sports Hall of Fame: Thanks to the efforts of Dick Huntley and Dave Fitzmorris, 5 display cabinets have been acquired for the Hall of Fame from the Lincoln Cultural Centre in Beamsville. These were picked up and taken to the Arena. New casters were purchased and installed so that the cabinets can be easily moved. Some sports artifacts have since been installed.

Collections: Of the 19500+ artifacts in the Ingersoll Museum collection, Anne Miller and volunteer Len Dineen have inspected, photographed, and assigned locations to all

but 1400 items this year. A further 8700 artifacts from the Oxford County School Museum collection has been initially entered into Past Perfect this year as well.

Meanwhile, the Conestoga College Collection the Museum has been storing for a number of years has been all picked up and taken to the Ingersoll campus.

Miscellaneous:

The Curator has begun the application for a summer student through Young Canada Works.

Staff have responded to an inquiry from Montreal about the late Thomas Wells KC.

Our co-op student from IDCI, Sabrina Santos, and the Curator produced our first museum video featuring the work of Wilson Johnston. Staff are preparing the next one on Aimee Semple McPherson.

Thank you to everyone who have helped staff the museum during Santa's Village, and thank you to all our volunteers and staff who have helped us meet the milestone of more than 12,000 participants in museum activities – outreach, events, tours, programs. This is the highest attendance the Museum has experienced since 2016.

Human Resources

Human Resources highlights and initiatives for December 2019:

1. Recruitment

- The following recruits were opened (or continued) in December
 - Contract Deputy Clerk 1 year
 - Contract Records Coordinator 1 year
 - Full-Time General Programs/Fitness Instructor
- The following have started in December
 - 2x part-time lifeguards

2. Policy Development/Implementation

- 3. Working on Safe Work Procedures
- 4. Job Descriptions in uniform format, getting ready to send to department heads
- 5. Developing New Hire Manual and Health and Safety Manual
- **6.** Develop a mental health awareness brochure in conjunction with the JHSC

3. Senior Management Support

- Human Resources continues to provide ongoing HR support to the Senior Management team; from contract development and administration to the handling of personnel matters and the provision of general HR guidance; daily aid is provided as requested.
- Working on updating Job Descriptions for the Pay Equity project.
- Research and obtain employee assistance support (bereavement), including a grief/loss brochure
- Assist with employee relations concerns

4. Training and Development

- 5 outstanding for WHMIS: (sent reminders out)
- 6 outstanding Occupational Health and Safety Awareness Training:
- Assign and track training for committee and BIA members

Crossing Guard Program

Management of the School Crossing Guard Program moved from the Ontario Provincial Police to the Town's Clerks Department in November of 2016. The Town of Ingersoll employs 12 dedicated adult Crossing Guards to ensure the safe crossing of students as they travel to and from school. The crossing guards work different hours depending on which schools are crossing at their station. There are currently eight crossing locations throughout the Town.

Staff accept applications throughout the year for Crossing Guards and hire on an asneeded basis. There is continued need of 2-3 additional Reserve Crossing Guards. If anyone is interested or knows of someone that may be interested they can contact the Clerk's department directly and staff would be happy to provide information or resumes and a brief cover letter may be sent to Danielle Richard, Deputy Clerk at the Town Hall Office or through danielle.richard@ingersoll.ca

Attachments

Clerk's Department Monthly Stats

Clerk's Department Monthly Stats - November 2019

| Item | Current Month | Prior Yr. Month Month | % | Year- to- Date | Prior- Year- to-date | % |
|-------------------------------|------------------|-----------------------------|------|----------------------|----------------------------|------|
| MARRIAGE LICENCES | | | | | | |
| In Town Marriage Licences | 2 | 2 | 100% | 55 | 68 | 81% |
| Out-of-Town Marriage Licences | 3 | 3 | 100% | 59 | 85 | 69% |
| CIVIL WEDDINGS | | | | | | |
| Ceremonies Held | 1 | 0 | 0% | 13 | 16 | 81% |
| Ceremonies Booked | 2 | 1 | 200% | 16 | 24 | 67% |
| Burial Permits | | | | | | |
| In Town Burial Permits | 6 | 3 | 200% | 64 | 58 | 110% |
| Out-of-Town Burial Permits | 6 | 2 | 300% | 59 | 58 | 102% |
| Commissioners of Oaths | 13 | 10 | 130% | 169 | 191 | 88% |
| Paratransit Tickets | 625 | 473 | 132% | 6292 | 6927 | 91% |
| Parking Passes | | | | | | |
| Day Parking Passes | 5 | 0.0 | 0% | 48 | 51.0 | 94% |
| Evening Parking Passes | 0 | 1 | 0% | 0 | 3 | 0% |
| 24-Hour Parking Passes | 0 | 0 | 0% | 6 | 5 | 120% |
| Plaques Ordered | | | | | | |
| Commemorative Plaques | 0 | 0 | 0% | 6 | 6 | 100% |
| Certificates Ordered | 0 | 0 | 0% | 2 | 2 | 100% |
| Transient Traders Licenses | 1 | 0 | 0% | 1 | 0 | 0% |
| Lottery Licenses | 4 | 1 | 400% | 16 | 16 | 100% |
| Lunch Wagon Permits | 0 | 0 | 0% | 1 | 2 | 50% |

Prepared by: Michael Graves, Director of Corporate Services/Clerk-Deputy CAO

Approved by: William Tigert, Chief Administrative Officer

Department Report C-001-20 Regular Meeting of Council January 13, 2020



Department: Community Services

Report Number: CS-001-20

Council Meeting Date: January 13th 2020

Title: December Monthly Report

Administrative Highlights

- Community Events in December: Santa's Village every Friday and Saturday at the Cheese Museum (until December 21st).
- Session 1 will be February 3 April 19th. Registration opens January 27th for Members and January 28th for Non-Members. Session 1 schedules will be released on January 20th. Hardcopies will be available at all locations, as well as online copies through our registration portal.
 (https://app.bookking.ca/ingersollcspub/), Facebook Page @Ingersoll Community Services Department and our website https://www.ingersoll.ca/ingersoll-community-services/.
- Christmas lights input and invoices have been sent.

Facility Operations Highlights

- Finalized 2020 Operating & Capital budgets
- Looking into facility contracts in an attempt to lower costs, including fire system, waste removal and elevator.

Arena

- Working on definitions and policies for Adult Skate, Parent & Tot Skate and Public Skating.
- Throughout the season, we have been monitoring glycol loss in the refrigeration system. We have been losing a small amount on a daily basis, although we have not been able to determine the source of the leak or if it is another issue. As of December we still have not been able to identify the source of the leak.

Tim Hortons sponsoring multiple public skates over the holidays

VPCC

- Still waiting on doors to be replaced as per the fire inspections. New doors were ordered through our supplier but ended up being the wrong size.
- Several leaks have recently been found in the pool filter room. One in the pool
 heater feed line and one on the mainline. Both leaks to be repaired by our
 plumber.
- We have some moisture coming into the gym from the wall separation between the gym and the pool. Working with engineers to figure out the best way to make these repairs.
- In late November, a leak was discovered on the pool roof. Working with engineers to figure out how to make these repairs.
- Dry o Tron still working properly.

Fusion

 Building assessment was completed in early November; still waiting on the report.

Seniors Centre

- Upgraded a few T12 fixtures that we could no longer get ballasts for.
- Repaired doors to the upstairs fitness room.

Parks Department Highlights

- Staff spent time delivering and picking up tables, chairs.
- Repairs to picnic tables will be ongoing throughout the winter.
- Staff have been spending time in the greenhouse transplanting, pruning and planting plant material to allow it to grow.
- Staff have been checking garbage and recycling cans in the parks on a regular basis.
- Regular maintenance on equipment was performed by staff.
- Time was spent working on the budget.
- The installation of Winter light displays was ongoing in November; staff will spend time checking displays and making necessary repairs throughout December.
- The lighting of the Lights was wet but went off on schedule.
- The grand opening of Santa's Village and Fireworks was a huge success once again.
- Staff put Wreaths out for ERTH to put up on light poles.
- Staff put Christmas baskets out on posts.
- Put carpet down in barn for Santa's Village and moved supplies down.
- Helped decorate Santa's Village.

- Regular light checks are happening every night.
- Displays are being brought back to be fixed or changed over to LED.
- Staff wrapped some trees in Centennial and Victoria Parks in lights to add to the light displays.
- Flower orders for spring of 2020 were placed, allowing growers time to have plant material ready for when it is needed.
- Festival of Lights is on every night from 5 pm until 11 pm and runs until January 5.
- Edward Park playground replacement awarded to PlayPower has been delayed by weather.
- Fencing at Garnet Elliot park ball diamond #1 will be replaced with a higher fence in December.

Programming Highlights

- RBC Manager wants to do a sponsorship for Friday Night Fun and will supply six volunteers. Wondered about moving it to Family Day and would reach out on his end and get back to Nancy.
- Session 1 programming to be input and released.

Aquatic Highlights

- Session 1 Lesson schedule planned, awaiting all staff availability due to college/university schedules, for daytime hours.
- We have interviewed and made two offers, both interviewees have Water Fitness experience, which will be a big asset to our small team.
- We are in talks with Synchro London to take over/expand our Synchro programming.
- We will be running a day-time Aqua Zumba class and an evening Aqua yoga class to our schedule and will be introducing a combo deep/shallow class in the evenings and possible the morning all for Session 1. Trying to find a way to meet our patrons' needs without over-extending our small-certified Water Fitness staff.
- Two staff training sessions were scheduled Dec. 11 and 18, ambitious schedules, sharing the pool with programming, and showcasing our staff fitness skills and teamwork.
- Daytime schedule sorted for Session 1 and 2.
- Continue to train and foster Fitness staff group.
- Looking at a special "bring a friend" day for water fitness over the holidays.

Fusion Highlights

In the month November, there was a total of 16 new youth memberships.

- A male sleepover took place at Fusion on November 22 with a total of 18 male youth participating. The Youth participated in a number of different activities, such as sports, gaming competitions board games, and 3:00 am Poutine!
- On November 25th the United Way Multi-Year funding application was completed. The application request is for three years at \$74,000 per year. We will not hear if we are successful into early March.
- November 22 The kitchen was rented out by a community member who is making Keto Buns. This is the third time in the last two months that the same community member has rented out the kitchen.
- On Thursday, November 28th, a conference call was completed with Barry Vickory from the GM (Cami Assembly Plant) Finalized a date for 5 Fusion youth members to take a tour of Cami, interview employees, and take video footage of the Equinox on the line. Something that is really cool is that the lead for the GM safety division from the Oshawa plant is coming from Oshawa to meet with the Fusion youth and to answer any questions that they have. This is the first major filming session that the youth are working on for the distracted video PSA for Cami.
- On November 4th, spoke Laurie Hawkins Public School's Parent Council. Great discussion about Fusion programming, safety and security and what is planned at Fusion for 2020.
- November 21, Fusion provided the sound system for the Moonlight madness event
- November 25th made a presentation at the Fanshawe College Woodstock campus for (Child & Youth care program) the presentation focused on the Fusion Centre and the history of the Centre.
- November 16th Fusion staff & youth walk alongside side members from the local Unifor 88 in the Ingersoll (Santa Claus Parade) a total of 15 youth participated in the Fusion float.
- November 19th Approximately 80 girls from all of Ingersoll Girl Guides attended an event at Fusion to count the socks & mitts that they collected the Ingersoll parade for the Interchurch hampers.
- Finalized the launch date with Hydradyne for the Robotics Program that Hydradyne is funding. The program will launch on Monday, January 20th - The program will run Monday evenings for ten weeks. This is a free program for ages 10-18

Prepared by: Kyle Stefanovic, Director of Community Services

Approved by: William Tigert, CAO



Department: Fire Services

Report Number: F-001-20

Council Meeting Date: January 13, 2020

Title: Month End Report

Objective

Month end report for Council's information.

Background

This will be the November 2019 month end report from Fire Services.

Analysis

This report will break down the monthly activities of the fire services.

FIRE CALLS

The following represents the breakdown of fire responses by type:

- 3 Residential
- 2 Industrial
- 0 Institutional
- 1 Carbon Monoxide
- 2 Rescue/MVC
- 3 Medical Assist
- 4 Open Air Burning

There was \$0 loss to properties this month.

Training

Training for the month of November saw your firefighters recertifying first aid/ CPR and defibrillation. Driver training and survival training was conducted with some of the newer firefighters.

Chief Holmes attended the County of Oxford annual Emergency Management Control Group training and exercise.

Chief Holmes attended the Ontario Association of Fire Chiefs annual general meeting.

Traffic Activity

Traffic Infractions for the month are as follows:

59 – Tickets issued totaling \$1530.00

27 – Late Fee totaling \$135.00

68 – Fully paid totaling \$1835.00

Fire Prevention Inspections

The following represents the breakdown of fire prevention inspections by building class for this month.

- 12 Institutional
- 4 Residential
- 4 Commercial

Public Education

Staff attended Woodingford Lodge Long Term Care Facility and Ingersoll Support Services facilities to participate in their annual fire drills.

Staff attended a Rotary Club function to deliver fire prevention education. Firefighters attended the Festival of Lights to help collect food donations.

By-Law Enforcement

By-Law enforcement investigations are conducted upon receipt of request or complaint. The following investigations conducted this month are broken down under by-law number and the number of investigations for that bylaw:

- 1 Traffic Control Bylaw # 06-4327
- 4 Open Air Burning Bylaw # 13-4726
- 5 Regulating Signs Bylaw # 82-3079

- 5 Regulating Dogs Bylaw # 01-3989
- 2 Animal Control Bylaw # 01-3990

There were 17 Bylaw investigations this month that were resolved.

Other Notable Information

During the last two years, a number of structure fires have occurred at properties in Ingersoll that on their own would normally not be considered suspicious. The escalation in severity and frequency prompted further investigation between the Fire Services, the Office of the Fire Marshall, and the OPP.

A thorough investigation was conducted after one such structure fire in the summer of 2018, and the results lead to one individual being charged. The charges were upheld by the Ontario Court of Justice after a trial held in 2019 which put a stop to any potential further damage that might have occurred.

I would like to take this opportunity to highlight the good work accomplished by the firefighters involved in the fire ground operations and subsequent investigation by sharing a few quotes from the Justice.

In describing the actions of the members of the Ingersoll Fire & Emergency Services during fire ground operations, the Justice says "the fire was extinguished in a well-planned and orderly manor".

Nine members of our fire service were subpoenaed as witnesses during the trial, and in describing them, he says "they conducted themselves at all times as highly trained professionals".

Our firefighters dedicate countless hours of training to fire ground tactics that include how to preserve evidence and document their actions in the event that further investigation needs to be done. This is a case where their efforts helped to correct a dangerous situation.

During the month of November, members of the Community Emergency Management Control Group participated in the provincially mandated annual testing of the town's emergency plan. All benchmarks were achieved and all necessary documents have been submitted for approval.

Attachments

None

Prepared by: John Holmes, Fire Chief Approved by: William Tigert, CAO



Department: Engineering and Operations

Report Number: OP-001-20

Council Meeting Date: January 13, 2020

Title: Operations and Engineering Report

Engineering

Victoria St Culvert Construction

The project of construction of a culvert on Victoria Street is nearing completion. The concrete culvert has been completed. Sutherland Creek, that flows through the culvert was earlier diverted through a pipe has now been restored and the piped bypass removed. The slopes and sides of the creek have been restored and temporarily stabilized. Final seeding will occur in 2020.

The surface infrastructure – curb & gutter, boulevards, sidewalks and street pavement have been restored. The base asphalt course has been laid and the final top-coat will be laid later in 2021. The site clean-up is ongoing. Railings and safety fencing is ongoing and will be completed. However, the grassing/seeding of the disturbed areas will be undertaken in 2020.

Asset Management Information System

Asset Management is an ongoing process and Town's database is being regularly updated to the extent that data is made available. The engineering department used the available information in our asset management database to develop its 2020 Capital budget. This exercise was taken in conjunction with consultation with the County on the status of their underground infrastructure and their forecast in replacement of ageing water and wastewater infrastructure. This exercise has provided a good basis for future capital project planning and budgeting. It is anticipated that improved asset management information system would further refine/streamline the Town's Capital budgeting process for infrastructure.

Even though Asset Management information system is maintained and updated in the engineering department, it is essentially an interdepartmental initiative with information received being used by many departments, more particularly the Treasury department in their mandatory PSAB financial Tangible Capital Asset reporting.

Workshops and Training

I attended a two-day workshop on Municipal Class Environmental Assessment workshop in October this year. It was a 2-day workshop and was very informative. There was a lot of discussion on the regulatory aspects of the Environmental Assessment specifically as it applies to infrastructure that municipalities deal with on a regular day-to-day basis.

Public Works

- Leaf collection was completed despite an early snowfall that halted collection operations temporarily for a week. Staff worked hard to get the leaves collected before winter arrived permanently.
- Three plow trucks and the sidewalk tractor were ready for the early snowfall of November 8, 2019.
- There were five snow events in November that required both sidewalk and roads to be cleared.
- The final two plow trucks were switched over from leaf collection to winter control configuration after the leaf collection was completed.
- A brief break in the weather allowed staff to complete permanent repairs from a couple water main breaks in November. This will eliminate the necessity to continually add cold mix asphalt all winter long, which will create safer driving conditions for residents.

Attachments

None

Prepared by: Public Works and Engineering Staff

Prepared by: Ramesh Ummat

Approved by: William Tigert, Chief Administrative Officer



Department: Treasury Department

Report Number: T-001-20

Council Meeting Date: January 13, 2020

Title: Treasury Department Monthly Report

Department Activities and Information for the month of November 2019:

Treasury

- 1. Continue 2020 budget preparation. The 2020 capital budget is set to be approved on December 18, 2019. The operating budget is set to be approved in February 2020.
- 2. The external auditors completed interim testing for the 2019 year end close.
- 3. Provided additional information requested by Watson & Associates for the Oxford County Service Delivery review and participated in one meeting.

Information Technology

1. Implemented system for live streaming regular Council Meetings.

Monthly Statistics

Finance and Property Tax Statistics:

| Number | Item |
|-----------|--|
| 587 | 2019 Property Tax Title Changes YTD |
| 1 | Properties registered for tax sale (2 plus years in arrears) |
| 7 | Payment Agreements |
| \$472,520 | Taxes on Supplemental / Omitted Assessments YTD |

Department Report T-001-20 Regular Meeting of Council January 13, 2020

| Number | Item |
|------------|--|
| \$ 944,270 | Property Taxes Outstanding as at November 30, 2019 |
| \$45,122 | Revenue – Treasurer Certificates, Title Changes, Other |
| \$322,976 | Interest Earned |
| \$129,741 | Interest on Overdue Taxes |

<u>Information Technology Monthly Statistics</u>:

Helpdesk Statistics

Standard Operation Procedure /

Request Tickets – 77
Maintenance Tickets –4

Incident Tickets – 3

Public Wi-Fi

Arena – 1442 Connections

VPCC – 685 Connections

Fusion – 534 Connections

Customer Calls

Total # of Incoming Calls - 922

Total # of Outgoing Calls – 587

Website Stats

Visitors - 5950

Page Views –18759

Most Viewed Pages

Community Services - 2203 views

Employment -992 views

Calendar Events - 1107 views

Attachments

None

Prepared by: Iryna Koval, Director of Finance, Treasurer Approved by: William Tigert, Chief Administrative Officer