

## **Oxford County**





## **Police Services Board Report**



## Police Services Board Report for Ingersoll 2020/Jan

Public Complaints							
Policy	0						
Service	0						
Conduct	0						

**Date information collected from Professional Standards Bureau Commander Reports:** 2020-02-11 **Data Source** 

Ontario Provincial Police, Professional Standards Bureau Commander Reports

- Includes all public policy, service and conduct complaints submitted to the Office of the Independent Police Review Director (OIPRD)

## **Secondary Employment**

Daily Activity Reporting Patrol Hours							
Total Hours	2020/Jan						
Number of Cruiser Patrol Hours	303.75						
Number of Motorcycle Patrol Hours	0.00						
Number of Marine Patrol Hours	0.00						
Number of ATV Patrol Hours	0.00						
Number of Snowmobile Patrol Hours	0.00						
Number of Bicycle Patrol Hours	0.00						
Number of Foot Patrol Hours	37.25						
Number of School Patrol Hours	57.25						

**Data source (Daily Activity Reporting System) date:** 2020/02/08

Staffing Updates	
Transfers:	One member transferred in
Other:	One member retired

<b>Detachment Initia</b>	Detachment Initiatives									
Number of Targeted Media Releases:	Jan 7 - Protect Your Identity / Jan 8 - Highway Closures Following Collisions / Jan 8 - Highway Closures Following Collisions / Jan 15 - Impaired Driver Fled Scene of Collision / Jan 17 - Break and Enter to Storage Unit / Jan 17 - Winter Driving Advisory / Jan 20 - Operation Sharing Food Cards Duplicated									
Safeguard Ontario:	68 hours (by Auxiliary Unit)									
Other:	Auxiliary Hours: Total: 114.00 (Admin: 5.00, Comm. Policing: 77.50, Patrol: 31.50) // Community Services: Jan 10 - OPP Kids / Jan 16 - Social Media Presentation / Jan 29 - Presentation to Critical Incident Support Team									

**Detachment:** 6S - OXFORD **Location code(s):** 6S00 - OXFORD

**Area code(s):** 6205 - Ingersoll (old association)

## Police Services Board Report for '6205 - Ingersoll' Motor Vehicle Collisions

## **Records Management System**

January 2020

Motor Vehicle Collisior	s by Typ	е					
							12
Incidents		January		8 10 8 10 10 10 10 10 10 10 10 10 10 10 10 10			
	2019	2020	% Change	2019	2020	% Change	<b>9</b> 6
Fatal	0	0	N/C	0	0	N/C	Incidents 10 10 10 10 10 10 10 10 10 10 10 10 10
Personal Injury	0	1	N/C	0	1	N/C	
Property Damage	12	2	-83.3%	12	2	-83.3%	Fatal Personal Property
Total	12	3	-75.0%	12	3	-75.0%	Injury Damage
		-	-				<b>■</b> 2019 <b>■</b> 2020

Data contained within this report is dynamic in nature and numbers will change over time as the Ontario Provincial Police continue to investigate and solve crime.

#### **Data Utilized**

Niche RMS All Offence Level Business Intelligence Cube

 Detachment:
 6S - OXFORD

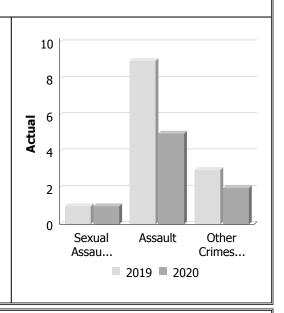
 Area:
 6205 - Ingersoll

 Data source date:
 2020/02/11

#### **Police Services Board Report for Ingersoll Records Management System January - 2020**

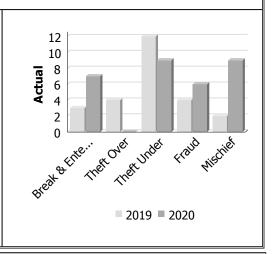
Violent Crime				
Actual				
	2019	2020	% Change	201

Actual		Janua	ary	Year to Date - January			
	2019	2020	% Change	2019	2020	% Change	
Murder	0	0	-	0	0		
Other Offences Causing Death	0	0	-	0	0		
Attempted Murder	0	0	-	0	0	-	
Sexual Assault	1	1	0.0%	1	1	0.0%	
Assault	9	5	-44.4%	9	5	-44.4%	
Abduction	0	0		0	0		
Robbery	0	0		0	0		
Other Crimes Against a Person	3	2	-33.3%	3	2	-33.3%	
Total	13	8	-38.5%	13	8	-38.5%	



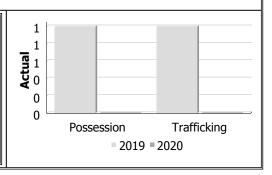
## **Property Crime**

Actual		Janua	ary	Year to Date - January				
	2019	2020	% Change	2019	2020	% Change		
Arson	0	0		0	0			
Break & Enter	3	7	133.3%	3	7	133.3%		
Theft Over	4	0	-100.0%	4	0	-100.0%		
Theft Under	12	9	-25.0%	12	9	-25.0%		
Have Stolen Goods	0	0		0	0			
Fraud	4	6	50.0%	4	6	50.0%		
Mischief	2	9	350.0%	2	9	350.0%		
Total	25	31	24.0%	25	31	24.0%		



## **Drug Crime**

Actual		Janu	ary	Year to Date - January			
	2019	2020	% Change	2019	2020	% Change	
Possession	1	0	-100.0%	1	0	-100.0%	
Trafficking	1	0	-100.0%	1	0	-100.0%	
Importation and Production	0	0		0	0		
Total	2	0	-100.0%	2	0	-100.0%	



**Detachment:** 6S - OXFORD Location code(s): 6S00 - OXFORD Area code(s): 6205 - Ingersoll

Data source date: 2020/02/08

#### Police Services Board Report for Ingersoll Records Management System January - 2020

Clearance Rate											
Clearance Rate	January			Year to Date - January			100%				
	2019	2020	Difference	2019	2020	Difference	80%				
Violent Crime	76.9%	62.5%	-14.4%	76.9%	62.5%	-14.4%	60% 40%				
Property Crime	4.0%	16.1%	12.1%	4.0%	16.1%	12.1%	20%				
Drug Crime	100.0%			100.0%	1		0%	Violent Crim	Property Cri	Drug Crime	Total (Viole
Total (Violent, Property & Drug)	34.2%	27.5%	-6.6%	34.2%	27.5%	-6.6%		Cilli	= 2019 <b>•</b>		(viole

Data contained within this report is dynamic in nature and numbers will change over time as the Ontario Provincial Police continue to investigate and solve crime.

#### **Data Utilized**

- Major Crimes
- Niche RMS All Offence Level Business Intelligence Cube

**Detachment:** 6S - OXFORD **Location code(s):** 6S00 - OXFORD **Area code(s):** 6205 - Ingersoll

**Data source date:** 2020/02/08

## Ingersoll Police Services Board Report January 2020

<b>Provincial Offence Notices</b>		
Charge	Monthly PON	PON Year to Date
Speeding	4	4
Roads with more than one speeding violation		
Ingersoll Street North (3)		
Notes:		
Percentage of people charged from outside area:	75%	
Non Speeding Violations		
Moving Violations (Fail to Stop, Disobey Sign, Fail to Yield, Improper Turn, etc)	1	1
Non-moving Violations (Licence plate, Insurance, Valtag, etc)	17	17
Distracted Driving (Drive Handheld Device, Careless Driving, etc)	1	1
Other Provincial Offence Statutes (Trespass, Liquor, Cannabis, etc)	2	2
CMV (Half load, etc)	0	0
Seatbelt	1	1
Notes:		
Bylaw		
Parking	83	83
Other (Noise, other)	0	0
Totals	109	109

## OPP.

### Calls For Service (CFS) Billing Summary Report

#### Ingersoll January - 2020

Billing Categories			2020		2019					
(Billing categories below do not match traditional crime groupings)	January	Year to Date	Time Standard	Year To Date Weighted Hours	January	Year to Date	Time Standard	Year To Date Weighted Hours		
Violent Criminal Code	8	8	15.9	127.2	13	13	15.9	206.7		
Property Crime Violations	30	30	6.8	204.0	28	28	6.8	190.4		
Other Criminal Code Violations (Excluding traffic)	4	4	7.9	31.6	6	6	7.9	47.4		
Drug Possession	2	2	6.4	12.8	2	2	6.4	12.8		
Drugs	0	0		0.0	1	1	37.0	37.0		
Statutes & Acts	19	19	3.3	62.7	31	31	3.3	102.3		
Operational	142	142	3.6	511.2	133	133	3.6	478.8		
Operational2	25	25	1.3	32.5	41	41	1.3	53.3		
Traffic	8	8	3.4	27.2	15	15	3.4	51.0		
Total	238	238		1,009.2	270	270		1,179.7		

#### **Note to Detachment Commanders:**

- The content of each report is to be shared by the Detachment Commander <u>only</u> with the municipality for which it was generated. The municipality may treat this as a public document and distribute it as they wish.
- All data is sourced from the Niche RMS application. Included are 'reported' occurrences (actuals and unfounded occurrences) for 'billable' occurrences ONLY. Data is refreshed on a weekly basis.
- The Traffic category includes motor vehicle collision (MVC) occurrences entered into Niche (UCR code 8521). MVCs are NOT sourced from the eCRS application for this report.
- Only the primary violation is counted within an occurrence.
- Time standards displayed are for the 2017 billing period.

#### **Note to Municipalities:**

- Data contained within this report is dynamic in nature and numbers will change over time as the Ontario Provincial Police continues to investigate and solve crime.
- This report is NOT to be used for crime trend analysis as not all occurrences are included.
- Data groupings within this report do not match traditional crime groupings seen in other public reports such as the OPP Police Services Board reports or Statistics Canada reporting.



# **High School Resource Officer Report Ingersoll District Collegiate Institute**

## 2019 – 2020 School Year January 2020

**Submitted by Provincial Constable Kevin Bylsma** 

## **Criminal Code Calls for Service**

Incident Type	This Month	YTD Total
Assault		1
Mischief		
Threats / Intimidation	1	3
Theft		6
Drugs		
Trouble with Youth	3	10
Other	3	25
Total	7	45
Police Action Taken	This Month	YTD Total
Warnings	5	19
Charges		2
Diversions		
Assist Other Officer	1	5

## **Provincial Offence Calls for Service**

Incident Type	<b>This Month</b>	YTD Total
Highway Traffic Act/By-Laws	2	19
Trespass to Property Act	1	4
Liquor Licence Act		
Mental Health Act	4	5
Smoke-Free Ontario Act	3	9
Ontario Cannabis Act		1
Total	10	38
Police Action Taken	This Month	YTD Total
Warnings	3	14
Charges	1	15
Diversions	1	4
Assist Other Officer	1	2

## **Other Calls for Service**

Incident Type	<b>This Month</b>	YTD Total
See "Events" tab below	0	6

## **Calls for Service by Location**

Location	This Month	YTD Total
IDCI	9	44
Fusion Youth Centre	0	2
Ingersoll Community	8	43

## Meetings

• Daily conversations with IDCI Principal and Vice-Principal.

## **Presentations**

• No presentations this month.

## **Events**

No events.

## **Officer Comments**

•



Coordinator: O.P.P. Constable Patti Cote W.P.S. S/Pc Shaylyn Jackson

E-mail: oxfordcs@execulink.com

Web site: http://www.oxfordcrimestoppers.com

To: Board of Directors, Crime Stoppers of Oxford Inc.

Cc: Inspector Tony Hymers, Oxford OPP Inspector Paul Hess, Woodstock PS Staff Sgt Jen Ormsby, Oxford OPP Det/Sgt. Nathan Hergott, Woodstock PS

## Monthly Statistics for January, 2020

- 33 Total Calls received this month.
- 14 Woodstock PS tips
- 18 OPP tips
- 1 Assigned/out to other Crime Stoppers programs or Agency
- 0 Not Assigned

#### STATS FOR OPP: TIPS RECEIVED PER ZONE

6 for Tillsonburg

7 for Ingersoll

0 for Zorra

3 for Norwich

0 for South West Oxford

1 for East Zorra-Tavistock

1 for Blandford-Blenheim

## **Meetings/Events Attended This Month**

- Crime Stoppers media info for Crime Stopper Month Shaylyn
- Crime Stoppers Boston Pizza fundraiser



## **Crime of the Week Reports**

	Location	Crime	This month	YTD
OPP	Oxford	Break, Enters, Thefts and Mischiefs etc.	0	0
WPS	Woodstock	Break, Enters, Mischiefs	0	0

## **Awareness**

## **Media Relations:**

• Crime of the Week submissions sent to the local media outlets including print and television as well as social media which include our website

### **Fundraising:**

Boston Pizza Event

## **Promotions:**

## **Upcoming Events**

Next meeting is February 11th, 2020



Co-coordinator: OPP Cst. Patti Cote, WPS S/Pc Shaylyn Jackson

Chairperson: Mr. Glen Blair

## **Statistics**

	This Month	YTD	SI (1991)
Tips Received	33	33	10,450
Arrests	4	4	2017
WPS Arrests	4	4	n/a
OPP Arrests	0	0	n/a
Other Arrests (Immigration)	0	0	0
Web Tips	22	22	1203 (2006)
In-House	5	5	1501 (2004)
Call Centre	9	9	2128 (2004)
E-Transfer	0	0	1349 (2004)
The state of the s	Cases Cleared		1.416
Total Cleared	3	3	1,416
Total Charges Laid	8	8	2,736
WPS Charges	7	7	n/a
OPP Charges	1	1	n/a
Rewards Approved from previous month	1	1	1480
Property Recovered	5000	5000	\$2,299,305
Narcotics recovered	0	0	\$7,399,799
		Total	\$9,699,104

Respectfully Submitted by
Patti Cote, Shaylyn Jackson
Police Co-coordinator
Crime Stoppers of Oxford
Oxford County O.P.P./Woodstock Police Service