

# **Oxford County**





## **Police Services Board Report**



## Police Services Board Report for Ingersoll 2020/Apr

Public Complaints						
Policy	0					
Service	0					
Conduct	0					

**Date information collected from Professional Standards Bureau Commander Reports:** 2020-05-08 **Data Source** 

Ontario Provincial Police, Professional Standards Bureau Commander Reports

- Includes all public policy, service and conduct complaints submitted to the Office of the Independent Police Review Director (OIPRD)

#### **Secondary Employment**

Daily Activity Reporting Patrol Hours							
Total Hours	2020/Apr						
Number of Cruiser Patrol Hours	453.25						
Number of Motorcycle Patrol Hours	0.00						
Number of Marine Patrol Hours	0.00						
Number of ATV Patrol Hours	0.00						
Number of Snowmobile Patrol Hours	0.00						
Number of Bicycle Patrol Hours	0.00						
Number of Foot Patrol Hours	27.00						
Number of School Patrol Hours	0.00						

**Data source (Daily Activity Reporting System) date:** 2020/05/02

Staffing Updates	
Staffing:	One uniform member resigned / One contract administrative member resigned

Detachment Initiatives								
Number of Targeted Media Releases:	Apr 3 - OPP Enforcement during COVID-19 Pandemic / April 14 - Vehicle Stolen / Apr 15 - Criminals Prey on Your Fear During Uncertain Times / Apr 23 - Theft of Airbag Modules							

**Detachment:** 6S - OXFORD **Location code(s):** 6S00 - OXFORD

**Area code(s):** 6205 - Ingersoll (old association)

#### Police Services Board Report for '6205 - Ingersoll' Motor Vehicle Collisions

#### **Records Management System**

April 2020

Motor Vehicle Collision	ns by Typ	е					
							8
Incidents		Ар	ril	Y	ear to Da	te April	រី 6
	2019	2020	% Change	2019	2020	% Change	u z cidenta de la cidenta de l
Fatal	0	0	N/C	0	0	N/C	<u> </u>
Personal Injury	1	1	0.0%	5	2	-60.0%	
Property Damage	7	3	-57.1%	40	20	-50.0%	0 Fatal Personal Property
Total	8	4	-50.0%	45	22	-51.1%	
		-			-		■ 2019 ■ 2020

Data contained within this report is dynamic in nature and numbers will change over time as the Ontario Provincial Police continue to investigate and solve crime.

#### **Data Utilized**

Niche RMS All Offence Level Business Intelligence Cube

 Detachment:
 6S - OXFORD

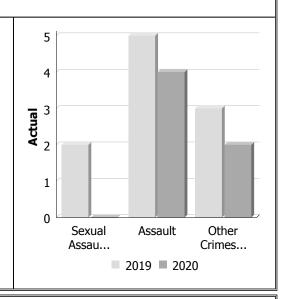
 Area:
 6205 - Ingersoll

 Data source date:
 2020/05/07

#### Police Services Board Report for Ingersoll Records Management System April - 2020

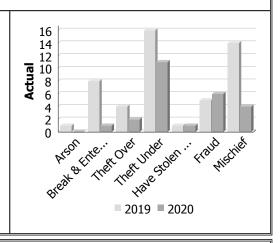
#### **Violent Crime**

violent Crime							
Actual		Apr	il	Year to Date - April			
	2019	2020	% Change	2019	2020	% Change	
Murder	0	0		0	0		
Other Offences Causing Death	0	0		0	0	-	
Attempted Murder	0	0		0	0		
Sexual Assault	2	0	-100.0%	7	6	-14.3%	
Assault	5	4	-20.0%	26	24	-7.7%	
Abduction	0	0		0	0		
Robbery	0	0		0	0		
Other Crimes Against a Person	3	2	-33.3%	9	11	22.2%	
Total	10	6	-40.0%	42	41	-2.4%	



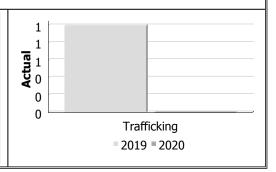
### **Property Crime**

Actual		Apr	il	Year to Date - April			
	2019	2020	%	2019	2020	%	
			Change			Change	
Arson	1	0	-100.0%	1	0	-100.0%	
Break & Enter	8	1	-87.5%	19	17	-10.5%	
Theft Over	4	2	-50.0%	11	9	-18.2%	
Theft Under	16	11	-31.2%	74	60	-18.9%	
Have Stolen Goods	1	1	0.0%	2	2	0.0%	
Fraud	5	6	20.0%	16	24	50.0%	
Mischief	14	4	-71.4%	30	26	-13.3%	
Total	49	25	-49.0%	153	138	-9.8%	



### **Drug Crime**

Actual		Ар	ril	Year to Date - April			
	2019	2020	% Change	2019	2020	% Change	
Possession	0	0	1	2	1	-50.0%	
Trafficking	1	0	-100.0%	2	2	0.0%	
Importation and Production	0	0	-	0	0		
Total	1	0	-100.0%	4	3	-25.0%	



**Detachment:** 6S - OXFORD **Location code(s):** 6S00 - OXFORD **Area code(s):** 6205 - Ingersoll

Data source date:

2020/05/02

#### Police Services Board Report for Ingersoll Records Management System April - 2020

Clearance Rate						
Clearance Rate		April		Yea	r to Date	- April
	2019	2020	Difference	2019	2020	Difference
Violent Crime	70.0%	66.7%	-3.3%	69.0%	56.1%	-13.0%
Property Crime	16.3%	20.0%	3.7%	11.8%	15.2%	3.5%
Drug Crime	0.0%			75.0%	66.7%	-8.3%
Total (Violent, Property & Drug)	25.0%	29.0%	4.0%	25.5%	26.5%	1.0%

Data contained within this report is dynamic in nature and numbers will change over time as the Ontario Provincial Police continue to investigate and solve crime.

#### **Data Utilized**

- Major Crimes
- Niche RMS All Offence Level Business Intelligence Cube

**Detachment:** 6S - OXFORD **Location code(s):** 6S00 - OXFORD **Area code(s):** 6205 - Ingersoll

# Ingersoll Police Services Board Report April 2020

<b>Provincial Offence Notices</b>		
Charge	Monthly PON	PON Year to Date
Speeding	0	5
Roads with more than one speeding violation		
Notes:		
Percentage of people charged from outside area:		
Non Speeding Violations		
<b>Moving Violations</b> (Fail to Stop, Disobey Sign, Fail to Yield, Improper Turn, etc)	0	4
Non-moving Violations (Licence plate, Insurance, Valtag, etc)	0	45
Distracted Driving (Drive Handheld Device, Careless Driving, etc)	0	4
Other Provincial Offence Statutes (Trespass, Liquor, Cannabis, etc)	3	6
CMV (Half load, etc)	0	0
Seatbelt	0	1
Notes:		
Bylaw		
Parking	0	95
Other (Noise, other)	0	0
Totals	3	160

# OPP.

#### Calls For Service (CFS) Billing Summary Report

#### Ingersoll April - 2020

Billing Categories			2020		2019				
(Billing categories below do not match traditional crime groupings)	April	Year to Date	Time Standard	Year To Date Weighted Hours	April	Year to Date	Time Standard	Year To Date Weighted Hours	
Violent Criminal Code	7	42	15.9	667.8	11	46	15.9	731.4	
Property Crime Violations	24	138	6.8	938.4	50	168	6.8	1,142.4	
Other Criminal Code Violations (Excluding traffic)	5	20	7.9	158.0	6	25	7.9	197.5	
Drug Possession	0	5	6.4	32.0	3	12	6.4	76.8	
Drugs	0	2	37.0	74.0	1	2	37.0	74.0	
Statutes & Acts	11	64	3.3	211.2	11	85	3.3	280.5	
Operational	88	468	3.6	1,684.8	181	581	3.6	2,091.6	
Operational2	16	97	1.3	126.1	69	222	1.3	288.6	
Traffic	7	37	3.4	125.8	8	50	3.4	170.0	
Total	158	873		4,018.1	340	1,191		5,052.8	

#### **Note to Detachment Commanders:**

- The content of each report is to be shared by the Detachment Commander <u>only</u> with the municipality for which it was generated. The municipality may treat this as a public document and distribute it as they wish.
- All data is sourced from the Niche RMS application. Included are 'reported' occurrences (actuals and unfounded occurrences) for 'billable' occurrences ONLY. Data is refreshed on a weekly basis.
- The Traffic category includes motor vehicle collision (MVC) occurrences entered into Niche (UCR code 8521). MVCs are NOT sourced from the eCRS application for this report.
- Only the primary violation is counted within an occurrence.
- Time standards displayed are for the 2017 billing period.

#### **Note to Municipalities:**

- Data contained within this report is dynamic in nature and numbers will change over time as the Ontario Provincial Police continues to investigate and solve crime.
- This report is NOT to be used for crime trend analysis as not all occurrences are included.
- Data groupings within this report do not match traditional crime groupings seen in other public reports such as the OPP Police Services Board reports or Statistics Canada reporting.



# **High School Resource Officer Report Ingersoll District Collegiate Institute**

## 2019 – 2020 School Year April 2020

**Submitted by Provincial Constable Kevin Bylsma** 

## **Criminal Code Calls for Service**

Incident Type	<b>This Month</b>	YTD Total
Assault	2	7
Mischief	1	2
Threats / Intimidation		4
Theft		7
Drugs		
Trouble with Youth		14
Other	6	33
Total	9	58
Police Action Taken	This Month	YTD Total
Warnings		23
Charges		2
Diversions		
Assist Other Officer	6	14

## **Provincial Offence Calls for Service**

Incident Type	<b>This Month</b>	YTD Total
Highway Traffic Act/By-Laws	3	24
Trespass to Property Act	2	6
Liquor Licence Act		
Mental Health Act	1	7
Smoke-Free Ontario Act		15
Ontario Cannabis Act		1
Total	6	53
Police Action Taken	This Month	YTD Total
Warnings		23
Charges	1	18
Diversions		4
Assist Other Officer	1	4

## **Other Calls for Service**

Incident Type	<b>This Month</b>	YTD Total
See "Events" tab below	0	6

## **Calls for Service by Location**

Location	<b>This Month</b>	YTD Total
IDCI	1	58
Fusion Youth Centre	0	2
Ingersoll Community	14	66

## Meetings

• No meetings this month.

## **Presentations**

• No presentations this month.

## **Events**

No events this month.

### **Officer Comments**

- IDCI/Fusion closed due to COVID-19 Pandemic
- Officer reassigned to work patrol zone in Ingersoll to assist with calls.



Coordinator: O.P.P. Constable Patti Cote W.P.S. S/Pc Shaylyn Jackson

E-mail: oxfordcs@execulink.com

Web site: http://www.oxfordcrimestoppers.com

To: Board of Directors, Crime Stoppers of Oxford Inc.

Cc: Inspector Tony Hymers, Oxford OPP Staff Sgt Jen Ormsby, Oxford OPP Det/Sgt. Nathan Hergott, Woodstock PS

#### Monthly Statistics for April, 2020

- 26 Total Calls received this month.
- 12 Woodstock PS tips
- 12 OPP tips
- 1 Assigned/out to other Crime Stoppers programs or Agency
- 1 Not Assigned

#### STATS FOR OPP: TIPS RECEIVED PER ZONE

- 3 for Tillsonburg
- 6 for Ingersoll
- 1 for Zorra
- 1 for Norwich
- 0 for South West Oxford
- 1 for East Zorra-Tavistock
- 0 for Blandford-Blenheim

## **Meetings/Events Attended This Month**

Covid 19 cancelling all meetings and events



## **Crime of the Week Reports**

	Location	Crime	This month	YTD
OPP	Oxford	Break, Enters, Thefts and Mischiefs etc.	0	0
WPS	Woodstock	Break, Enters, Mischiefs	0	4

### **Awareness**

#### **Media Relations:**

• Crime of the Week submissions sent to the local media outlets including print and television as well as social media which include our website

## **Fundraising:**

### **Promotions:**

## **Upcoming Events**

Next meeting TBA – including AGM



Co-coordinator: OPP Cst. Patti Cote, WPS S/Pc Shaylyn Jackson

Chairperson: Mr. Glen Blair

## **Statistics**

	This Month	YTD	SI (1991)
Tips Received	26	145	10,562
Arrests	0	5	2018
WPS Arrests	0	2	n/a
OPP Arrests	0	3	n/a
Other Arrests (Immigration)	0	0	0
Web Tips	15	85	1266 (2006)
In-House	1	14	1510 (2004)
Call Centre	9	43	2162 (2004)
E-Transfer	0	2	1351 (2004)
Cases Cleared			
Total Cleared	0	5	1,418
Total Charges Laid	0	12	2,740
WPS Charges	0	7	n/a
OPP Charges	0	5	n/a
Rewards Approved from	0	5	1484
previous month			
Property Recovered	0	5000	\$2,299,305
Narcotics recovered	0	0	\$7,399,799
		Total	\$9,699,104

Respectfully Submitted by
Patti Cote, Shaylyn Jackson
Police Co-coordinator
Crime Stoppers of Oxford
Oxford County O.P.P./Woodstock Police Service